



Corporate Information

ABN 95 003 029 543

Directors

Henry David Kennedy Roy Barry Rushworth Ernest Anthony Myers Anthony Robert Frederick Maslin

Company Secretary

Vesna Petrovic

Registered Office

Level One, 10 Ord Street West Perth WA 6005 Telephone: +61 8 6363 7090 Fax: +61 8 6363 7099

Share Register

Advanced Share Registry Services PO Box 1156 Nedlands WA 6909 Telephone: +61 8 9389 8033

Auditors

Rothsay Chartered Accountants Level 1, Lincoln House 4 Ventnor Avenue West Perth WA 6005

Internet Address & Contact

<u>www.pancon.com.au</u> info@pancon.com.au

ASX Code

PCL

Contents

Chairman's Review	1
Review of Operations	3
Directors' Report	14
Corporate Governance Statement	25
Statement of Comprehensive Income	39
Statement of Financial Position	40
Statement of Changes in Equity	41
Statement of Cash Flows	42
Notes to the Financial Statements	43
Directors' Declaration	60
Independent Audit Report	61
ASX Additional Information	63

(Non-Executive Chairman)(Executive Director & Chief Executive Officer)(Executive Finance Director)(Non-Executive Director)



PANCONTINENTAL LOGO

The Pancontinental logo is in keeping with the Pancontinental name and technical ethic. The logo represents a mapped view of the globe seen from above the polar region. The green sectors represent the continents and the blue sectors represent the oceans.



Chairman's Review





Despite a challenging financial year for junior oil and gas companies, Pancontinental maintains a strong free carried asset portfolio and looks forward to near term exploration success.

Dear Shareholder,

On behalf of the Board of Directors, I take pleasure in presenting the 2015 Annual Report for Pancontinental Oil and Gas NL.

The past financial year has been characterised by a declining oil price, economic uncertainty, loss of broader confidence and an overall decrease in the level of activity in the oil and gas industry worldwide. To align with evolving market conditions, the Board has evaluated the assets and expenditures of the Company so as to focus on core activities and dramatically reduce overheads. The Australian and Kenyan L10 blocks were released during this process.

Pancontinental continues to hold a portfolio of prospective assets in both East and West Africa. Importantly, interests in both areas are free carried, with no expenditure caps for the next phase of exploration. In Namibia, the Company is reaping the rewards of the 2013 farmout to Tullow Kudu Limited, a subsidiary of international explorer Tullow Oil. To date, a successful seismic programme, including processing, interpretation and mapping, and worth in excess of US \$30 million, has been completed, demonstrating considerable potential. In Kenya, neighbouring permit holder Milio International recognised the prospectivity of Block L6 and farmed in for 2D seismic, and an onshore well, planning for which is ongoing.

Since last raising capital from equity markets in 2012, the Company has funded exploration and corporate expenditure without having to seek additional external funding. Prudent management of funds and resources has helped to maintain cash reserves. Going forward Pancontinental is considering a number of alternatives to maintain sufficient cash reserves whilst preserving a meaningful equity in the Company's projects.

Your Company is respected amongst its peers as an insightful explorer that has the proven capability to identify and secure high quality projects and to leverage these within the industry by successful farmouts. Pancontinental will continue to seek out high quality new projects in the anticipation of an inevitable industry revival. Timing is important here and we closely watch worldwide oil and macro-economic trends.

The coming financial year promises to be exciting even if current market conditions persist. The Company is eagerly awaiting proposals from Tullow for ongoing exploration in EL 0037, which may see an exploration drilling programme committed in March 2016 with the potential for drilling that year or in 2017. The Company also looks forward to progress in its Kenyan Block L6, where Milio International has proposed seismic acquisition.

Pancontinental's small team has continued to work its way through this challenging period and I thank all members for their efforts. As always, I also thank you, the Company's Shareholders for your continuing support.

HD Kennedy Chairman Pancontinental Oil & Gas NL

Permit Schedule



Pancontinental has a history of forming geological theories and acquiring acreage in frontier basins to test those theories. Once initial exploration programmes are underway, the Company has successfully sought well respected international companies to join in its exploration efforts; bringing their expertise and resources to the permits to maximise the possibility of exploration success

Namibia <u>EL 0037</u>

LOCATION:

Walvis Basin, Offshore Namibia

PROJECT SIZE:

17,295 square kilometres

JOINT VENTURE PARTNERS:

Tullow Kudu Limited (Operator) 65.00%

Pancontinental Oil & Gas Group 30.00%

Paragon Oil & Gas (Pty) Ltd 5.00%

GEOLOGY:

The central part of an oil – mature "Fairway" has been interpreted to extend through EL 0037. Pancontinental believes that EL 0037 covers one of the few areas where an oil generating "sweet spot" of oil prone source rocks are sufficiently buried to generate oil.

A number of slope and basin floor turbidite fans, forming very large Prospects and Leads, have been identified and mapped within the Fairway. The Prospects and Leads are closely associated with the interpreted oilgenerating source rocks.

Kenya <u>L6</u>

LOCATION: Lamu Basin, Onshore /Offshore Kenya

PROJECT SIZE:

5,010 square kilometres

JOINT VENTURE PARTNERS: Offshore

FAR Limited (Operator) 60.00%

Pancontinental Oil & Gas Group 40.00%

Onshore

Milio International Group (Operator)* 60.00%

Pancontinental Oil & Gas Group 16.00%

FAR Limited 24.00%

*after earn in

GEOLOGY:

A deep central graben in this area is considered to be an oil and gas "source kitchen" and potential hydrocarbon trapping prospects have been identified adjacent to the area.

The Kifaru Prospect and Kifaru West Prospect are interpreted to be large stacked Miocene reefs, with interpreted good lateral and top seals and close proximity to mature Eocene source rocks.

The Tembo Prospect is a large tilted fault block trap, with interpreted sandstone reservoirs at a number of levels.

Review of Operations





Namibia

Pancontinental's West African acreage is proving to be highly prospective based on the results of the current work programme by operator Tullow Oil. With the possibility of near term drilling, the Company is excited to properly test the potential of the region.

Pancontinental has been a long term participant in exploration for oil and gas in Namibia. Initial award of licences dates back to 2007 after the Company assessed the geological basics of the region. Since that time, Pancontinental has established strong working relationships with the Government as well as joint venture partners and peer organisations in-country. Political and economic stability as well as transparent business practices have enabled Pancontinental to successfully conduct business in Namibia for many years.

Offshore Namibia is home to four basins; Namibe to the north, and the Walvis, Luderitz and Orange Basins further to the south. The basins are little-tested frontier basins.

In the 1970's exploration was mostly driven by large multinational companies with Chevron experiencing success with the first hydrocarbon discovery – the Kudu Gas Field in 1974.

Close to 40 years later in 2013, HRT Participações em Petróleo S.A. (now PetroRio) drilled the Wingat-1 well in the licence immediately to the south of Pancontinental's EL 0037, with positive results. The well produced the first evidence of oil offshore Namibia. Although commercial volumes were not encountered the oil that was recovered was of a good quality, being light with minimal contamination. Two well developed source rocks rich in organic carbon were identified within the oil-generating window. The discovery opened up a new exploration play in the region.

Major international companies are now making their way back to Namibia as the basins have been de-risked to the extent that there is evidence of oil and a working hydrocarbon system. In addition, enthusiasm for oil exploration offshore Namibia has been enhanced due to the theory that the West African country once joined with Brazil. Namibia's basins are likely to be similar to the Santos and Campos Basins offshore Brazil; these basins have proven to be enormously rich in hydrocarbon resources.



Namibia's Offshore Sedimentary Basins



Namibia Offshore EL 0037

Location:	Walvis Basin	
Project Size:	17,295 square kilometres	
JV Partners:	Tullow Kudu Limited (Operator) Pancontinental Paragon Oil & Gas (Pty) Ltd	65.00% 30.00% 5.00%

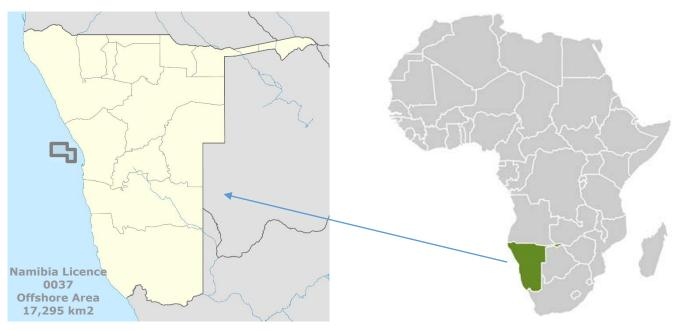
Pancontinental holds three blocks offshore Namibia; 2012B, 2112A and 2113B. All three blocks are governed by Petroleum Exploration Licence 0037 ("EL 0037"). Commencing in 2011, the original participants in the EL 0037 joint venture were Pancontinental with 85% and local partner Paragon Oil and Gas (Pty) Ltd with 15%. Pancontinental then conducted further in-house evaluation of the blocks, with positive results, and acquired an additional 10% from its local partner.

In 2013, armed with a strong 95% interest and an initial exploration programme underway, the Company was in a good position to negotiate a farmout of its Namibian acreage. Tullow Kudu Limited, a subsidiary of successful international Tullow Oil was conducting its own analysis and assessment of offshore Namibia and following agreement to an attractive farmin deal in exchange for a 65% interest, continued exploration work with Pancontinental and Paragon in EL 0037 as project Operator.

Under farmin and at a cost in excess of US \$34 million, Tullow has free carried Pancontinental and Paragon for:

- 3,000 km2 of 3D seismic which covered some 17% of the entire licence;
- 1,000km of 2D seismic;
- Processing of the seismic acquisition data; and
- Interpretation and mapping.

March 2016 will signal a significant point in the joint venture when Tullow must make a decision whether to drill within the licence. If drilling goes ahead, it is expected to occur in 2016 or early 2017 depending on rig availability and other external factors. If drilling proceeds, no costs for the exploration programme will revert to Pancontinental even in the case of cost overruns or other unforeseen expenditures.



Pancontinental's Offshore Namibian Exploration Licence 0037



Pancontinental's long held theories on Namibian geology include the interpretation of an Oil Mature Fairway. It is the Company's interpretation that EL 0037 covers the central zone of the Fairway, over an oil generating "sweet spot" where oil prone source rocks are sufficiently buried to generate oil.

Tullow's exploration findings to date have uncovered four prospects:

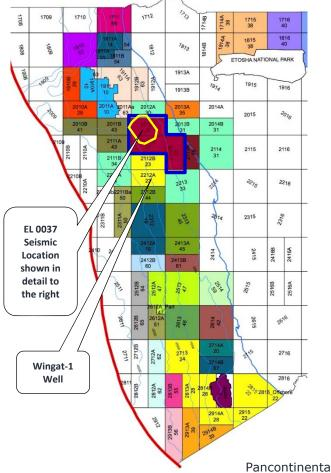
- Albatross;
- Seagull & Gannet North;
- Seagull & Gannet South; and
- Cormorant

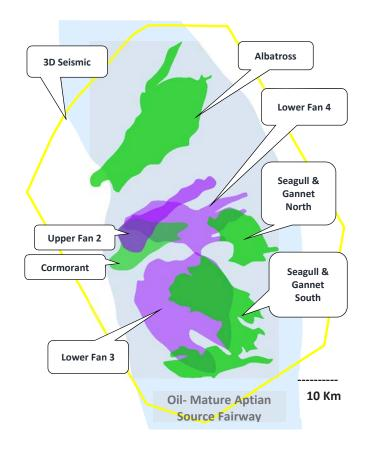
and three leads:

- Upper Fan 2;
- Upper Fan 3; and
- Upper Fan 4.

All Prospects and Leads are located within the fairway predicted by Pancontinental. The extremity of the fairway extends to the adjacent area to the south of EL 0037 where HRT drilled the Wingat-1 well, validating oil generation theories formed by Pancontinental in previous years.

Prime locations for future potential drilling will be assessed upon the imminent completion of ongoing analysis of data acquired to date. Since its entry into the joint venture, Tullow has carried out the agreed work programme under farmin and Pancontinental is confident that conclusive exploration findings will lead to drilling on the licence.





Pancontinental's Offshore Namibian Exploration Licence 0037 on Permit Map to the left and Seismic Area showing Prospects and Leads to the right.



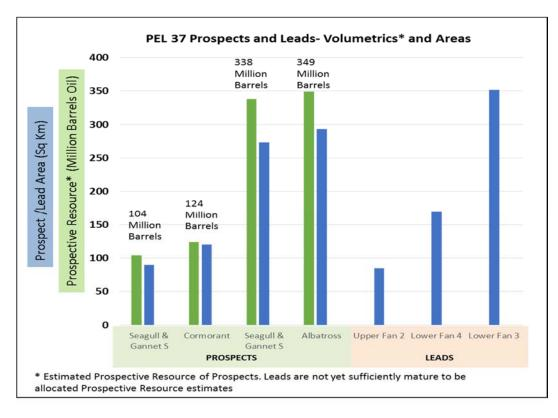
Pancontinental has estimated the Prospective Resource potential of the Prospects mapped to date using factors including estimates of the area of the Prospects, of to what level the Prospects may be oil filled, the thickness, geometry, porosity and net to gross factors of the potential reservoirs, oil saturations and commercial recovery factors. The estimates have been made on a deterministic basis and no probabilistic estimates or chances of drilling success have therefore been made in this case. Details of the Prospects and Leads mapped to date are as follows: (see Cautionary Statement below and Disclaimers on the last pages of the Review of Operations)

PROSPECT / LEAD	STATUS	AREA (Sq Km)	PROSPECTIVE RESOURCE 100% (MmBbls)*	NET TO JOINT VENTURE (MmBbls)	NET PANCONTINENTAL SHARE (MmBbls)
Albatross	Prospect	293	349	331.6	99.5
Seagull & Gannet S	Prospect	273	338	321.1	96.3
Seagull & Gannet N	Prospect	90	104	98.8	29.6
Cormorant	Prospect	120	124	117.8	35.3
Upper Fan 2	Lead	85			
Lower Fan 3	Lead	352			
Lower Fan 4	Lead	170			
TOTAL (Prospects Only)			915*	869.3	260.7

Table of EL 0037 Prospects and Leads areas and Prospective Resource Volumes evaluated as at 28 September 2015

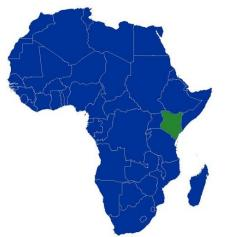
Cautionary Statement - The estimated quantities of petroleum that may potentially be recovered by the application of a future development project(s) relate to undiscovered accumulations. These estimates have both an associated risk of discovery and a risk of development. Further exploration appraisal and evaluation is required to determine the existence of a significant quantity of potentially moveable hydrocarbons.

* Prospective Resources – Best Estimate, 100% Basis – See Disclaimers for further information



Review of Operations

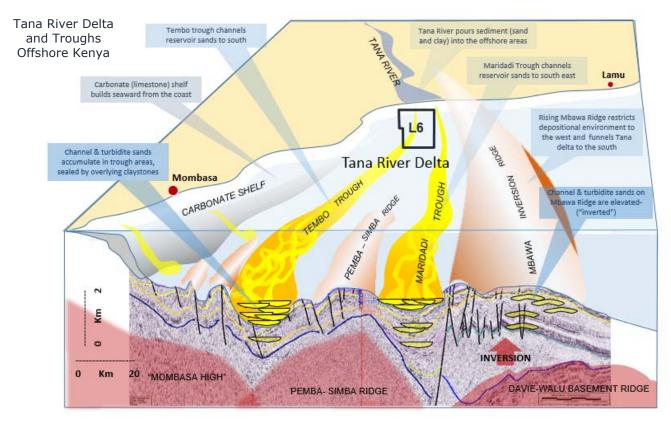




Kenya

Pancontinental's extensive history in Kenya has brought notable success in recent years with the first and second-ever offshore hydrocarbon discoveries. The Company is looking to achieve the same high level of success with its current licence, Block L6.

In the early 2000's Pancontinental conducted an early stage new venture assessment of Kenya's offshore acreage. During the process the Company recognised the oil potential in the Lamu Basin and Tana River Delta and began piecing together its theory on oil generation in the area. The Tana River Delta carried sediments and nutrients into the deep trough inboard of the Davie Walu Ridge and Pancontinental believes this route is the prime area to develop and mature good oil source rocks for oil generation.



The theories were supported with the Company participating in two historic discoveries in Kenya -

- 2012 Mbawa-1, Kenya L8
 - The first ever gas discovery offshore Kenya; and
- 2014 Sunbird-1, Kenya L10A
 - The first ever oil discovery offshore Kenya.

The Company now hopes to bring similar success achieved in its former exploration properties to its current onshore /offshore block Kenya L6.



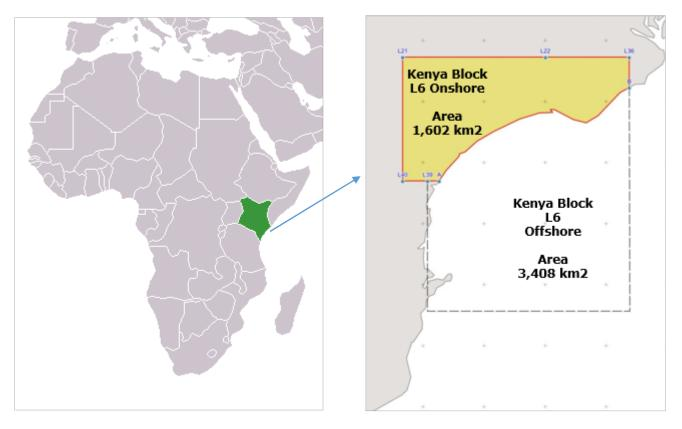
Kenya Onshore/Offshore Block L6

Location:	Lamu Basin	
Project Size:	5,010 square kilometres	
JV Partners Offshore:	FAR Limited (Operator) Pancontinental	60.00% 40.00%
JV Partners Onshore:	Milio International (Operator) Pancontinental FAR Limited	60.00% 16.00% 24.00%

Pancontinental has been a participant in the Kenya L6 licence since its initial award. The licence covers both onshore and offshore areas and is located in the Lamu Basin which forms part of the Kenyan passive continental margin. Much of the exploration activity conducted on Kenyan land and offshore waters has occurred in the Lamu Basin which at 261,000km² is the largest of the four basins and the only one to span both offshore and onshore regions.

Exploration work programmes completed on the block to date include 2D and 3D seismic surveys and their interpretation as well as Falcon airborne gravity and magnetics surveys. These work programmes have assisted in evaluating the prospectivity of the area which is on-trend to the play opening Sunbird-1 oil discovery.

With proven working oil and gas systems, future exploration in the region has great upside potential. Operators of the offshore area are FAR Limited ("FAR") and Milio International ("Milio") operators of the onshore area. With experienced operators and a stake in a highly prospective exploration area, the Company looks forward to forthcoming exploration campaigns.



Pancontinental's Onshore and Offshore L6 Areas in Kenya



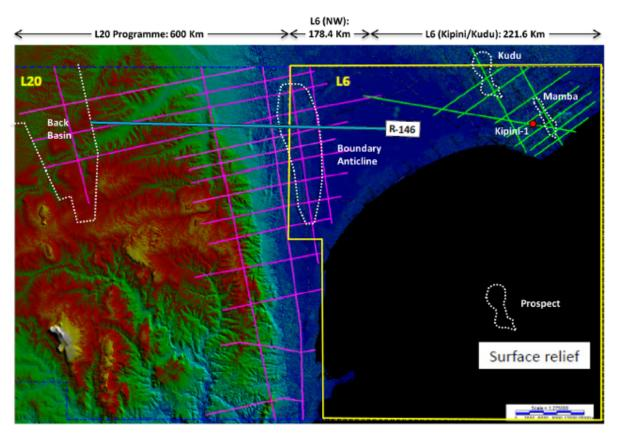
Kenya Block L6 Onshore

Dubai-based Milio International are party to Block L20 which is adjacent to that of the Company's Block L6. During exploration work programmes conducted on the L20 Block, Milio discovered the potential of the onshore region within Block L6 and as such sought to commence negotiations with Pancontinental and FAR for a 60% interest to be earned by funding a 2D seismic work programme and an onshore exploration well with no capping of expenditure for unexpected costs. After the farmin of Milio, Pancontinental still maintains a meaningful interest with 16%.

Although there have been a number of delays faced by Milio which have been beyond their control, it is still expected that the planned 2D seismic acquisition will go ahead. As shown in the image below, the seismic will cover a portion of Block L20, coming into L6 to include the three main prospects;

- Kudu;
- Mamba; and
- Boundary Anticline.

The prospects are a combination of Eocene and Cretaceous clastics (sandstones). Data from the seismic acquisition may then be integrated with known data from a historic well drilled to the south of the Kudu /Mamba area prior to a drilling decision being made.



Milio International's proposed seismic programme [Source: Milio International]

Milio have been working with the Kenyan Ministry of Energy and Petroleum and other local bodies to assist in addressing the issues faced by the Company in its efforts to conduct 2D seismic operations in the area. Measures have been put into place to mitigate risk and it is hoped that the programme will commence in the near future.



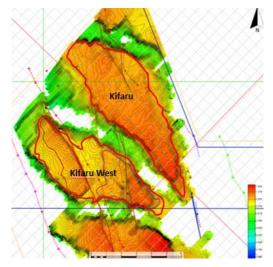
Kenya Block L6 Offshore

While the next phase of exploration on the onshore portion of Kenya Block L6 is expected to occur under farmout, the offshore portion operated by FAR Limited also has great potential for further exploration and farmout possibilities.

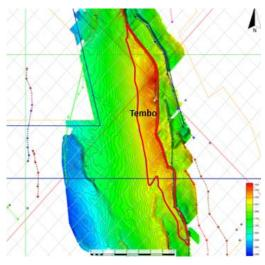
The following surveys conducted in the offshore region have highlighted a number of drill ready prospects:

- 2D seismic acquisition 308km;
- 2D seismic acquisition 1,235km; and
- 3D seismic acquisition 778km².

Kifaru and Kifaru West are closer onshore and are reef prospects whereas Tembo is further outboard and is described as an Eocene sand play. Images and prospective resources are shown below.



Kifaru & Kifaru West Prospects



Tembo Prospect

		Unrisked Prospective Resources						
		Low Estimate		Best Estimate		High Estimate		
Prospect	Play	Oil (mmbbls)	Gas (bcf)	Oil (mmbbls)	Gas (bcf)	Oil (mmbbls)	Gas (bcf)	
Prospects defined	on 3D seismic							
Kifaru	Miocene reef	34	104	178	517	849	2,321	
Kifaru West	Miocene reef	30	87	130	388	545	1,579	
Tembo	Eocene clastics	91	227	327	807	1,212	2,907	
Prospects defined	on 2D seismic							
11 Prospects	Miocene reef	297	821	1,249	3,461	5,194	14,032	
13 Prospects	Eocene clastics	451	1,287	1,743	4,515	6,582	16,132	
6 Prospects	Late Cretaceous clastics	21	101	126	547	684	2,808	
Total Gross		925	2,627	3,754	10,235	15,066	39,779	

Cautionary Statement - The estimated quantities of petroleum that may potentially be recovered by the application of a future development project(s) relate to undiscovered accumulations. These estimates have both an associated risk of discovery and a risk of development. Further exploration appraisal and evaluation is required to determine the existence of a significant quantity of potentially moveable hydrocarbons. See Disclaimers and Notes for further details.



DISCLAIMERS & NOTES - NAMIBIA

Prospective Resource Estimates Cautionary Statement

The estimated quantities of petroleum in this report that may potentially be recovered by the application of a future development project(s) relate to undiscovered accumulations. These estimates have both an associated risk of discovery and a risk of development. Further exploration appraisal and evaluation is required to determine the existence of a significant quantity of potentially moveable hydrocarbons.

Prospective Resources

All Prospective Resource estimates in this report with regard to Namibian operations are prepared as of 28 September 2015. The estimates have been prepared in accordance with the definitions and guidelines set forth in the Petroleum Resource Management System 2007 approved by the Society of Petroleum Engineers and have been prepared using deterministic methods. Unless otherwise stated the estimates provided in this report are Best Estimates. The estimates are unrisked and have not been adjusted for an associated risk of discovery and risk of development. The 100% basis refers to the total resource while the Net to Pancontinental basis is adjusted for the Government Royalty of 5% under Production Sharing Contracts and Pancontinental's percentage entitlement under Joint Venture contracts.

Prospective Resources estimates in this report have been made by Pancontinental Oil & Gas NL and may be subject to revision if amendments to mapping or other factors necessitate such revision.

Prospects and Leads

The meanings of "Prospects" and "Leads" in this report are in accordance with the Petroleum Resource Management System 2007 approved by the Society of Petroleum Engineers. A Prospect is a project that is sufficiently well defined to represent a viable drilling target. A Lead is a project associated with a potential accumulation that is currently poorly defined and requires more data acquisition and / or evaluation to be classified as a Prospect.

Competent Person Statement Information

The hydrocarbon resource estimates in this report have been prepared by Mr Roy Barry Rushworth the Chief Executive Officer and Executive Director of Pancontinental Oil & Gas NL. Mr Rushworth has more than 30 years' experience in practising petroleum geology and exploration management.

Mr Rushworth consents to the inclusion in this report of information relating to the hydrocarbon Prospective Resources in the form and context in which it appears.

Forward Looking Statements

This document may include forward looking statements. Forward looking statements include, are not necessarily limited to, statements concerning Pancontinental Oil & Gas NL's planned operation programme and other statements that are not historic facts. When used in this document, the words such as "could", "plan", "estimate", "expect", "intend", "may", "potential", "should" and similar expressions are forward looking statements. Although Pancontinental believes its expectations reflected in these are reasonable, such statements involve risks and uncertainties, and no assurance can be given that actual results will be consistent with these forward looking statements.



DISCLAIMERS & NOTES - KENYA

In respect of the Competent Persons Statement regarding the information contained in preceding pages with regard to Kenya L6 resources, the reader is directed to the announcement of 27 February 2013 by FAR Limited.

Notes to the table

1. The recoverable hydrocarbon volume estimates prepared by FAR Limited and stated in the table above have been prepared in accordance with the definitions and guidelines set forth in the Petroleum Resources Management System, 2007 approved by the Society of Petroleum Engineers.

2. The prospective resource estimates have been estimated using probabilistic methods and are dependent upon a hydrocarbon discovery being made.

3. The Low Estimates, Best Estimates and High Estimates represent respectively that there is a 90%, 50% and 10% probability that the actual resource volume will be in excess of these amounts.

4. The estimates for unrisked prospective resources have not been adjusted for both an associated chance of discovery and a chance of development.

5. The Gross (100% working interest) prospective resource estimates include Government share of production applicable under the Production Sharing Contract.

6. The estimates for unrisked Prospective Resources for Kenya Block L6 are reported in oil or gas. There is insufficient geological and engineering data to make an assessment as to the likely ratio of oil or gas in a given discovery in Kenya Block L6, hence the estimates provided are for either all oil or all gas. The oil and gas estimates reported should not be added together.

7. Prospective resources means those quantities of petroleum which are estimated, as of a given date to be potentially recoverable from undiscovered accumulations by application of future development projects. Prospective resources have both an associated chance of discovery and a chance of development.

8. bcf means Billion Cubic Feet of gas at standard temperature and pressure conditions.

9. mmbbls means Million Standard barrels of oil or condensate.

Review of Operations





During the year under review, Pancontinental continued its examination of corporate expenditures and sought cost reductions and improved terms where possible.

Head Office

The Company's head office was relocated during the year to:

Office Address:	Level 1, 10 Ord Street, West Perth WA 6005
Mailing Address:	PO Box 1154, West Perth WA 6872
Telephone Number:	(08) 6363 7090
Facsimile Number:	(08) 6363 7099

where management was able to source lower rent and overheads than were previously charged.

Conferences

During the financial year company representatives attended conferences which presented them with the opportunity to liaise with industry peers as well as present Pancontinental and its portfolio of exploration assets to an audience where joint venture and other opportunities may arise.



Ger Kegge, Pancontinental's representative in Namibia at Africa Oil Week



Africa Oil Week

Directors' Report





Your Directors submit their report for the year ended 30 June 2015.

DIRECTORS

The names and details of the company's Directors in office during the financial year and until the date of this report are as follows. Directors were in office for this entire period unless otherwise stated.

Names, qualifications, experience and special responsibilities

Henry David Kennedy MA (Geology), SEG (Non-Executive Chairman)

Mr Kennedy is a Geologist with an extensive history in the Australian and New Zealand oil and gas industries. As Technical Director, Mr Kennedy led the establishment and development of a number of successful companies who were involved in numerous discoveries in Western Australia and New Zealand. Mr Kennedy has been a Director of Pancontinental since August 1999, with the Company benefiting from Mr Kennedy's broad knowledge base through ongoing support in achieving the Company's strategic goals.

Mr Kennedy is currently a Non-Executive Director of Norwest Energy NL (since April 1997) and was an East Africa Resources Limited Non-Executive Director (since March 2013) but resigned from the position in April 2015.

Roy Barry Rushworth, BSc (Executive Director, Chief Executive Officer)

Mr Rushworth is a Geologist with vast experience in petroleum exploration. Commencing with positions in exploration operations, Mr Rushworth then accepted the role as Chief Geologist and Exploration Manager for an Australian listed company. The Company discovered a number of oil and gas finds during Mr Rushworth's leadership.

More recently for Pancontinental, Mr Rushworth has been responsible for identifying, negotiating and acquiring international new venture opportunities in Kenya, Namibia and elsewhere in Europe and Africa. In addition, he has a track record of working closely with international government bodies and attracting blue chip joint venture partners to Pancontinental's projects. Mr Rushworth has been a Director of Pancontinental since August 2005 and Chief Executive Officer since November 2008.

Ernest Anthony Myers CPA (Executive Finance Director)

Mr Myers, an Accountant by profession, experienced many years in ASX listed companies from positions in senior management and executive capacities to board participation roles. During his career he has been instrumental in the capital raisings and financial management of these companies. With skills and knowledge gained from vast experiences in corporate, exploration and operational areas, Mr Myers has played a key role in maintaining the Company's financial stability. Mr Myers joined Pancontinental in March 2004 as Company Secretary and was appointed Finance Director in January 2009.

Mr Myers has been an alternate Director of East Africa Resources Limited since June 2010, although he resigned from the position during the financial year (April 2015).

Anthony Robert Frederick Maslin BBus (Independent Non-Executive Director)

Mr Maslin is an ex-Stockbroker with a broad knowledge base of financial markets. Prior experience has included capital raising and the promotion of several development companies as well as consulting to a number of ASX listed companies on corporate matters. Mr Maslin has had the responsibility of managing people as well as projects which has provided him with an understanding of the exploration industry in addition to his corporate background. Mr Maslin has been a Director of Pancontinental since December 2010.

Mr Maslin is also a Non-Executive Director of Buxton Resources Ltd (Executive and Non-Executive roles since November 2010).



COMPANY SECRETARY

Vesna Petrovic, BComm, CPA

Mrs Petrovic is an Accountant who holds a Bachelor of Commerce, Major in Accounting and Business Law and has completed the Graduate Diploma in Applied Corporate Governance from the Governance Institute of Australia. Public listed company involvement, particularly those involved in the African continent, have provided Mrs Petrovic a base from which to contribute to the accounting and governance functions at Pancontinental. Mrs Petrovic was appointed Company Secretary in April 2010.

DIRECTORS' INTERESTS

The relevant interest of each Director in the shares and options of the Company as at 30 June 2015 is as follows:

	Ordinary Shares	Ordinary Shares
Henry David Kennedy	141,351,602	500,000
Roy Barry Rushworth	36,835,610	1,000,000
Ernest Anthony Myers	400,715	750,000
Anthony Robert Frederick Maslin	14,583	500,000

DIRECTORS' MEETINGS

The numbers of meetings of Directors (including meetings of committees of Directors) held during the year and the number of meetings attended by each Director were as follows:

Directors' Meetings
4
4
4
4
0

Notes

The Directors discussed and agreed various matters throughout the financial year which were resolved by circular resolution; 7 matters were dealt with in such a manner during the year.



CORPORATE INFORMATION

Corporate structure

Pancontinental Oil & Gas NL is a no liability company incorporated and domiciled in Australia. The Company's ACN is 003 029 543.

Nature of operations and principal activities

The principal activity during the year of entities within the consolidated entity was exploration for oil and gas.

There have been no significant changes in the nature of those activities during the year.

Objectives

Objectives of the group include:

- Continued exploration on the company's current portfolio of permits;
- Seek new ventures suitable for inclusion in the group's asset structure;
- Manage risks involved in the exploration industry; and
- Maintain liquidity.

The group's targets and strategies for meeting the above objectives include:

- Approve work programmes best suited for exploration success which are within the Company's financial capacity;
- Consider strategic alliances through joint ventures to minimise risks to the group;
- Focus on cost cutting in all non-essential areas; and
- Review appropriate fundraising proposals.

	Cents
Earnings (loss) per share	
Basic earnings (loss) per share	(3.64)
Diluted earnings (loss) per share	(3.64)
The main contributing factor to the Earnings per Share result this financial year was the w	rite off of exploration
licences Kenya L10A, Kenya L10B and the Company's former non-core Australian assets.	-

Employees

The consolidated entity had five employees as at 30 June 2015, (2014: no employees). Pancontinental previously employed the services of a management company for its administration and accounting services whereas during the 2015 financial year, individuals were employed in place of the management services company. In addition, the consolidated entity employs the services of specialised consultants where and when needed.



OPERATING AND FINANCIAL REVIEW

Review of Operations

Kenya L6 [40% offshore, 16% onshore]

Under the farmout secured with Milio International in recent years, Pancontinental is to be fully carried with no cap for; 2D seismic, interpretation, mapping and an onshore well. The work programme would satisfy the work commitments on the permit. Although a number of delays have been experienced, Operator Milio International is continuing with planning for the seismic acquisition proposed as part of the farmout agreement.

Kenya L10A [18.75%] & Kenya L10B [25%]

Due to current market conditions, the Company conducted internal evaluation of its exploration portfolio and as a result withdrew from the L10A and L10B blocks during the year. The Company is still of the belief that the area is prospective and is looking forward to the planned exploration programme in its Kenya L6 area.

Namibia EL 0037 [30%]

Pancontinental was successful in securing Tullow Oil as a joint venture partner in its EL 0037 licence, Namibia, with a planned exploration programme worth in excess of US\$100 million. Seismic operations to date worth over US \$30 million have been carried out with no cost to Pancontinental. The initial exploration programme has revealed four main prospects which will be further analysed before a drilling site can be chosen. The forward exploration programme is also free carried, with the Company encouraged by the results received from the Operator so far.

Group Overview

Pancontinental Oil and Gas NL was incorporated in 1985 and listed on the Australian Securities Exchange in 1986.

Dynamics of the Business

The company continues to look for new opportunities, particularly in Africa. Whilst the company is committed to further developing existing projects, emerging opportunities are reviewed on a timely basis.

Performance Indicators

The Board closely monitors and discusses the group's operating plans, financial budget and overall performance as well as the company's share price.

The underlying drivers which contribute to the company's performance and can be managed internally include a disciplined approach to reducing the group's non-essential costs and allocating funds to those areas which will add shareholder value. The company's share price is often influenced by factors outside the control of Management and the Board, such as market conditions; however through effective communication between the company and all of its Stakeholders the company can provide assurance that there are regular reviews in place to determine actions which should be implemented to mitigate risk and increase performance.

Operating Results for the Year

Summarised operating results are as follows:

	20	2015		
	Revenues	Results		
	\$	\$		
Non-segment and unallocated revenues and results	328,058	(41,878,638)		
Consolidated entity revenues and results from				
ordinary activities before income tax expense	328,058	(41,878,638)		

The main contributing factor to the Earnings per Share result this financial year was the write off of exploration licences Kenya L10A, Kenya L10B and the Company's former non-core Australian assets.

Shareholder Returns

The group is in the exploration phase and so returns to Shareholders are primarily measured through capital growth.

	2015	2014	2013	2012	2011	2010
Basic earnings per share (cents)	(3.64)	(1.66)	(0.06)	(0.23)	(0.16)	(0.32)



Risk Management

Risk management is the process by which an organisation identifies, analyses, responds, gathers information about and monitors strategic risks that could actually or potentially impact the organisation's ability to achieve its mission and objectives. The Board and Management assess risk as part of the ordinary course of business activities such as strategic planning, promotion, budgets, mergers and acquisitions, strategic partnerships, legislative changes and conducting business abroad.

The Board is responsible for ensuring that risks and opportunities are identified on a timely basis and that the group's objectives and activities are aligned with the risks and opportunities identified by the Board.

The group believes that it is crucial for all Board members to be a part of this process and as such the Board has not established a separate risk management committee. The Board has a number of mechanisms in place to ensure that its objectives and activities are aligned with the risks identified. These include the following:

- Implementation of operating plans and cash flow budgets by Management and Board monitoring of progress against these budgets.
- Ongoing analysis of business risks specific to the exploration industry.
- The group has advised each Director, Manager and Consultant that they must comply with a set of ethical standards maintaining appropriate core company values and objectives. Such standards ensure shareholder value is delivered and maintained. Standards cover legal compliance, conflict resolution, privileged information and fair dealing.
- The Board provides Shareholders with information using a comprehensive Continuous Disclosure Policy which includes identifying matters which have a material effect on the underlying security price. ASX announcements, the web page of the company and other media resources are used to convey such information. The Board encourages full participation by Shareholders at the AGM and Shareholders are requested to vote on Board and Executive remuneration aggregates as well as Employee Incentive Schemes.

The risk assessment process takes into account the following steps:

- Condition What is the particular problem that has been identified?;
- Criteria What is the standard that was not met? This may be an internal benchmark or industry standard;
- Cause Why did the problem occur?;
- Consequence What is the risk, negative outcome or opportunity foregone due to the finding?; and
- Corrective action What should Management and the Board do to correct the finding and implement procedures for the continued monitoring of the risk?.

The continued monitoring of risk within the group is directed at evaluating:

- The effectiveness and efficiency of operations;
- The reliability of financial and management internal processes and reporting; and
- Compliance with laws and regulations

to enable that the group to safeguard its assets.



Review of Financial Condition

Capital Structure

The group has a sound capital structure from which to continue its development programmes. During the year, the company maintained sufficient cash reserves and as such there was no requirement for any fundraising activities.

Share Capital	Number of shares	\$
Beginning of the financial year	1,150,994,096	99,411,998
Issued during the year:	-	-
End of the financial year	1,150,994,096	99,411,998

All options currently on issue were granted in previous financial years. No options have been granted since the end of the previous financial year.

2,250,000 options of the company expired during the year:

	Number	Weighted
	of	average
Option Reserve	options	exercise price
Balance at beginning of year	5,000,000	0.12
– expired	(2,250,000)	0.13
Balance at end of year	2,750,000	0.12

Treasury policy

The Board has not considered it necessary to establish a separate treasury function because of the size and scope of the group's activities.

Liquidity and Funding

The Company conducted its last significant fundraising in 2012. Since then, the Group has maintained adequate cash reserves to fund ongoing operations including paying its own way through a drilling programme. Going forward the Board recognises that there will be a need for the Company to review fundraising options in order to progress operations into the future.

Statement of Compliance

The above report is based on the guidelines in The Group of 100 Incorporated publication Guide to the Review of Operations and Financial Condition.

SHARE OPTIONS

Unissued shares

At the date of this report there were 2,750,000 unissued ordinary shares under options. Refer to the notes for further details on the options outstanding.

During the year, 2,250,000 options expired.

Shares issued as a result of the exercise of Options

There were no shares issued as a result of the exercise of options during the financial year.

SIGNIFICANT CHANGES IN THE STATE OF AFFAIRS

No significant changes in the state of affairs of the company occurred during the financial year.

SIGNIFICANT EVENTS AFTER THE BALANCE DATE

There were no significant events after balance date.



LIKELY DEVELOPMENTS AND EXPECTED RESULTS

The economic entity expects to maintain the present status and level of operations and hence there are no likely developments in the entity's operations.

ENVIRONMENTAL REGULATION AND PERFORMANCE

Pancontinental is committed to complying with any requirement for environmental management in any jurisdiction and country that it operates.

INDEMNIFICATION AND INSURANCE OF DIRECTORS AND OFFICERS

Since the end of the previous financial year the company has paid insurance premiums in respect of Directors' and officers' liability and legal expenses insurance contracts. The Directors have not included details of the nature of the liabilities covered or the amount of the premium paid in respect of the Directors and officers and legal expenses insurance contracts as such disclosure is prohibited under the terms of the contract. The premiums were paid in respect of the following officers of the company and its controlled entities:

HD Kennedy, RB Rushworth, EA Myers, ARF Maslin and V Petrovic.



REMUNERATION REPORT (Audited)

This report outlines the remuneration arrangements in place for Directors and Executives of Pancontinental Oil & Gas NL ("the company").

Remuneration philosophy

A description of the remuneration structures in place is as follows: The Non-Executive Directors received a fixed fee for their services, they do not receive performance based remuneration. The Chief Executive Officer received a fixed fee for his respective executive services (with no bonus or other performance-based remuneration). Directors do not receive any termination or retirement benefits.

Remuneration committee

The full Board carries out the role of the remuneration committee.

Remuneration structure

In accordance with best practice corporate governance, the structure of Non-Executive and Executive remuneration is separate and distinct.

Non-Executive Director remuneration

<u>Objective</u>

The Board seeks to set aggregate remuneration at a level which provides the company with the ability to attract and retain Directors of the highest calibre, whilst incurring a cost which is acceptable to Shareholders.

<u>Structure</u>

The Constitution and the ASX Listing Rules specify that the aggregate remuneration of Non-Executive Directors shall be determined from time to time by a general meeting. An amount not exceeding the amount determined is then divided between the Directors as agreed. The latest determination was at the Annual General Meeting held on 29 November 2007 when Shareholders approved an aggregate remuneration of \$400,000 per year. The amount of aggregate remuneration sought to be approved by Shareholders and the manner in which it is apportioned amongst Directors is reviewed annually. The Board considers advice from external sources as well as the fees paid to Non-Executive Directors of comparable companies when undertaking reviews. The Non-Executive Directors of the Company can participate in Employee Option Incentive Schemes with Shareholder approval. The remuneration of Executive and Non-Executive Directors for the period ending 30 June 2015 is detailed in Table 1 of this report.

Senior Management and Executive Director remuneration

<u>Objective</u>

The Board seeks to set aggregate remuneration at a level which provides the company with the ability to attract and retain Executives of the highest calibre, whilst incurring a cost which is acceptable to Shareholders.

Structure

In determining the level and make up of Executive remuneration, the Board may take independent advice from external sources when necessary. Details of the CEO's contract are as follows:

Basic Sum:	\$750,000 (actual payments reduced to \$375,000)
Capacity:	Chief Executive Officer
Commencement	1 July 2012
Termination Period:	6-12 months

The Board regularly reviews compensation levels to take into account market-related factors such as cost of living changes, any change to the scope of the role performed and any other relevant factors of influence. As such Executive Director remuneration was reduced by \$435,000pa during the year.

Fixed remuneration

<u>Objective</u>

The level of fixed Directors' fees is set so as to provide a base level which is both appropriate to the position and is competitive in the market.

<u>Structure</u>

Fixed primary remuneration is paid on a cash basis and there are no fringe benefits or other costs incurred by the company.



		Post				Value of	
	Primary	benefits	Employment	Equity	Total	options as	
	Salary &	Cash STI	Super-	Options		proportion	
	Fees		annuation	(Issued)		of Revenue	
Henry David Kennedy							
(Non-Executive Chairman)							
2015	50,000	-	-	-	50,000	0.0%	
2014	50,000	-	-	-	50,000	0.0%	
Roy Barry Rushworth							
(Executive Director,							
Chief Executive Officer)							
2015	643,750	-	-	-	643,750	0.0%	
2014	750,000	-	-	-	750,000	0.0%	
Ernest Anthony Myers ¹							
(Executive Finance Director))						
2015	245,000	-	-	-	245,000	0.0%	
2014	48,000	-	-	-	48,000	0.0%	
Anthony Robert Frederick Ma	aslin						
(Non-Executive Director)							
2015	48,000	-	-	-	48,000	0.0%	
2014	48,000	-	-		48,000	0.0%	
Total Current Year							
Remuneration	986,750	-	-	-	986,750	-	

Table 1: Director remuneration for the year ended 30 June 2015

Note 1 – During the 2014 financial year, Mr Myers held a 50% interest in a consulting company which provided staff, accounting and administrative services to listed companies, including Pancontinental. Mr Myers was paid a salary from that company. The same company also paid the staff who provided company secretarial, accounting and administrative services to Pancontinental. In the 2015 financial year, the contract for services came to an end and Pancontinental sought the employment of individuals to fulfil the roles previously carried out by the consulting company.

Table 2: Options granted as part of remuneration for the year ended 30 June 2015(as approved by Shareholders)

There were no options granted as part of remuneration for the year ended 30 June 2015 (30 June 2014: Nil).

Over the past five years options granted as part of Director and Management remuneration have been valued using an appropriate option pricing model, in which the option exercise price, the current level and volatility of the underlying share price, the risk-free interest rate, expected dividends on the underlying shares, the current market price of the underlying shares and the expected life of the options are taken into account. See following table for further details.

Fair values of options:

The fair value of each option is estimated on the date of grant using an appropriate option pricing model.

	2015	2014	2013	2012	2011	2010
Expected volatility	-	-	110%	120%	-	-
Risk-free interest rate	-	-	2.74%	3.57%	-	-
Expected life of option	-	-	4 years	3 years	-	-

 Number of options	Grant date	Vesting date	Weighted average fair value
2,750,000	30 Nov 12	30 Nov 12	0.06



Company Performance

Company performance can be reflected in the movement of the company's share price over time. As the company is in an exploration phase, returns to Shareholders will primarily come through share price appreciation. The Board's strategy in achieving this aim is to acquire early stage projects which can attract quality joint venture partners.

The company has developed skills in the acquisition of quality projects and has also built strategic alliances with other companies to further develop its project portfolio.

Consequences of Performance on Shareholder Wealth

Return on Equity	2015	2014	2013	2012	2011
Share price at 30 June	\$0.006	\$0.023	\$0.050	\$0.175	\$0.110
Average equity	34,563,322	65,037,139	72,686,103	43,124,939	13,566,697
Net Profit /(Loss)	(41,878,638)	(19,068,997)	(662,822)	(1,805,773)	(967,031)
Return on Equity in %	(121.16)%	(29.32)%	(0.91)%	(4.19)%	(7.13)%

END OF REMUNERATION REPORT

ROUNDING

The amounts contained in this report and in the financial report have been rounded to the nearest \$1 (where rounding is applicable) under the option available to the company under ASIC Class Order 98/0100. The company is an entity to which the Class Order applies.

AUDITOR'S INDEPENDENCE DECLARATION

The auditor independence declaration is set out on the following page and reviews part of the Directors' Report for the year ended 30 June 2015.

NON-AUDIT SERVICES

Rothsay did not receive any payment for non-audit services during the year.

Signed in accordance with a resolution of the Directors.

Ernest Anthony Myers Director

Perth 30 September 2015



Level 1, Lincoln House, 4 Ventnor Avenue, West Perth WA 6005 P.O. Box 8716, Perth Business Centre WA 6849 Phone (08) 9486 7094 www.rothsayresources.com.au

The Directors Pancontinental Oil & Gas NL PO Box 1154 West Perth WA 6872

Dear Sirs

In accordance with Section 307C of the Corporations Act 2001 (the "Act") | hereby declare that to the best of my knowledge and belief there have been:

- i) no contraventions of the auditor independence requirements of the Act in relation to the audit of the 30 June 2015 financial statements; and
- ii) no contraventions of any applicable code of professional conduct in relation to the audit.

Rolf Garda (Lead auditor)

fljanda

Rothsay Chartered Accountants

Dated *30* September 2015



Liability limited by the Accountants Scheme, approved under the Professional Standards Act 1994 (NSW).



The Company's 2015 Corporate Governance Statement is presented below and can also be accessed at <u>http://pancon.com.au/about-us/corporate-governance/</u>. The Statement has been approved by the Board of Pancontinental Oil & Gas NL and is current as at 30 September 2015.

Pancontinental's Corporate Governance Statement outlines the Company's governance practices throughout the financial year and the extent of the Company's compliance, as at 30 June 2015 with the ASX Corporate Governance Council's third edition of Corporate Governance Principles and Recommendations.

The Company will regularly review its current practices to ensure they evolve with good practice methods recommended by regulatory bodies while taking into account factors such as the size, nature and activities of the Company.

Со	rporate Governance Council Recommendation followed by Pancontinental Oil & Gas NL Corporate Governance Comments					
PRIN	PRINCIPLE 1 – LAY SOLID FOUNDATIONS FOR MANAGEMENT AND OVERSIGHT					
1.1	A listed entity should disclose: (a) the respective roles and responsibilities of its board and management; and (b) those matters expressly reserved to the board and those delegated to management. Adopted - Pancontinental has adopted a Board Charter which can be found on the Company's website at <u>http://pancon.com.au/about-us/corporate-governance/</u> The Charter outlines the roles and responsibilities of Board and Management including the responsibilities for not only the Board as a whole but also the Chairman, Chief Executive Officer and Non-Executive / Independent					
	Directors. The Charter contains a list of responsibilities for the Board which cannot be directly delegated to Senior Management, however day-to-day activities required to fulfil those responsibilities may be assigned to Senior Management.					
1.2	 A listed entity should: (a) undertake appropriate checks before appointing a person, or putting forward to security holders a candidate for election, as a director; and (b) provide security holders with all material information in its possession relevant to a decision on whether or not to elect or re-elect a director. 					
	Adopted – The Company's Nomination Committee Charter which has been disclosed on the Pancontinental website <u>http://pancon.com.au/about-us/corporate-governance/</u> outlines the role of the Nomination Committee including the oversight of the Company's selection and appointment practices for Directors.					
	As part of its Corporate Governance Manual the Company has also adopted a Policy and Procedure for Selection and (Re)Appointment of Directors which can be found at <u>http://pancon.com.au/about-us/corporate-governance/</u> The Policy and Procedure outlines the process for the evaluation and appointment of new Board members, as well as listing information that is required to be provided to Shareholders so that they may make an informed decision regarding the election of a proposed candidate.					
	The Nomination Committee Charter empowers the Directors to engage external consultants such as Employment Screening Australia who are a CrimTrac accredited information agent that adheres to the Australian Standard AS 4811-2006 Employment Screening.					
1.3	A listed entity should have a written agreement with each director and senior executive setting out the terms of their appointment.					
	Adopted – Each Director is in possession of a written agreement setting out the terms of their appointment including their right to independent professional advice if required to fulfil their capacity as Director. Material terms of any employment, service or consultancy agreement are disclosed.					
1.4	The company secretary of a listed entity should be accountable directly to the board, through the chair, on all matters to do with the proper functioning of the board.					
	Adopted – The Company Secretary is accountable to the Board through the Chairman on matters relating to the proper functioning of the Board.					



The Company Secretary completes and circula discussed at Board Meetings and commun application of the Company's Constitution, the a point of reference between the Board and M	icates with the Boar ASX Listing Rules and	rd on: governance matter
A listed entity should:		
 (a) have a diversity policy which includes red the board to set measurable objectives for both the objectives and the entity's program (b) diaglass that policy on a summary of its and 	or achieving gender div ress in achieving them	versity and to assess annual
(b) disclose that policy or a summary of it; a		hiartivas for achiaving good
(c) disclose as at the end of each reporting per diversity set by the board or a relevant co diversity policy and its progress towards	mmittee of the board i	n accordance with the entity
 the respective proportions of men and and across the whole organisation (inc for these purposes); or 		
if the entity is a "relevant employer" un most recent "Gender Equality Indicato		
Adopted – Pancontinental has formally ado http://pancon.com.au/about-us/corporate-gov		licy which can be found a
Diversity – Board Composition		
The mix of skills and diversity for which the C Board is one that is as diverse as practical giv In considering new member appointments, th participate in Board matters by exercising ser required to fulfil the role effectively so that the goals.	en the size and scope e Board evaluates the sible business judgen	of the Company's operation candidate's ability to active nent and committing the tim
Diversity – Measurable Objectives		
The main objectives with regard to diversity in	nclude:	
 The Company's composition of Board diverse as practicable; 	, Executive, Managem	nent and Employees to be a
 To provide equal opportunities for all p commitment to employment based on Periodic review of the Group's workf improvements can be implemented incomplemented i	merit; orce structure and as	sessment of where and ho
The above objectives set by the Company with below:	1 55	,
 Blend of skills – wide range of backgrocorporate experience; Cultural backgrounds – Australian, Am Gender – both male and female; and Age – the age range spans over 40 ye 	nerican, English and Eu	
Diversity – Annual Reporting		
	2015	2014
Board & Company Secretary	20%	20%
Employees	67%	N/A [no employees]
Total Workforce	37%	20%
	5 / 2/0	



A listed entity should:
 a) have and disclose a process for periodically evaluating the performance of the board, its committees and individual directors; and
 b) disclose, in relation to each reporting period, whether a performance evaluation was undertaken in the reporting period in accordance with that process.
Adopted – The Company's website includes a policy with regard to the Process for Performance Evaluation which can be found at http://pancon.com.au/about-us/corporate-governance/ During the reporting period a formal evaluation of the Board and its members was not carried out however the composition of the Board, its suitability to carry out the Company's objectives and remuneration levels are reviewed on an as required basis. For example, during the financial year market conditions dictated the oil and gas environment prompting companies to review expenditures in order to preserve cash balances. As such, Pancontinental reduced Executive Director salaries by \$435,000 per annum to adapt to market circumstances. Although the instability in the oil and gas industry is not attributable to the Directors it does show the willingness of the Board to put requisite measures in place when industry settings change.
 A listed entity should: a) have and disclose a process for periodically evaluating the performance of its senior executives; and b) disclose, in relation to each reporting period, whether a performance evaluation was undertaken in the reporting period in accordance with that process. Adopted - The Company's website includes a policy with regard to the process for performance evaluation which can be found at <u>http://pancon.com.au/about-us/corporate-governance/</u> With regard to the current financial reporting period, a formal evaluation of the performance of Senior Executives was not carried out as the suitability and size of the Company's workforce is reviewed by the Board on an as required basis.



.1	The	board of a listed entity	should:						
	(a)	have a nomination com	mittee which:						
		(1)has at least three m	embers, a ma	jority of whom are independent dired	ctors; and				
		(2) is chaired by an inde	ependent direc	tor,					
		and disclose:							
		(3) the charter of the co							
	(4) the members of the committee; and								
	(5)as at the end of each reporting period, the number of times the committee met throughout the period and the individual attendances of the members at those meetings; or								
	(b)			mittee, disclose that fact and the p					
				nd to ensure that the board has the a					
		duties and responsibilit		dependence and diversity to enable	it to discharge				
ſ				e of the Nomination Committee.					
				would ordinarily be the responsibili re held as the Nomination Committe					
				mmittee Charter which is disclosed					
	webs	site at <u>http://pancon.co</u>	<u>om.au/about-ı</u>	<u>us/corporate-governance/</u> The Char	ter as well as t				
		Company's Policy and Procedure for Selection and (Re) Appointment of Directors attp://pancon.com.au/about-us/corporate-governance/_and Succession Plan Policy are applied							
		n convening to discuss I			i oney are appn				
		In assessing the Company's diversity objectives, the composition of the Board is considered with regard to blend of skills, experience, independence and diversity. The Directors consider that the							
	current Board has the appropriate balance to successfully carry out the duties required of them a								
		ent Board has the appro ers of the Company.							
2	Offic A lis	ted entity should have	priate balance and disclose		required of them				
2	Offic A lis diver Adop expe	ters of the Company. ted entity should have rsity that the board curr oted – The Board is s	and disclose ently has or is seeking Direct rect the Comp	to successfully carry out the duties a board skills matrix setting out th	required of them ne mix of skills a ip. Is, knowledge a				
2	Offic A lis diver Adop expe	ters of the Company. ted entity should have rsity that the board curr oted – The Board is serience to govern and dir	priate balance and disclose rently has or is seeking Direct rect the Compa- yhole possess.	to successfully carry out the duties a board skills matrix setting out the looking to achieve in its membersh fors who collectively have the skil	required of them ne mix of skills a ip. Is, knowledge a				
2	Offic A lis diver Adop expe	ters of the Company. ted entity should have rsity that the board curr oted – The Board is s erience to govern and dir erience the Board as a w	priate balance and disclose rently has or is seeking Direct rect the Compa- yhole possess.	to successfully carry out the duties a board skills matrix setting out the looking to achieve in its membersh fors who collectively have the skil any effectively. The below table show	required of them ne mix of skills a ip. Is, knowledge a				
.2	Offic A lis diver Adop expe	ters of the Company. ted entity should have rsity that the board curr oted – The Board is serience to govern and dir erience the Board as a w Board Exper	priate balance and disclose rently has or is seeking Direct rect the Compa- yhole possess.	to successfully carry out the duties a board skills matrix setting out the looking to achieve in its membersh fors who collectively have the skil any effectively. The below table show Board Experience	required of them ne mix of skills a ip. Is, knowledge a				
2	Offic A lis diver Adop expe	ted entity should have rsity that the board curr oted – The Board is s erience to govern and din erience the Board as a w Board Expen Commercial	priate balance and disclose rently has or is seeking Direct rect the Compa yhole possess.	to successfully carry out the duties a board skills matrix setting out the slooking to achieve in its membersh fors who collectively have the skil any effectively. The below table show Board Experience Capital Raisings	required of them ne mix of skills a ip. Is, knowledge a				
2	Offic A lis diver Adop expe	ters of the Company. ted entity should have rsity that the board curr oted – The Board is s erience to govern and dir erience the Board as a w Board Exper Commercial Compliance	priate balance and disclose rently has or is seeking Direct rect the Compa- /hole possess.	to successfully carry out the duties a board skills matrix setting out the slooking to achieve in its membersh fors who collectively have the skil any effectively. The below table show Board Experience Capital Raisings Company Promotion	required of them le mix of skills a ip. ls, knowledge a vs the key skills a				
2	Offic A lis diver Adop expe	ers of the Company. ted entity should have rsity that the board curr oted – The Board is s erience to govern and dir erience the Board as a w Board Exper Commercial Compliance Corporate	priate balance and disclose rently has or is seeking Direct rect the Compa- yhole possess.	to successfully carry out the duties a board skills matrix setting out the looking to achieve in its membersh fors who collectively have the skil any effectively. The below table show Board Experience Capital Raisings Company Promotion Financial Management	required of them le mix of skills a ip. Is, knowledge a vs the key skills a				
2	Offic A lis diver Adop expe	ted entity should have rsity that the board curr oted – The Board is serience to govern and din erience the Board as a w Board Exper Commercial Compliance Corporate Ethics	priate balance and disclose rently has or is seeking Direct rect the Compa- yhole possess.	to successfully carry out the duties a board skills matrix setting out the looking to achieve in its membersh fors who collectively have the skil any effectively. The below table show Board Experience Capital Raisings Company Promotion Financial Management Former Board Experience	required of them le mix of skills a ip. Is, knowledge a vs the key skills a				
2	Offic A lis diver Adop expe	ted entity should have rsity that the board curr oted – The Board is s reience to govern and din erience the Board as a w Board Exper Commercial Compliance Corporate Ethics Exploration	priate balance and disclose rently has or is seeking Direct rect the Compa /hole possess. rtise • • • •	to successfully carry out the duties a board skills matrix setting out the looking to achieve in its membersh fors who collectively have the skil any effectively. The below table show Board Experience Capital Raisings Company Promotion Financial Management Former Board Experience International Business	required of them le mix of skills a ip. Is, knowledge a vs the key skills a • • • • • • • • • •				
2	Offic A lis diver Adop expe	ers of the Company. ted entity should have rsity that the board curr oted – The Board is s erience to govern and dir erience the Board as a w Board Exper Commercial Compliance Corporate Ethics Exploration Finance	priate balance and disclose rently has or is seeking Direct rect the Compa- yhole possess. rtise • • • • • • •	to successfully carry out the duties a board skills matrix setting out the looking to achieve in its membersh fors who collectively have the skil any effectively. The below table show Board Experience Capital Raisings Company Promotion Financial Management Former Board Experience International Business Listed Company Management	required of them le mix of skills a ip. Is, knowledge a vs the key skills a				
.2	Offic A lis diver Adop expe	ted entity should have rsity that the board curr oted – The Board is serience to govern and din erience the Board as a w Board Exper Commercial Compliance Corporate Ethics Exploration Finance Geology	priate balance and disclose rently has or is seeking Direct rect the Compa- yhole possess. rtise • • • • • •	to successfully carry out the duties a board skills matrix setting out the looking to achieve in its membersh fors who collectively have the skil any effectively. The below table show Board Experience Capital Raisings Company Promotion Financial Management Former Board Experience International Business Listed Company Management Mergers & Acquisitions	required of them le mix of skills a ip. Is, knowledge a vs the key skills a				



	change as the Or	cknowledges that the skills, knowledge ganisation evolves however under the c dentified above is beneficial in meeting	current circur	mstances, the mix of expertise
2.3	A listed entity sh	nould disclose:		
	(a) the names of	of the directors considered by the board	l to be indep	endent directors;
	Box 2.3 but director, the explanation	r has an interest, position, association the board is of the opinion that it does e nature of the interest, position, asso of why the board is of that opinion; an	not compro ciation or re	mise the independence of the
	Adopted – see ta	f service of each director.		
	Director	Position	Tenure	Independent
	HD Kennedy	Non-Executive Chairman	16 years	No - Substantial Shareholder
	RB Rushworth	Executive Director, Chief Executive Officer	10 years	No - Executive Director
	EA Myers	Executive Finance Director	6 years	No - Executive Director
	ARF Maslin	Independent Non-Executive Director	4 years	Yes
	considered to be with the long t independent jud	ndence criteria has been applied in the a e independent is Mr Maslin, the Board term interests of Shareholders. The dgement on all Board decisions, irr nd as such has implemented a Policy on	believes its Board also respective c	current composition is in line acknowledges the need for of each individual Director's
2.4	A majority of the	e board of a listed entity should be inde	pendent dire	ectors.
		urrently the only Director considered in		
	The Board acknown should be indeport required for a Co	owledges Recommendation 2.4 in that t endent Directors, however the Board is ompany of Pancontinental's size is well ained from the current combination of D	the majority s of the belie represented	of the Board of a listed entity ef that each area of expertise and that there are long term
	Independent Pro it necessary to c	ard of Directors are able to exercise of fessional Advice has been implemented obtain professional advice to properly of the Company will pay reasonable	to assist if re lischarge the	equired. If a Director considers e responsibility for their office
2.5		board of a listed entity should be an inc e same person as the CEO of the entity		irector and, in particular,
	the Chairman of shareholding in t		independen	t by virtue of this substantial
	effectively. The Shareholders an	e Board rests with the Chairman who ov Board believes Mr Kennedy's interests a d given his extensive experience and e Director to carry out the role of the Cl	are aligned v qualifications	vith the long term interests of

Corporate Governance Statement



2.6	A listed entity should have a program for inducting new directors and provide appropriate professional development opportunities for directors to develop and maintain the skills and knowledge needed to perform their role as directors effectively.
	Adopted – The Company has devised an Induction Programme for new Directors, Executives and Employees.
	The goal of the Induction Programme is to assist new Directors in participating fully and actively in Board decision making at the earliest opportunity by providing them with the necessary Company knowledge as well as information pertaining to the industry within which it operates. A Directors' Pack is made available which includes key information on Board Members, Board Charters, Duties Imposed on Directors of Public Companies, Directors' Disclosure Obligations, Declaration of Interest Forms and Overall Responsibility amongst other Policies and Procedures implemented by the Company.
	New Directors are given the opportunity to review the Company's operations and meet with key Executives in the Exploration, Geology, Finance and Corporate areas.
	Professional development opportunities arise when there are new corporate, legal, tax, accounting or geological developments within Australia or in overseas countries where the Company operates. The Board is briefed by Management on any new standards or matters of interest that are relevant in the Company continuing its business effectively. In addition, a number of professional bodies with which the Company is associated run regular seminars or conferences at which attendance is encouraged.



3.1	A listed entity should:
	(a) have a code of conduct for its directors, senior executives and employees; and
	(b) disclose that code or a summary of it.
	Adopted – A summary of the Company's Code of Conduct can be found at <u>http://pancon.com.au</u> about-us/corporate-governance/
	The Company's Code of Conduct sets out the principles and standards which the Board Management and employees of the Company are encouraged to strive towards when dealing wit each other, Shareholders, Stakeholders and the broader community.
	The Code of Conduct covers the Company's core values and beliefs including the following:
	• Integrity and Honesty
	Responsibility to Shareholders
	• Respect for the Law
	Conflicts of Interest
	Protection of Assets
	Confidential Information
	• Employment Practices
	Responsibility to the Community
	Responsibility to the Individual
	 Obligations Relative to Fair Trading and Dealing
	 Financial and other Inducements
	Compliance with the Code of Conduct
	In addition, a Whistleblower Policy forms part of the Company's Corporate Governance Manua The Policy covers the following:
	 Reporting and Investigating Officers
	Reporting Responsibility
	No Retaliation
	Reporting Violations
	 Accounting and Auditing Matters
	Acting in Good Faith
	Confidentiality
	• Handling of Reported Violations
	The Policy was adopted so that any concerns regarding contraventions of the Code of Conduc could be addressed in a safe and formal manner without fear of reprisal.



PRIN	PRINCIPLE 4 – SAFEGUARD INTEGRITY IN CORPORATE REPORTING		
4.1	 The board of a listed entity should: (a) have an audit committee which: (1)has at least three members, all of whom are non-executive directors and a majority of whom are independent directors; and (2)is chaired by an independent director, who is not the chair of the board, and disclose: (3)the charter of the committee; (4)the relevant qualifications and experience of the members of the committee; and (5)in relation to each reporting period, the number of times the committee met throughout the period and the individual attendances of the members at those meetings; or (b) if it does not have an audit committee, disclose that fact and the processes it employs that independently verify and safeguard the integrity of its corporate reporting, including the processes for the appointment and removal of the external auditor and the rotation of the audit engagement partner. 		
	 Not Adopted – The full Board fulfils the role of the Audit Committee. The Board considers those matters that would ordinarily be the responsibility of an Audit Committee and no separate meetings were held as the Audit Committee during the year. The Board has adopted an Audit Committee Charter which is disclosed on the Company's website at http://pancon.com.au/about-us/corporate-governance/ The Charter as well as the Company's Procedure for the Selection, Appointment and Rotation of External Auditor http://pancon.com.au/about-us/corporate-governance/ is applied when convening to discuss Audit Committee matters. An External Auditor is appointed to independently verify and safeguard the integrity of the Company' corporate reporting, in addition when discussing Audit Committee matters, the Board reviews annual action points such as: Review of financial statements Assess Management's selection of accounting policies and principles Consider the external audit report and whether it is consistent with the Board's information and knowledge Consider the Company's internal controls Assess if the external audit report is adequate for Shareholder needs Discuss any significant findings with the External Auditor Confirm the independence of the External Auditor Ensure that the External Auditor is requested to attend the Annual General Meeting 		
	The Board in conjunction Management's input, review the suitability of existing audit arrangements and the scope of the audit on a periodic basis. The Board is responsible for the appointment of a new external auditor should a vacancy arise, however the appointment must be ratified by Shareholders at the next Annual General Meeting. The Board of Directors also review the current circumstances in light of Section 324D(1) and (2) of the Corporations Act 2001 which stipulates that an individual may not play a significant role in the audit of a listed entity for more than five out of seven successive financial years.		
4.2	The board of a listed entity should, before it approves the entity's financial statements for a financial period, receive from its CEO and CFO a declaration that, in their opinion, the financial records of the entity have been properly maintained and that the financial statements comply with the appropriate accounting standards and give a true and fair view of the financial position and performance of the entity and that the opinion has been formed on the basis of a sound system of risk management and internal control which is operating effectively.		
	 Adopted - A Directors' Declaration under Subsection 295(4) of the Corporations Act 2001 is only made after each person who performs: a) A Chief Executive Officer function; or b) A Chief Financial Officer function in relation to the Company, has given the Directors a declaration whether, in their opinion: a) The financial records of the Company for the financial year have been properly maintained in accordance with Section 286 of the Corporations Act 2001; 		



	 b) The financial statements and notes for the financial year comply with the accounting standards; c) The financial statements and notes for the financial year give a true and fair view; d) Any other matters that are prescribed by the regulations in relation to the financial statements and notes for the financial year are satisfied.
	In addition, that the opinion has been formed on the basis of a sound system of risk management and internal controls which is operating effectively. The declaration is made:
	 a) In writing; b) Specifying the date the declaration is made; c) Specifying the capacity in which the person is making the declaration; and d) Signed by the person making the declaration.
4.3	A listed entity that has an AGM should ensure that its external auditor attends its AGM and is available to answer questions from security holders relevant to the audit.
	Adopted – During Annual General Meeting planning, the External Auditors are consulted to ensure that they are available to attend the meeting and answer questions from Shareholders with regard to the conduct of the audit and the Auditor's Report.
PRI	NCIPLE 5 – MAKE TIMELY AND BALANCED DISCLOSURE
5.1	A listed entity should:(a) have a written policy for complying with its continuous disclosure obligations under the Listing Rules; and
	(b) disclose that policy or a summary of it.
	Adopted – A summary of the Company's Policy on ASX Listing Rule Compliance can be found at http://pancon.com.au/about-us/corporate-governance/
	As a Company listed on the Australian Securities Exchange, Pancontinental is obliged to disclose certain information under a continuous disclosure regime to keep the market informed of events and developments as they occur. The Company promotes timely and balanced disclosure of all material matters concerning the Company. All Investors should have equal and timely access to material information. The Company has adopted certain procedures to ensure that it complies with its continuous disclosure obligations and has appointed a Responsible Officer for ensuring the procedures are complied with.
	The Policy sets out details with regards to:
	The Responsible Officer
	Types of information that needs to be disclosed The concent of timely appearance
	 The concept of timely announcements Board Notification – informing the Board and ongoing monitoring
	 Avoiding a false market
	Safeguarding confidentiality of corporate information to avoid premature disclosure
	Media contact and comment
	External communications such as analyst briefings and responses to Shareholder questions
	Reporting
	Required actions in the case of non-compliance
	Updating compliance proceduresGuide to drafting company announcements
DDT	1
6.1	A listed entity should provide information about itself and its governance to investors via its website.
	Adopted – The Company's website includes a Corporate Governance landing page which can be found at http://pancon.com.au/about-us/corporate-governance/
	The Corporate Governance page shows an introduction to the Corporate Governance of the Company by referring to the Corporate Governance Manual adopted, in addition, Investors can find Board Charters as well as an extract of Policies and Procedures included in the manual.



	Links to the Investor Centre can also be opened from the Corporate Governance page where ASX releases, the Company's share price, financial reports, broker reports, media coverage and company presentations can be accessed. Subscriptions to the Company's mailing list can also be submitted from this page. Furthermore, general and detailed project information is available for the Investor's perusal from the Corporate Governance page.
6.2	A listed entity should design and implement an investor relations program to facilitate effective two-way communication with investors.
	 Adopted - The Company has adopted a Shareholder Communication Policy which can be found on the Company's website at http://pancon.com.au/about-us/corporate-governance/ The Policy aims to ensure that Shareholders are informed of all major developments affecting the Company and that there are means available to facilitate two-way communication. If Investors have a greater understanding of the business they are able to make informed investment decisions. Information is communicated to Investors by: Company announcements Information briefings to media and analysts Notices of Meeting and explanatory material Financial information including annual reports Website updates Board and Management addresses and presentations at meetings Investors can express their views or present queries to the Company by: Utilising the Contact Us section of the website http://pancon.com.au/contact-us to send direct communications to the Company The Contact Us section http://pancon.com.au/contact-us to send direct communications to the Company The Contact Us section http://pancon.com.au/contact-us as well as any ASX or media updates include the contact details of the Company such as address and telephone number. These details can be used to initiate written or verbal contact with the Company The Company provides Shareholders with a Notices of Meeting matters such as the agenda, location and time of the meeting so that Shareholders can make arrangements to attend and speak to Company representatives. Notices of the available on the ASX platform under the code PCL or the Company website so that Investors who are not
6.3	currently Shareholders can also attend the meeting A listed entity should disclose the policies and processes it has in place to facilitate and encourage participation at meetings of security holders.
	Adopted – The Company has adopted a Shareholder Communication Policy which can be found on the Company's website at http://pancon.com.au/about-us/corporate-governance/ The Policy covers the Company's belief that general meetings are an effective means of communicating with Shareholders. The Company provides information in the Notice of Meeting that is presented in a clear, concise and effective manner. Meetings are held during business hours, at a central location convenient for the largest number of Investors to attend. Shareholders are encouraged to attend and take note of the Chairman's address as well as vote on the resolutions presented to the meeting. Upon completion of formal matters, the Chief Executive Officer provides attendees with an update of activities via a company presentation. This provides Investors with an opportunity to ask questions, express their views or just meet the Company representatives.
6.4	A listed entity should give security holders the option to receive communications from, and send communications to, the entity and its security registry electronically.
	Adopted – Security holders have the option of receiving communications from the Company and its Share Registry electronically. The Contact Us section of the Company's website <u>http://pancon.com.au/contact-us</u> provides an opportunity for security holders to send communications to the Company electronically. The website has been specifically designed so that it is user friendly on all devices from laptops to phones. Electronic communication is not only cost effective, it provides Investors with real time updates on the activities of the Company. The Company's website provides a tab where Stakeholders can join the Company's mailing list which will enable them to receive electronic communication each time the Company lodges an



	Advanced Share Registry and the Company review and monitor opportunities to increase the use of electronic communication with its Shareholders.
PRI	NCIPLE 7 – RECOGNISE AND MANAGE RISK
7.1	 The board of a listed entity should: (a) have a committee or committees to oversee risk, each of which: (1)has at least three members, a majority of whom are independent directors; and (2)is chaired by an independent director, and disclose: (3)the charter of the committee; (4)the members of the committee; and (5)as at the end of each reporting period, the number of times the committee met throughout the period and the individual attendances of the members at those meetings; or (b) if it does not have a risk committee or committees that satisfy (a) above, disclose that fact and the processes it employs for overseeing the entity's risk management framework.
	 Not Adopted - The full Board fulfils the role of the Risk Committee. The Board considers those matters that would ordinarily be the responsibility of a Risk Committee and no separate meetings were held as the Risk Committee during the year. The Company's Risk Management Policy (a summary of which can be found at http://pancon.com.au/about-us/corporate-governance/) is applied when reviewing and discussing risk management matters. In managing risk, it is the Company's practice to take advantage of potential opportunities while managing potential adverse effects. The Company's Risk Management Policy sets out the Company's risk management system and processes as well as the Company's Risk Profile. The Policy covers the following risk related points and is used as a means to assess the Company's risk management structure: The role of the Board and delegated responsibility – ultimate responsibility rests with the Board, however day to day management of risk is the responsibility of the CEO with the assistance of Senior Management The role of the CEO and accountabilities Authority of the CEO Risk Profile Audit Committee Charter Regular budgeting and financial reporting Clear limits and authorities for expenditure levels Procedures to assist with establishing and administering corporate governance systems and disclosure requirements Responsibility to Stakeholders
7.2	 Continuous improvement The board or a committee of the board should: (a) review the entity's risk management framework at least annually to satisfy itself that it continues to be sound; and (b) disclose, in relation to each reporting period, whether such a review has taken place.
	Adopted – The Board and Management assess risk as part of the ordinary course of business activities such as strategic planning, promotion, budgets, mergers and acquisitions, strategic partnerships, legislative changes and conducting business abroad. Each Board Meeting is used as a platform for the review and assessment of the Company's risk profile.
7.3	 A listed entity should disclose: (a) if it has an internal audit function, how the function is structured and what role it performs; or (b) if it does not have an internal audit function, that fact and the processes it employs for evaluating and continually improving the effectiveness of its risk management and internal control processes.

Corporate Governance Statement



	Adopted – The Company discloses that it does not have an internal audit function. The Company's risk management system is overseen by Management who ensure that the
	identification, monitoring and response of business risks. The Board reviews Management's assessment of the efficiency of the system and according to the Risk Management Policy is required to satisfy itself that Management has developed and implemented a sound system of risk management and internal control.
7.4	A listed entity should disclose whether it has any material exposure to economic, environmenta and social sustainability risks and, if it does, how it manages or intends to manage those risks.
	Adopted – The Company values economic, environmental and social sustainability in areas within which it operates.
	The Company has adopted a Corporate Governance Manual which sets outs the policies and procedures in place which apply to the Board, Management, Employees and the entire business. The policies and procedures are designed to assist in identifying relevant risks and having processes in place to mitigate if not eliminate the risk.
	 Economic sustainability refers to the ability of a listed entity to continue operating at a particular level of economic production over the long term. Environmental sustainability refers to the ability of a listed entity to continue operating ir a manner that does not compromise the health of the ecosystems in which it operates over the long term. Social sustainability is the ability of a listed entity to continue operating in a manner that
	meets accepted social norms and needs over the long term. Risks identified that may have a material effect on the Company include:
	 Oil price volatility as well as currency fluctuations in the Australian and United States dollars. The state of the oil and gas industry has been affected by the uncertainty in the oil price. Although the Company is not in production and there is not a material business risk in that regard, the Company's operations are affected due to reduced exploration budgets and reduced overall activity in the exploration sector; Currently all of Pancontinental's assets are managed by Joint Venture Operators who are responsible for the day to day operations of the permits. As such, regular review of the Joint Venture activities is crucial in safeguarding the assets of the Company. Technical and financial Executives review the work programmes and budgets in place to ensure compliance with approved documents. Updates on operational activities are provided by the Joint Venture partners on a regular basis and will include any environmenta operational issues if applicable;
	 Conducting business in applicable, Conducting business in foreign jurisdictions carries with it a risk of change in business legal, tax, accounting, political, environmental and technical practices for example, which may have a material effect on the Company. Pancontinental monitors joint venture partners working in those jurisdictions as well as local news developments to ensure that if a risk presents itself the Company is well equipped with sufficient time to decide on a course of action; The Company is committed to providing all Employees, Executives and Directors with a safe and productive work environment. There are environmental and location risks that the Company may face, however the Corporate Governance Manual and the procedures and policies within it should assist in assessing the best course of action to mitigate or eliminate the risk;
	 For expenditure that the Company has control of, it will endeavour to use sustainable and ethically sourced products that have little or no impact on the environment.



8.1	The board of a listed entity should:
	(a) have a remuneration committee which:
	(1)has at least three members, a majority of whom are independent directors; and
	(2) is chaired by an independent director,
	and disclose:
	(3)the charter of the committee;
	(4)the members of the committee; and
	(5)as at the end of each reporting period, the number of times the committee met througho the period and the individual attendances of the members at those meetings; or
	(b) if it does not have a remuneration committee, disclose that fact and the processes it emplo for setting the level and composition of remuneration for directors and senior executives and ensuring that such remuneration is appropriate and not excessive.
	Not Adopted – The full Board fulfils the role of the Remuneration Committee.
	The Board considers those matters that would ordinarily be the responsibility of a Remuneration Committee and no separate meetings were held as the Remuneration Committee during the year The Board has adopted a Remuneration Committee Charter which is disclosed on the Company website at <u>http://pancon.com.au/about-us/corporate-governance/</u> The Charter as well as the Company's Remuneration Policy is applied when convening to discuss Remuneration Committee matters.
	Emoluments of Directors and Senior Executives are set by reference to payments made by oth companies of a similar size and industry, and by reference to the skills and experience of t Directors and Executives. Details of the nature and amount of emoluments of each Director of t Company are disclosed annually in the Company's annual report.
	Should circumstances arise where the Board needs assistance on a remuneration matter, the Boa after requisite approval may engage a remuneration consultant to ensure the level of remuneration in the Company is appropriate for its size, level of activity and industry.
8.2	A listed entity should separately disclose its policies and practices regarding the remuneration non-executive directors and the remuneration of executive directors and other senior executive
	Adopted - The Company has adopted a Remuneration Committee Charter which can be found of the Company's website at <u>http://pancon.com.au/about-us/corporate-governance/</u> The Chart separately discloses the processes regarding the remuneration of Non-Executive Directors and the remuneration of Executive Directors and other Senior Executives.
	Executive Remuneration
	In considering the level of remuneration for Executives, the matters that are taken into account include:
	 Remuneration which motivates Executives to pursue the long term growth and success the Company within an appropriate control framework; A clear correlation between performance and remuneration;
	 Align the interests of key leadership with the long term interests of the Company Shareholder; and
	• Prohibit Executives from entering into transactions which limit the economic risk participating in unvested entitlement.
	Non-Executive Remuneration
	Matters of consideration include:
	 Fees paid to Non-Executive Directors are within the aggregate amount approved I Shareholders;
	 Non-Executive Directors to be remunerated by way of fees; Non-Executive Directors are not provided with retirement benefits other than statuto superannuation; and
	 Non-Executive Directors are not entitled to participate in equity-based remuneration schemes designed for Executives without due consideration and appropriate disclosure



8.3	A listed entity which has an equity-based remuneration scheme should:
	 (a) have a policy on whether participants are permitted to enter into transactions (whether through the use of derivatives or otherwise) which limit the economic risk of participating in the scheme; and
	(b) disclose that policy or a summary of it.
	Adopted - The Company has adopted a Policy for Trading in Company Securities which can be found on the Company's website at http://pancon.com.au/about-us/corporate-governance/
	Directors, Officers and Employees who wish to trade in Company securities must first have regard to the statutory provisions of the Corporations Act 2001 dealing with insider trading, in conjunction with the Company's Policy for Trading in Company Securities. The policy has been developed so that all Company employees and representatives are clear as to their obligations with regard to trading while in possession of insider information.

Statement of Comprehensive Income



YEAR ENDED 30 JUNE 2015	Notes	CONSOL 2015	2014
		\$	\$
OPERATING ACTIVITIES Depreciation and amortisation expenses Salaries, fees and benefits Audit fees	2, 6	(8,354) (1,021,183) (81,337)	(1,416) (724,368) (23,582)
Generative exploration expenditure and write off Annual report costs ASX fees Administration, accounting and secretarial fees	2	(40,492,415) (7,454) (36,144) (3,108)	(17,846,392) (7,770) (43,751) (2,432)
Insurance Legal fees Share registry costs Rent and outgoings Travel		(31,502) (10,023) (31,873) (194,908) (61,579)	(40,885) (49,073) (29,067) (119,661) (91,182)
Other revenues and expenses		(226,261)	(267,367)
TOTAL OPERATING ACTIVITIES		(42,206,141)	(19,246,946)
FINANCING ACTIVITIES Financing income Financing expense TOTAL FINANCING ACTIVITIES		328,058 (555) 327,503	1,090,608 (912,659) 177,949
PROFIT/(LOSS) BEFORE INCOME TAX		(41 979 629)	(10.068.007)
Income tax expense PROFIT/(LOSS) FOR THE PERIOD	3	(41,878,638) - (41,878,638)	(19,068,997) - (19,068,997)
OTHER COMPREHENSIVE INCOME/(LOSS) Other comprehensive income TOTAL OTHER COMPREHENSIVE INCOME/(LOSS)			
TOTAL COMPREHENSIVE INCOME/(LOSS) FOR THE PERIOD	10	(41,878,638)	(19,068,997)
Basic earnings per share (cents per share) Diluted earnings per share (cents per share)	15	(3.64) (3.64)	(1.66) (1.66)

The Statement of Comprehensive Income is to be read in conjunction with the Notes to the Financial Statements.



AT 30 JUNE 2015	Notes	CONSOL 2015	IDATED 2014
		\$	\$
CURRENT ASSETS Cash assets Trade and other receivables	4	1,345,837 51,839	9,665,484 45,055
TOTAL CURRENT ASSETS	4	1,397,676	9,710,539
NON CURRENT ACCETC			
NON-CURRENT ASSETS Property, plant and equipment Deferred exploration, evaluation and development costs	6 7	83,257 13,399,620	1,388 45,950,928
TOTAL NON-CURRENT ASSETS		13,482,877	45,952,316
TOTAL ASSETS		14,880,553	55,662,855
CURRENT LIABILITIES			
Trade and other payables TOTAL CURRENT LIABILITIES	8	<u> </u>	160,215 160,215
NON-CURRENT LIABILITIES			
Provision for employee entitlements		8,427	
TOTAL CURRENT LIABILITIES		8,427	-
TOTAL LIABILITIES		1,256,550	160,215
NET ASSETS		13,624,003	55,502,640
EQUITY			
Parent entity interest Contributed equity	9a	99,411,998	99,411,998
Reserves	10	154,000	345,179
Accumulated losses Total parent entity interest in equity	10	<u>(85,941,995)</u> 13,624,003	(44,254,537) 55,502,640
TOTAL EQUITY		13,624,003	55,502,640

The Statement of Financial Position is to be read in conjunction with the Notes to the Financial Statements.



AT 30 JUNE 2015

Consolidated	Share Capital	Retained Earnings	Option Reserve	Total Equity
	\$	\$	\$	\$
Balance at 1 July 2014	99,411,998	(44,254,537)	345,179	55,502,640
Profit or loss	-	(41,878,638)	-	(41,878,638)
Other comprehensive income/(loss)	-	-	-	-
Shares issued (net of costs)	-	-	-	-
Share options	-	191,180	(191,179)	1
Balance at 30 June 2015	99,411,998	(85,941,995)	154,000	13,624,003
Balance at 1 July 2013	99,411,998	(25,185,540)	345,179	74,571,637
Profit or loss	-	(19,068,997)	-	(19,068,997)
Other comprehensive income/(loss)	-	-	-	-
Shares issued (net of costs)	-	-	-	-
Share options	-	-	-	-
Balance at 30 June 2014	99,411,998	(44,254,537)	345,179	55,502,640

The above Statement of Changes in Equity is to be read in conjunction with the Notes to the Financial Statements.



Notes	CONSC 2015	CONSOLIDATED 2015 2014	
	\$	\$	
11(a)	(1,735,302) 948,392 (7,964,324) (8,751,234)	2,266,032 (25,090,575)	
	(90,509) (90,509)	-	
	249,959 - -	1,089,388 - -	
	249,959	1,089,388	
11(b)	(8,591,784) 9,665,484 272,137 1 345 837	33,821,848	
		2015 \$ (1,735,302) 948,392 (7,964,324) 11(a) (8,751,234) (90,509) (90,509) (90,509) (90,509) (90,509) (249,959 - - - 249,959 (8,591,784) 9,665,484 272,137	

The above Statement of Cash Flows is to be read in conjunction with the Notes to the Financial Statements.



1. SUMMARY OF SIGNIFICANT ACCOUNTING POLICIES

This financial report was authorised for issue by the Directors on 30 September 2015.

Statement of Compliance

The financial report is a general purpose financial report which has been prepared in accordance with Australian Accounting Standards ("AASBs"), including Australian interpretations adopted by the Australian Accounting Standards Board ('AASB') and the Corporations Act 2001. The consolidated financial report of the consolidated entity and company also complies with IFRSs and interpretations adopted by the International Accounting Standards Board.

Basis of preparation

The report has been prepared on the basis of historical costs and except where stated does not take into account changing money values or current valuation of non-current assets. The accounting policies adopted are consistent with those of the previous year. The following specific accounting policies have been consistently applied, unless otherwise stated.

(a) Income Tax

Income tax on the profit or loss for the year comprises current and deferred tax. Income tax is recognised in the income statement except to the extent that it relates to items recognised directly in equity, in which case it is recognised in equity.

Current tax is the expected tax payable on the taxable income for the year, and any adjustment to tax payable in respect of prior years.

Deferred tax is provided using the balance sheet liability method, providing for temporary difference between the carrying amounts of assets and liabilities for financial reporting purposes and the amounts used for taxation purposes. A deferred tax asset is recognised only to the extent that it is probable that future taxable profits will be available against which the asset can be utilised.

(b) Exploration Expenses

Exploration, evaluation and development costs are accumulated in respect of each separate area of interest. Such costs are carried forward where they are expected to be recouped through successful development and exploitation of the area of interest or alternatively, by its sale, or where activities in the area of interest have not yet reached a stage to allow a reasonable assessment regarding the existence of economically recoverable reserves.

(c) Principles of consolidation

The consolidated financial statements are those of the consolidated entity, comprising Pancontinental Oil & Gas NL (the parent entity) and all entities which Pancontinental Oil & Gas NL controlled from time to time during the year and at balance date.

Information from the financial statements of subsidiaries is included from the date the parent company obtains control until such time as control ceases. Where there is loss of control of a subsidiary, the consolidated financial statements include the results for the part of the reporting period during which the parent company has control.

All intercompany balances and transactions, including unrealised profits arising from intra-group transactions, have been eliminated in full.

(d) Foreign currencies

Translation of foreign currency transactions

Transactions in foreign currencies of entities within the consolidated entity are converted to local currency at the rate of exchange ruling at the date of the transaction.

Foreign currency monetary items that are outstanding at the reporting date (other than monetary items arising under foreign currency contracts where the exchange rate for that monetary item is fixed in the contract) are translated using the spot rate at the end of the financial year.

A monetary item arising under a foreign currency contract outstanding at the reporting date where the



exchange rate for the monetary item is fixed in the contract is translated at the exchange rate fixed in the contract.

All resulting exchange differences arising on settlement or re-statement are recognised as revenues and expenses for the financial year. Any gains or costs on entering a hedge are deferred and amortised over the life of the contract.

(e) Cash and cash equivalents

For the purposes of the Statement of Cash Flows, cash includes cash on hand and in banks, and money market investments readily convertible to cash within two working days, net of outstanding bank overdrafts.

Interest expense is charged as an expense as it accrues.

(f) Receivables

Trade receivables are recognised and carried at original invoice amount less a provision for any uncollectible debts. An estimate for doubtful debts is made when collection of the full amount is no longer probable. Bad debts are written-off as incurred.

Receivables from related parties are recognised and carried at the nominal amount due. Bills of exchange and promissory notes are measured at the lower of cost and net realisable value.

(g) Investments

Investments in controlled entities are carried in the company's financial statements at the lower of cost and recoverable amount.

(h) Recoverable Amount

The carrying amounts of non-current assets valued on the cost basis, other than exploration and evaluation expenditure carried forward are reviewed to determine whether they are in excess of their recoverable amount at reporting date. If the carrying amount of a non-current asset exceeds its recoverable amount, the asset is written down to the lower amount. The write down is expensed in the reporting period in which it occurs.

(i) Property, plant and equipment

Cost and valuation Property, plant and equipment is measured at cost.

Depreciation

Depreciation is provided on a diminishing value basis on all property, plant and equipment.

Major depreciation rates are:		
	2015	2014
Plant and equipment:	30%	30%

(j) Joint ventures

Interests in the joint venture operations are brought to account by including in the respective classifications, the share of individual assets employed and share of liabilities and expenses incurred.

In the company's financial statements, investments in joint venture operations were carried at the lower of cost and recoverable amount.

(k) Going concern

The Directors consider that the going concern basis for the consolidated entity is appropriate and recognise that additional funding is required to ensure the consolidated entity can continue its operations for the twelve month period from the date of this financial report and to fund the continued development of the consolidated entity's exploration assets. This basis has been determined after consideration of the following factors:

- The ability to issue additional share capital under the Corporations Act 2001, if required, by a share purchase plan, share placement or rights issue;
- The option of farming out all or part of the consolidated entity's exploration projects; and
- The ability, if required to dispose of interests in exploration and development assets.

Accordingly, the Directors believe that the consolidated entity will obtain sufficient cash inflows to enable it to



continue as a going concern and that it is appropriate to adopt that basis of accounting in the preparation of the financial statements.

(I) Payables

Liabilities for trade creditors and other amounts are carried at cost which is the fair value of the consideration to be paid in the future for goods and services received, whether or not billed to the consolidated entity.

Payables to related parties are carried at the principal amount.

Deferred cash settlements are recognised at the present value of the outstanding consideration payable on the acquisition of an asset discounted at prevailing commercial borrowing rates.

(m) Provisions

Provisions are recognised when the economic entity has a legal, equitable or constructive obligation to make a future sacrifice of economic benefits to other entities as a result of past transactions or other past events, it is probable that a future sacrifice of economic benefits will be required and a reliable estimate can be made of the amount of the obligation.

(n) Contributed equity

Issued and paid up capital is recognised at the fair value of the consideration received by the company.

Any transaction costs arising on the issue of ordinary shares are recognised directly in equity as a reduction of the share proceeds received.

(o) Revenue recognition

Revenue is recognised to the extent that it is probable that the economic benefits will flow to the entity and the revenue can be reliably measured. The following specific recognition criteria must also be met before revenue is recognised:

Rendering of Services

Where the contract outcome can be reliably measured, control of the right to be compensated for the services and the stage of completion can be reliably measured. Stage of completion is measured by reference to the labour hours incurred to date as a percentage of total estimated labour hours for each contract. Where the contract outcome cannot be reliably measured, revenue is recognised only to the extent that costs have been incurred.

Interest Revenue

Control of the right to receive the interest payment. Interest revenue is recognised as it accrues, taking into account the effective yield on the financial asset.

(p) Taxes

Tax-effect accounting is applied using the income statement liability method whereby income tax is regarded as an expense and is calculated on the accounting profit after allowing for permanent differences. To the extent timing differences occur between the time items are recognised in the financial statements and when items are taken into account in determining taxable income, the net related taxation benefit or liability, calculated at current rates, is disclosed as a future income tax benefit or a provision for deferred income tax. The net future income tax benefit relating to tax losses and timing differences is not carried forward as an asset unless the benefit is virtually certain of being realised.

Where assets are revalued no provision for potential capital gains tax has been made. *Goods and Services Tax (GST)*

Revenues, expenses and assets are recognised net of the amount of GST except:

- where the GST incurred on a purchase of goods and services is not recoverable from the taxation authority, in which case the GST is recognised as part of the cost of acquisition of the asset or as part of the expense item as applicable; and
- receivables and payables are stated with the amount of GST included.

The net amount of GST recoverable from, or payable to, the taxation authority is included as part of receivables or payables in the Statement of Financial Position. Cash flows are included in the Statement of Cash Flows on a gross basis and the GST component of cash flows arising from investing and financing activities, which is recoverable from, or payable to, the taxation authority, are classified as operating cash flows.



Commitments and contingencies are disclosed net of the amount of GST recoverable from, or payable to, the taxation authority.

(q) Employee benefits

Provision is made for employee benefits accumulated as a result of employees rendering services up to the reporting date. These benefits include wages and salaries, annual leave, sick leave and long service leave.

Liabilities arising in respect of wages and salaries, annual leave, sick leave and any other employee benefits expected to be settled within twelve months of the reporting date are measured at their nominal amounts based on remuneration rates which are expected to be paid when the liability is settled.

Employee benefit expenses and revenues arising in respect of the following categories:

- wages and salaries, non-monetary benefits, annual leave, long service leave, sick leave and other leave benefits; and
- other types of employee benefits

are charged against profits on a net basis in their respective categories.

(r) Earnings per share

Basic EPS is calculated as net profit attributable to members, adjusted to exclude costs of servicing equity (other than dividends) and preference share dividends, divided by the weighted average number of ordinary shares, adjusted for any bonus element.

Diluted EPS is calculated as net profit attributable to members, adjusted for:

- costs of servicing equity (other than dividends);
- the after tax effect of dividends and interest associated with dilutive potential ordinary shares that have been recognised as expenses; and
- other non-discretionary changes in revenues or expenses during the period that would result from the dilution of potential ordinary shares;

divided by the weighted average number of ordinary shares and dilutive potential ordinary shares, adjusted for any bonus element.

(s) Comparatives

Where necessary, comparatives have been reclassified and repositioned for consistency with current year disclosures.

(t) Financial Instruments

See financial instruments note for compliance notes with AASB 7, financial instruments: disclosures.

(u) New accounting standards and interpretations

The financial report is presented in Australian dollars which is the company's functional currency. A number of new standards, amendments to standards and interpretations are effective for the current annual report period; however, none have been applied in preparing these consolidated financial statements. The standards are not expected to have a material impact on the accounting policies or consolidated financial statements of the group.



2. DEPRECIATION AND WRITE OFF Notes	CONSOL 2015	IDATED 2014	
	\$	\$	
Expenses Depreciation of non-current assets: Office furniture and equipment Generative exploration and write off:	8,354	1,416	
Exploration, evaluation and development costs	40,492,415	17,846,392	
3. INCOME TAX	CONSOLIDATED		
	2015 \$	2014 \$	
(a) Income Tax (Benefit)/Expense			
The prima facie tax, using tax rates applicable in the country of operation, on profit and extraordinary items differs from the income tax provided in the financial statements as follows:			
Prima facie tax on profit from ordinary activities <i>Tax effect of permanent differences:</i> Other items (net)	(12,563,591) -	(5,721,273)	
Amount not brought to account as a carried forward future income tax benefit	12,563,591	5,721,273	
Income tax expense attributable to ordinary activities	-	-	

(b) Future Income Tax Benefit not taken into account

The potential future income tax benefit calculated at 30% in respect of:

Adjustments to carry forward tax losses	-	-
Tax Losses not brought to account	6,706,042	6,245,263
Total	6,706,042	6,245,263

This future income tax benefit will only be obtained if:

(a) future assessable income is derived of a nature and of an amount sufficient to enable the benefit to be realised;

- (b) the conditions for deductibility imposed by tax legislation continue to be complied with; and
- (c) no changes in tax legislation adversely affect the consolidated entity in realising the benefit.

The recognition and utilisation of losses is subject to the loss recoupment rules being satisfied.

4. RECEIVABLES (CURRENT)	CONSOLIDATED		
	2015	2014	
	\$	\$	
Sundry receivables	51,839	45,055	
Total	51,839	45,055	

(a) Terms and conditions

- (i) Trade debtors are non-interest bearing and generally on 30 day terms.
- (ii) Sundry debtors and other receivables are non-interest bearing and have repayment terms between 30 and 90 days.



5. INTERESTS IN SUBSIDIARIES

Name	Country of incorporation	Percentage of equity interest held by the consolidated entity		equity interest held by the consolidated		Investment
		2015	2014	2015	2014	
		%	%	\$	\$	
Euro Pacific Energy Pty Ltd Provision for diminution in value of	Australia	100	100	2	2	
investment Loan to Euro Pacific Energy Pty Ltd Provision for loss on loan to Euro Pacific Energy Pty Ltd				(2) (155,180) -	(2) (161,423) -	
Pancontinental Namibia Pty Ltd** Provision for diminution in value of	Australia	100	100	1	1	
investment Loan to Pancontinental Namibia Pty Ltd Provision for loss on loan to				(1) 4,511,137	(1) 5,009,288	
Pancontinental Namibia P/L				(47,150)	(12,479)	
Afrex Ltd * Provision for diminution in value of	Saint Lucia	100	100	10,584,107	10,584,107	
investment Loan to Afrex Ltd Provision for loss on loan to Afrex Ltd				(10,584,107) 6,681,913 (2,955,144)	(10,584,107) 7,263,753 (2,927,448)	
Starstrike Resources Ltd * Provision for diminution in value of	British Virgin	100	100	380,000	380,000	
investment Loan to Starstrike Resources Ltd Provision for loss on loan to Starstrike Resources Ltd	Islands			(380,000) 73,995 -	(380,000) 66,535 -	
Total				8,109,571	9,238,226	

*Indicates companies not audited by Rothsay Chartered Accountants.

**Australian entity audited by Rothsay, branch operation by Ernst & Young Namibia.

6. PROPERTY, PLANT AND EQUIPMENT	CONSOLIDAT 2015 20	
	\$	\$
Office equipment		
At cost	91,364	29,559
Less: Accumulated depreciation	(8,107)	(28,171)
Total written down amount	83,257	1,388
Reconciliations Reconciliations of the carrying amounts of property, plant and equipment Office equipment		
Carrying amount opening balance	1,388	2,804
Additions	90,980	
Write offs	(757)	-
Depreciation expense	(8,354)	(1,416)
Total written down amount	83,257	1,388

7. DEFERRED EXPLORATION, EVALUATION AND DEVELOPMENT COSTS

DEVELOPMENT COSTS	CONSOLIDATED		
	2015	2014	
	\$	\$	
Exploration, evaluation and development costs carried			
forward			
Pre-production:			
exploration and evaluation phases:			
Carrying amount at 1 July	45,950,928	38,938,195	
Expenditure & acquisitions during the year	8,661,655	25,080,520	
Exploration expenditure written off	(40,492,415)	(17,752,562)	
Exploration expenditure written off – direct to P&L	177,868	-	
Disposal of Australian assets	50,000	-	
Recovery and refunds of exploration expenditure *	(948,416)	(315,225)	
Carrying amount at 30 June	13,399,620	45,950,928	

The ultimate recoupment of costs carried forward for exploration and evaluation phases is dependent on the successful development and commercial exploitation or sale of the respective mining areas.

* For the year ended 30 June 2014, the credit relates to refunds of past expenditure, for the year ended 30 June 2015 the credit relates to refunds of joint venture contributions and reimbursement of past costs.

8. TRADE and OTHER PAYABLES (CURRENT)	CONSOLIDATED		
	2015	2014	
	\$	\$	
Trade creditors, accruals and provisions	1,248,123	160,215	
Total	1,248,123	160,215	

A portion of the amount shown above relates to a cash call from BG Group, some of which goes back to 2013. Pancontinental disputes the amount claimed and continues to defend its rights in this matter.

9. CONTRIBUTED EQUITY

-	2015 \$	2014 \$
(a) Issued and paid up capital		
Ordinary shares fully paid	99,411,998	99,411,998
Total	99,411,998	99,411,998

CONSOLIDATED

(b) Movements in shares on issue

	2015		2014		
	Number of shares	\$	Number of shares	\$	
Beginning of the financial year Issued during the year:	1,150,994,096	99,411,998	1,150,994,096	99,411,998	
 Placement (net of costs) 	-	-	-	-	
 Exercise of Options (net of costs) 	-	-	-	-	
End of the financial year	1,150,994,096	99,411,998	1,150,994,096	99,411,998	



10. RESERVES AND ACCUMULATED LOSSES	CONSOLI 2015 \$	DATED 2014 \$	
Reserves Beginning of the financial year	345,179	345,179	
Options expired	(191,179)	- 545,179	
End of the financial year	154,000	345,179	
Accumulated losses Beginning of the financial year Net loss attributable to members of Pancontinental Oil &	(44,254,537)	(25,185,540)	
Gas NL Share options expired	(41,878,638) 191,180	(19,068,997)	
Total available for appropriation	(85,941,995)	(44,254,537)	
End of the financial year	(85,941,995)	(44,254,537)	
(a) Reconciliation of the net loss after tax to the net cash fly	2015 \$ ows from operations	2014 \$	
(a) Reconciliation of the net loss after tax to the net cash flo	-		
Net loss	(41,878,638)	(19,068,997)	
Non-Cash Items, Non-Operating Items Depreciation of non-current assets Financing expense Financing income	8,354 555 (328,058)	1,416 912,659 (1,090,608)	
5			
(Increase)/decrease in trade and other receivables (Increase)/decrease in property, plant & equipment	(6,784) (81,869)	1,885,001 1,416	
development	32,551,308	(7,012,733)	
(Decrease)/increase in trade and other payables	- 1,087,908	38,949	
Other non-cash	(104,010)	(74,949)	
Net cash flow from operating activities	(8,751,234)	(24,407,846)	
Financing income Changes in assets and liabilities (Increase)/decrease in trade and other receivables (Increase)/decrease in property, plant & equipment (Increase)/decrease in exploration, evaluation & development (Increase)/decrease in interests in subsidiaries (Decrease)/increase in trade and other payables (Decrease)/increase in employee entitlements Other non-cash	32	(328,058) (6,784) (81,869) 2,551,308 - .,087,908 - (104,010)	
b) Reconciliation of cash			
Cash balance comprises: – cash assets	1,345,837	9,665,484	

 cash assets 	1,345,837	9,665,484
Closing cash balance	1,345,837	9,665,484



12. EXPENDITURE COMMITMENTS		DLIDATED
	2015	2014
	\$	\$
Capital expenditure commitments		
Estimated capital expenditure contracted for at reporting date, but not provided		
for, payable:		
not later than one year		242 710
– other	-	342,718
later than one year and not later than five years		
– other	-	14,892,810
later than five years		
Total	-	15,235,528

13. EMPLOYEE BENEFITS

Employee Share Scheme

Information with respect to the number of options under the employee share incentive scheme is as follows:

	2015		2014	
	Number of options	Weighted average exercise price	Number of options	Weighted average exercise price
Balance at beginning of year	5,000,000	0.12	5,000,000	0.12
– expired	(2,250,000)	0.13	-	-
Balance at end of year	2,750,000	0.12	5,000,000	0.12

Options held at the end of the reporting period

The following table summarises information about options held as at 30 June 2015. All options outstanding were issued to Directors.

			Weighted average
Number of options	Grant date	Expiry date	exercise price
2,750,000	30 Nov 12	29 Nov 16	0.1230

14. SUBSEQUENT EVENTS

There were no significant events after balance date.

15. EARNINGS PER SHARE	PER SHARE CONSOLIDATED			
	2015 2014			
	\$	\$		
The following reflects the income and share data used	in the calculations of basic a	and diluted earnings per		
share:				
Net profit	(41,878,638)	(19,068,997)		
Adjustments:				
Earnings used in calculating basic and diluted				
earnings per share	(41,878,638)	(19,068,997)		



	Number of shares	Number	of shares
Weighted average number of ordinary shares used in calculating basic earnings per share			
	1,150,994,096	1,150,99	4,096
Effect of dilutive securities: Share options	-		-
Adjusted weighted average number of ordinary shares used in calculating diluted earnings per share			
	1,150,994,096	1,150,99	4,096
16. AUDITORS' REMUNERATION		CONSOL	
		2015	2014
		\$	\$
Amounts received or due and receivable by Rothsay for:			
 an audit or review of the financial report of the entity and any other entity in the consolidated entity 		55,500 ¹	18,500
 other services in relation to the entity and any other entity in the consolidated entity 		-	-
Amounts received or due and receivable by Ernst and Young Namibia for:			
 an audit or review of the financial report of Pancontinental Namibia Pty Ltd other services in relation to the entity 		25,837 ²	5,082
,		81,337	23,582

 1 \$19,000 of the current year audit fee relates to the 2014 financial year. 2 \$15,198 of the current year audit fee relates to previous financial years.

17. DIRECTOR AND EXECUTIVE DISCLOSURES (a) Details of Specified Directors and Specified Executives

(i) Specified Directors	
Henry David Kennedy	Non-Executive Chairman
Roy Barry Rushworth	Executive Director, Chief Executive Officer
Ernest Anthony Myers	Executive Finance Director
Anthony Robert Frederick	
Maslin	Non-Executive Director
(ii) Specified Executives	
Vesna Petrovic	Company Secretary

Total remuneration for all Non-Executive Directors, last voted upon by Shareholders at the 2007 AGM, is not to exceed \$400,000 per annum and is set with reference to fees paid to other Non-Executive Directors of comparable companies.

Non-Executive and Executive Directors do not receive performance related remuneration but they are eligible to participate in Employee Option Schemes approved by Shareholders.

Directors do not receive any termination or retirement benefits.

(b) Remuneration of Specified Directors /Officers

	P Salary & Fees	rimary Cash Bonus	Non Monetary benefits	Super-	ployment Retirement benefits	Equity Options		
Specified								
Directors/Officers								
Henry David Kennedy								
2015	50,000	-	-	-	-	-	-	50,000
2014	50,000	-	-	-	-	-	-	50,000
Roy Barry Rushworth								
2015	643,750	-	-	-	-	-	-	643,750
2014	750,000	-	-	-	-	-	-	750,000
Ernest Anthony Myers								
2015	245,000	-	-	-	-	-	-	245,000
2014	48,000	-	-	-	-	-	-	48,000
Anthony Robert Freder	ick Maslin							
2015	48,000	-	-	-	-	-	-	48,000
2014	48,000	-	-	-	-	-	-	48,000
Vesna Petrovic	·							
2015	150,000	-	-	-	-	-	-	150,000
2014	-	-	-	-	-	-	-	-
Total Remuneration:		Director	s /Officers					
2015 1	L,136,750	-	-	-	-	-	-	1,136,750
2014	896,000	-	-	-	-	-	-	896,000

During the 2014 financial year, Mr Myers held a 50% interest in a consulting company which provided staff, accounting and administrative services to listed companies, including Pancontinental. Mr Myers was paid a salary from that company. The same company also paid the staff who provided company secretarial, accounting and administrative services to Pancontinental. In the 2015 financial year, the contract for services came to an end and Pancontinental sought the employment of individuals to fulfil the roles previously carried out by the consulting company.



(c) Remuneration options: Granted and vested during the year

There were no grants of remuneration options during the year.

(d) Option holdings of specified Directors and specified Executives

2015					
	Balance at beginning of period	Granted as Remuneration	Options Exercised/ (Expired)	Net Change Other	Balance at end of period
	1 July 2014				30 June 2015
Specified Directors					
Henry David Kennedy	1,250,000	-	(750,000)	-	500,000
Roy Barry Rushworth	2,500,000	-	(1,500,000)	-	1,000,000
Ernest Anthony Myers	750,000	-	-	-	750,000
Anthony Robert Frederick					
Maslin	500,000	-	-	-	500,000
Total	5,000,000	-	-	-	2,750,000

2014

	Balance at beginning of period	Granted as Remuneration	Options Exercised/ (Expired)	Net Change Other	Balance at end of period
	1 July 2013				30 June 2014
Specified Directors					
Henry David Kennedy	1,250,000	-	-	-	1,250,000
Roy Barry Rushworth	2,500,000	-	-	-	2,500,000
Ernest Anthony Myers	750,000	-	-	-	750,000
Anthony Robert Frederick					
Maslin	500,000	-	-	-	500,000
Total	5,000,000	-	-	-	5,000,000

(e) Shareholdings of Specified Directors and Specified Executives

2015 Ordinary Shares held in Pancontinental Oil & Gas NL	Balance 1 July 2014	Acquisitions (Disposals)	Balance 30 June 2015
Specified Directors			
Henry David Kennedy	141,351,602	-	141,351,602
Roy Barry Rushworth	36,835,610	-	36,835,610
Ernest Anthony Myers	400,715	-	400,715
Anthony Robert Frederick Maslin	14,583	-	14,583
Total	178,602,510	-	178,602,510
2014 Ordinary Shares held in Pancontinental Oil & Gas NL	Balance 1 July 2013	Acquisitions (Disposals)	Balance 30 June 2014
Specified Directors	1 July 2015	(Disposais)	
Henry David Kennedy	134,051,602	7,300,000	141,351,602
Roy Barry Rushworth	36,835,610	-	36,835,610
Ernest Anthony Myers	400,715	-	400,715
Anthony Robert Frederick Maslin	14,583	-	14,583
Total	171,302,510	7,300,000	178,602,510



18. SEGMENT INFORMATION

Segment accounting policies

The group has adopted AASB 8 *Operating Segments* which requires operating segments to be identified on the basis of internal reports about components of the group that are reviewed by the chief operating decision-maker in order to allocate resources to the segment and to assess its performance.

The Board of Pancontinental reviews internal reports prepared as consolidated financial statements and strategic decisions of the group are determined upon analysis of these internal reports. During the period the group operated predominately in one business segment, being the oil and gas sector. Accordingly, under the management approach outlined only one operating sector has been identified and no further disclosures are required in the notes to the consolidated financial statements.

19. FINANCIAL INSTRUMENTS

Financial risk management

Overview:

The company and group have exposure to the following risks from their use of financial instruments:

- (a) credit risk
- (b) liquidity risk
- (c) market risk

This note presents information about the company's and group's exposure to each of the above risks, their objectives, policies and processes for measuring and managing risk, and the management of capital.

The Board of Directors has overall responsibility for the establishment and oversight of the risk management framework. Management monitors and manages the financial risks relating to the operations of the group through regular reviews of the risks.

(a) Credit risk:

Credit risk is the risk of financial loss to the group if a customer or counterparty to a financial instrument fails to meet its contractual obligations. In this industry, it arises principally from the receivables of joint venture re-charges and recuperations of cost. For the group, it arises from receivables due from subsidiaries and recharges to joint venture partners.

(i) Trade and other receivables:

The group operates predominantly in the oil and gas exploration sector; it does not ordinarily have material trade receivables and is therefore not ordinarily exposed to credit risk in relation to trade receivables.

The company's and group's exposure to credit risk is influenced directly and indirectly by the individual characteristics of each joint venture.

(ii) Loans to subsidiaries:

The company has provided funding to its subsidiaries by way of loans. Based on Management's review of the subsidiaries net tangible asset position and cash flow projections, the current carrying value of the loans have been assessed to be fully recoverable. Repayment of these loans will occur through future business activities of each respective entity.



Exposure to credit risk

The carrying amount of the company's and group's financial assets represents the maximum credit exposure. The maximum exposure to credit risk at the reporting date was:

Consolidated		Carrying amount		
	Note	2015	2014	
		\$	\$	
Trade and other receivables	4	51,839	45,055	
Cash and cash equivalents		1,345,837	9,665,484	
Total		1,397,676	9,710,539	

Impairment losses:

None of the company's or group's receivables are past due at 30 June 2015, (2014: nil).

An impairment write down in respect of inter-group loans and shares was recognised during the current year from an analysis of the subsidiaries respective financial positions. The total impairment write down recognised through impairment of loans to subsidiaries and shares held in subsidiaries during the current period was \$62,367 (2014: \$8,978,003).

Whilst the loans were not payable at 30 June 2015 a provision for impairment based on the subsidiaries financial position was carried forward from previous periods. The balance of this provision may vary due to performance of a subsidiary in a given year.

(b) Liquidity risk:

Liquidity risk is the risk that the group will not be able to meet its financial obligations as they fall due. The group's approach to managing liquidity is to ensure, as far as possible, that it will always have sufficient liquidity to meet its liabilities when due, under both normal and stressed conditions, without incurring unacceptable losses or risking damage to the group's reputation.

The group manages liquidity risk by maintaining adequate cash reserves through continuously monitoring forecast and actual cash flows.

(c) Market risk:

Market risk is the risk that changes in market prices, such as foreign exchange rates, interest rates and equity prices will affect the group's income or the value of its holdings of financial instruments. The objective of market risk management is to manage and control market risk exposures within acceptable parameters, while optimising the return.

(i) Currency risk:

The group is from time to time exposed to currency risk on investments, and foreign currency denominated purchases in a currency other than the respective functional currencies of group entities, primarily the Australian dollar (AUD). The other material currency that these transactions are denominated in is the (USD).

The group has not entered into any derivative financial instruments to hedge such transactions and anticipated future receipts or payments that are denominated in a foreign currency.



Exposure to currency risk:

The group's exposure to foreign currency risk at balance date was as follows, based on notional amounts:

	30 June 2015			30 June 2014		
AUD	AUD	USD	Total	AUD	USD	Total
Cash & cash equivalents	1,052,933	292,904	1,345,837	7,036,895	2,628,589	9,665,484
Trade & other receivables	51,839	-	51,839	45,055	-	45,055
Trade and other payables	(1,256,550)	-	(1,256,550)	(160,215)	-	(160,215)
Net balance sheet exposure	(151,778)	292,904	141,126	6,921,735	2,628,589	9,550,324

The following significant exchange rates applied during the year:

	Average rate		Reporting date sp	ot rate
	2015	2014	2015	2014
AUD : USD	0.837	0.918	0.765	0.942

Sensitivity analysis:

A 10 percent strengthening of the Australian dollar against the USD at 30 June would have increased (decreased) equity and profit or loss by the amounts shown below. This analysis assumes that all other variables, in particular interest rates, remain constant. The analysis is performed on the same basis for 2014.

Effect in AUD	Consol	idated
	Equity	Profit or loss
30 June 2015		
10% strengthening	32,545	32,545
30 June 2014		
10% strengthening	64,610	64,610

A 10 percent weakening of the Australian dollar against the USD at 30 June would have had the equal but opposite effect on the above currencies to the amounts shown above, on the basis that all other variables remain constant.

The sensitivity analysis only had an effect on the equity or profit and loss of the company in relation to the USD bank account as the other bank transactions in foreign currencies are predominately guarantees for exploration expenditure and would not have an effect on the financial position of the company until their maturity date and only then, if the guarantee is to be extended and that extension is at a different AUD to USD rate.

Interest rate risk:

At balance date the group had exposure to interest rate risk, through its cash and equivalents held within financial institution.

	Consolidate Amo	
	30 June 2015	30 June 2014
Variable rate instruments		
Cash and cash equivalents	1,345,837	9,665,484



Fair value sensitivity analysis for fixed rate instruments:

The company and group do not account for any fixed rate financial assets at fair value through profit or loss. Therefore, a change in interest rates at reporting date would not affect profit or loss or equity.

Fair values:

The fair values of financial assets and liabilities, together with the carrying amounts shown in the balance sheet, are as follows:

Consolidated	30 Jur	ne 2015	30 June 2014		
	Carrying amount	Fair value	Carrying amount	Fair value	
Trade and other receivables	51,839	51,839	45,055	45,055	
Cash and cash equivalents	1,345,837	1,345,837	9,665,484	9,665,484	
Trade and other payables	(1,256,550)	(1,256,550)	(160,215)	(160,215)	
	141,126	141,126	9,550,324	9,550,324	

The basis for determining fair values is disclosed in note [1].

Capital Management:

The Board's policy is to maintain a strong capital base so as to maintain investor, creditor and market confidence and to sustain future development of the business. The Board of Directors monitors the return on capital, which the group defines as net operating income divided by total Shareholders' equity, excluding non-redeemable preference shares and minority interests.

	2015	2014
Equity attributable to Shareholders of the		
Company		
Minorities	-	-
Equity	13,624,003	55,502,640
Total assets	14,880,553	55,662,855
Equity ratio in %	91.56%	99.71%
Average equity	34,563,322	65,037,139
Net Profit	(41,878,638)	(19,068,997)
Return on Equity in %	(121.16)%	(29.32)%

There were no changes in the group's approach to capital management during the year.

Neither the company nor any of its subsidiaries are subject to externally imposed capital requirements.

20. RELATED PARTY

- (a) During the year the company paid fees to Resource Services International Limited, a company in which Mr Kennedy has a financial interest, for consulting services. The amount paid to was \$50,000 (2014: \$50,000). Refer note 17.
- (b) The company has effected Directors and Officers Liability Insurance.



21. PARENT INFORMATION

The Group has applied amendments to the Corporations Act (2001) which remove the requirement for the Group to lodge parent entity financial statements. Parent entity financial statements have been replaced by the specific parent entity disclosures below.

AT 30 JUNE 2015

AT 50 JUNE 2015	2015	2014
	\$	\$
	P	7
STATEMENT OF COMPREHENSIVE INCOME		
Profit/(Loss) for the period	(41,865,729)	(19,062,522)
TOTAL COMPREHENSIVE INCOME/(LOSS)		
	(41,865,729)	(19,062,522)
	2015	2014
	\$	\$
STATEMENT OF FINANCIAL POSITION		
Assets		
Current assets	1,389,518	8,884,363
TOTAL ASSETS	14,784,486	55,567,964
Liabilities		
Current liabilities	1,232,154	158,330
TOTAL LIABILITIES	1,240,581	158,330
For the		
Equity Contributed equity	99,411,998	99,411,998
Reserves	154,000	345,179
Accumulated losses	(86,022,093)	(44,347,543)
TOTAL EQUITY	13,543,905	55,409,634



In accordance with a resolution of the Directors of Pancontinental Oil & Gas NL, I state that:

- (1) In the opinion of the Directors:
 - (a) the financial statements and notes of the company and of the consolidated entity are in accordance with the Corporations Act 2001, including:
 - (i) giving a true and fair view of the company's and consolidated entity's financial position as at 30 June 2015 and of their performance for the year ended on that date; and
 - (ii) complying with Accounting Standards including International Financial Reporting Standards and Corporations Regulations 2001; and
 - (b) there are reasonable grounds to believe that the company will be able to pay its debts as and when they become due and payable.
- (2) This declaration has been made after receiving the declarations required to be made to the Directors in accordance with section 295A of the Corporations Act 2001 for the financial period ending 30 June 2015.

On behalf of the Board

Ernest Anthony Myers Director

Perth 30 September 2015



Level 1, Lincoln House, 4 Ventnor Avenue, West Perth WA 6005 P.O. Box 8716, Perth Business Centre WA 6849 Phone (08) 9486 7094 www.rothsayresources.com.au

INDEPENDENT AUDIT REPORT TO THE MEMBERS OF PANCONTINENTAL OIL & GAS NL

Report on the financial report

We have audited the accompanying financial report of Pancontinental Oil & Gas NL "(the Company") which comprises the balance sheet as at 30 June 2015 and the statement of comprehensive income, statement of changes in equity and statement of cash flows for the year ended on that date, a summary of significant accounting policies, other explanatory notes and the directors' declaration of the consolidated entity comprising the company and the entities it controlled at the year's end or from time to time during the year.

Directors' Responsibility for the Financial Report

The Directors of the Company are responsible for the preparation and true and fair presentation of the financial report in accordance with the Australian Accounting Standards (including the Australian Accounting Interpretations) and the *Corporations Act 2001*. This includes responsibility for the maintenance of adequate accounting records and internal controls that are designed to prevent and detect fraud and error, and for the accounting policies and accounting estimates inherent in the financial report. The Directors are also responsible for the remuneration disclosures contained in the directors' report.

Auditors' Responsibility

Our responsibility is to express an opinion on the financial report based on our audit. We conducted our audit in accordance with Australian Auditing Standards. These Auditing Standards require that we comply with relevant ethical requirements relating to audit engagements and plan and perform the audit to obtain reasonable assurance as to whether the financial report is free of material misstatement.

An audit involves performing procedures to obtain audit evidence about the amounts and disclosures in the financial report. The procedures selected depend on our judgement, including the assessment of the risks of material misstatement of the financial report, whether due to fraud or error. In making those risk assessments, we consider internal controls relevant to the entity's preparation and fair presentation of the financial report in order to design audit procedures that are appropriate to the circumstances, but not for the purpose of expressing an opinion on the effectiveness of the entity's internal controls. An audit also includes evaluating the appropriateness of accounting policies used and the reasonableness of accounting estimates made by the directors as well as evaluating the overall presentation of the financial report.

We believe that the audit evidence we have obtained is sufficient and appropriate to provide a basis for our audit opinion.

Independence

We are independent of the Company, and have met the independence requirements of Australian professional ethical requirements and the *Corporations Act 2001*.



Audit opinion

In our opinion the financial report of Pancontinental Oil & Gas NL is in accordance with the Corporations Act 2001, including:

- (i) giving a true and fair view of the consolidated entity's financial position as at 30 June 2015 and of a) their performance for the year ended on that date; and (ii) complying with Australian Accounting Standards (including the Australian Accounting Interpretations) and the Corporations Regulations 2001; and
- b) the consolidated financial report also complies with International Financial Reporting Standards as issued by the International Accounting Standards Board.

Report on the remuneration report

We have audited the remuneration report included in the directors' report for the year ended 30 June 2015. The directors of the Company are responsible for the preparation and presentation of the remuneration report in accordance with section 300A of the Corporations Act 2001. Our responsibility is to express an opinion on the remuneration report, based on our audit conducted in accordance with Australian Auditing Standards.

Audit opinion

In our opinion the remuneration report of Pancontinental Oil & Gas NL for the year ended 30 June 2015 complies with section 300A of the Corporations Act 2001.

Rothsay

Rolf Garda Partner

Dated 30 September 2015





Additional information required by the ASX Ltd and not shown elsewhere in this report is as follows. The information is current as at 30 September 2015.

(a) Distribution of equity securities

The number of shareholders, by size of holding, in each class of share are:

			Ordinary	v shares
			Number of holders	Number of shares
1	-	1,000	425	92,036
1,001	-	5,000	315	1,094,692
5,001	-	10,000	405	3,440,967
10,001	-	100,000	1,707	74,046,810
100,001		and over	1,030	1,072,319,591
			3,882	1,150,994,096
		r of shareholders holding less than a marketable nares are:	2,960	9,777,270

(b) Twenty largest shareholders

The names of the twenty largest holders of quoted shares are:

	Listed ordi	nary shares
	Number of	Percentage of
	shares	ordinary
1 SUNDOWNER INTERNATIONAL LTD	132,256,827	shares 11.49
		9.71
2 HSBC CUSTODY NOMINEES (AUSTRALIA) LIMITED	111,810,335	
3 CITICORP NOMINEES PTY LIMITED	63,971,635	5.56
4 J P MORGAN NOMINEES AUSTRALIA LIMITED	31,312,181	2.72
5 CM SKYE TRUSTEES LIMITED	26,277,940	2.28
6 FLOTECK CONSULTANTS LIMITED	20,000,000	1.74
7 COMSEC NOMINEES PTY LIMITED	17,882,279	1.55
8 FARJOY PTY LTD	12,500,000	1.09
9 RACT SUPER PTY LTD <rand a="" c="" fund="" super=""></rand>	10,000,000	0.87
10 JUSTIN NUFF PTY LTD <speedie a="" c="" fund="" super=""></speedie>	10,000,000	0.87
11 NATIONAL NOMINEES LIMITED	9,720,241	0.84
12 ROY BARRY RUSHWORTH	9,057,670	0.79
13 BNP PARIBAS NOMS PTY LTD <drp></drp>	9,054,127	0.79
14 BECK INVESTMENTS (QLD) PTY LTD <the a="" beck="" c="" family="" steven=""></the>	8,821,169	0.77
15 CRESCENT NOMINEES LIMITED	8,000,000	0.7
16 MRS JULIE ANNE HOUSTON	7,826,045	0.68
17 MR ROBERT ALBERT BOAS	7,525,000	0.65
18 EXOIL PTY LTD	7,500,000	0.65
	7,151,202	0.62
19 ABN AMRO CLEARING SYDNEY NOMINEES PTY LTD <custodian a="" c=""></custodian>	7,131,202	0.02
19ABN AMRO CLEARING SYDNEY NOMINEES PTY LTD <custodian a="" c="">20MRS STEPHANIE ELIZABETH BECK</custodian>	6,904,329	0.6



(c) Voting rights

All ordinary shares (whether fully paid or not) carry one vote per share without restriction.

(d) Substantial Shareholders

The details of	foubstaat	ial charobaldara a	are set out below:	Number of Shares
	Substant		are set out below.	
• Sund	owner Int	ernational Limited	d	132,256,827
(e) Permit S	Schedule			
Permits Interests	and	Licence	Permit reference	Interest
			Permit reference	Interest
Interests			Permit reference	Interest 40% offshore, 16% onshore



Level One, 10 Ord Street West Perth WA 6005 Telephone: +61 8 6363 7090 Facsimile: +61 8 6363 7099