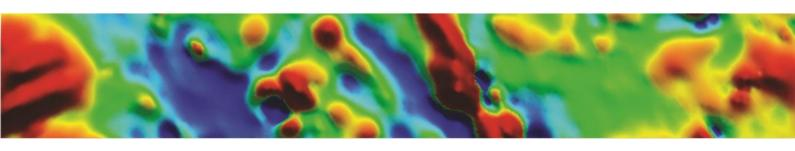


# **Annual Report**

# FINANCIAL YEAR ENDED 30 JUNE 2021



# **Magnetic Resources NL**

# **Table of Contents**

Corporate Directory	1
Review of Operations	2
Director's Report	17
Auditor's Independence Declaration	30
Corporate Governance Statement	32
Statement of Profit or Loss and Other Comprehensive income	43
Statement of Financial Position	44
Statement of Changes in Equity	45
Statement of Cash Flows	46
Notes to the Financial Statements	47
Directors' Declaration	68
ndependent Auditor's Report	69
Other Information	73

# **Corporate Directory**

#### **DIRECTORS**

#### ERIC LIM (B.Comm)

Non-Executive Chairman

#### **GEORGE SAKALIDIS (B.SC (Hons))**

Managing Director

#### **JULIEN SANDERSON (FCA)**

Non-Executive Director

#### **HIAN SIANG CHAN**

Non-Executive Director

#### **COMPANY SECRETARY**

BEN DONOVAN (B.Com (Hons), ACG(CS))

#### **REGISTERED OFFICE**

1<sup>st</sup> Floor 44A Kings Park Road West Perth WA 6005 Telephone (08) 9226 1777

#### **WEBSITE**

www.magres.com.au

#### FOR SHAREHOLDER INFORMATION CONTACT

#### SHARE REGISTRY

Security Transfer Registrars Pty Ltd 770 Canning Highway, Applecross WA 6153 Telephone (08) 9315 2333 Facsimile (08) 9315 2233

#### FOR INFORMATION ON THE COMPANY CONTACT

#### PRINCIPAL & REGISTERED OFFICE

1<sup>st</sup> Floor 44A Kings Park Road West Perth WA 6005 Telephone (08) 9226 1777

#### **BANKERS**

Bank of Western Australia Ltd Hay Street, West Perth WA 6005

#### **AUDITORS**

Elderton Audit Pty Ltd Chartered Accountants Level 2, 267 St Georges Tce, Perth WA 6000

#### STOCK EXCHANGE

Australian Securities Exchange (ASX)

#### **COMPANY CODE (quoted)**

MAU (Fully paid shares) MAUCA (Partly paid shares)

#### **ISSUED CAPITAL (as at August 2020)**

218,173,490 fully paid ordinary shares.

20,418,862 partly paid shares (\$0.20 unpaid).

3,000,000 options to acquire fully paid shares exercisable at \$0.377 on or by 31 December 2021

2,450,000 options to acquire fully paid shares exercisable at \$0.218 on or by 31 December 2021

4,900,000 options to acquire fully paid shares exercisable at \$1.515 on or by 31 December 2024

# **Review of Operations**

# **Projects Summary: Gold**

#### **Laverton Area**

Magnetic Resources NL has 261km<sup>2</sup> in the Laverton region comprising E38/3127 Hawks Nest, E37/3100 Mt Jumbo, E38/3205 Hawks Nest East, E38/3209 Mt Ajax, P38/4317–24 Mt Jumbo East, E39/2125, P39/6134-44 Little Well and P38/4346, P38/4379-84 Lady Julie (**Figure 1**). **Table 1** shows the exploration completed to date and recent/proposed exploration.

Table 1. Laverton region drilling summary.

Project/Tenements	Surface sampling completed	Drilling & ground magnetics completed	Proposed exploration
Hawks Nest	119 rock chips	1035 RC for 64,354m	4m composite Assays pending for 13 RC holes 1,470m
E38/3127, M38/1041		164 RAB holes for 1,814m	79 RC holes for 6.605m at HN5, HN5 West, HN6 and HN9
E38/3127, M38/1041	5405 soils	4 Diamond holes for 431m 2 AC holes for 66m 507km ground magnetics	Assays pending for 4 Diamond holes 431m
Lady Julie P38/4346, P38/4379-84, E38/3127	11 rock chips	290 RC for 20,176m 291 shallow RAB for 1,697m	4m composite assays pending for 27 RC holes 1,810m 45 RC holes for 4,462m
Mt Jumbo E38/3100, E38/3127	7 rock chips 67 lags	3 RC holes for 563m 2 DDH for 457m 143km ground magnetics	
Mt Jumbo East P38/4317–24	19 rock chips 131 lags	22 RC holes for 1,646m 229km ground magnetics	13 RC holes for 755m
Voutob D20/EE04	484 soils		
Kowtah P39/5594– 97, 5617	1 rock chip	186km ground magnetics	102 RAB holes

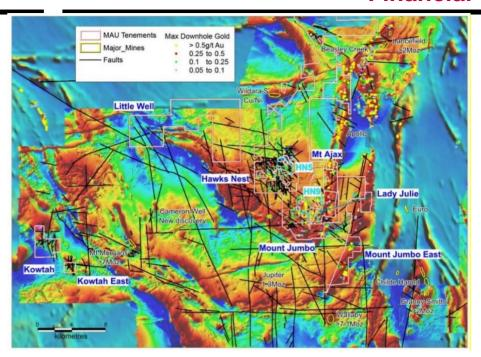


Figure 1. Hawks Nest, Hawks Nest East, Lady Julie, Little Well, Mt Ajax, Mt Jumbo, Mt Jumbo East and Kowtah projects, showing tenements, major shear zones, targets and gold deposits and historic workings.

#### HN5, HN6, HN9 (E38/3127 & M38/1041) and Lady Julie (P38/4346, P38/4379–4384)

The best-looking targets so far besides the 3km-long HN9 mineralisation, are Lady Julie North (4.6km long) and Lady Julie Central (1.5m long). At Lady Julie North 1 there are many mineralised intersections including a recent outstanding intersection of 38m at 3.6g/t Au from 32m including 16m at 5.6g/t from 54m in MLJRC162 and 13m at 1.37g/t Au from 3m in AJC01.

The amplitude of the soil anomaly contained the 38m at 3.6g/t is 50ppb. There are numerous other similar anomalies that have not been drilled tested adequately, within the 2km NS Lady Julie North1 Target shown in Figure 2 that contains the intersection of 38m at 3.6g/t that are very prospective for shallow gold mineralisation. In addition, a detailed soil sampling programme is being carried out directly north of the Lady Julie 1 area over a NS distance of 1.9km covering a 1.2 sq. km area shown in Figure 2 looking to define similar targets for drilling follow up. This zone between the two thrusts is very prospective and there are numerous untested NS workings within Lady Julie North 2 which have now been drilled with results awaited (Figure 2).

The recent 2D seismic survey combined with results from recent major drill programmes have led to the interpretation of 15.7km of gold targets in 10 areas within HN5, HN6, HN9 and Lady Julie areas as outlined in purple in Figure 2 and summarised in Table 2.

At HN5 West a 250m long soil gold anomaly with a maximum of 229ppb was tested for the first time and hole MHNRC1015 **intersected an impressive 4m at 62.5g/t gold from 52m**. This intersection is being followed up down dip and along strike with detailed drilling to attempt to extend this very high-grade intersection in an area previously undrilled.

At Lady Julie Central there are several high-grade intersections including 4m at 16.66g/t Au from 32m in MLJRC214, 8m at 9.23g/t Au from 24m in RFB226 and 4m at 8.36g/t Au from 18m in RFB206 (Figure 2). The Lady Julie Central gold target is now interpreted to trend to the NNE rather than NS. This enlarges the target potential size to 1.5km and further drilling of 16 RC holes is planned mainly as infill drilling.

Areas that were not previously tested have come up with new significant intersections at HN9 Thrust 3 and HN6 Thrust 2, with further drilling planned test these areas. There are 13 RC holes planned at HN9 Thrust 3 following up an intersection of 1m at 58.5g/t from 91m in MHNR61010 and 2 holes are planned at HN6 Thrust 2.

Other previously drilled areas include HN9 Thrust 2, which is positioned on Thrust 2. Interestingly, both the mineralised targets at HN9 and Lady Julie North appear to straddle two thrusts, with HN9 being a major 3km-long mineralised zone.

The eight thrust zones that come to surface continue to the north and south over an extensive 6km length and shallow RAB (shown in red outlines in Figure 2) and or soil geochemistry is being planned (shown in yellow outlines in Figure 2) to help outline any further anomalous gold areas worthy of follow up drilling.

Within the HN5, HN6, HN9 and Lady Julie areas there are many new shallow intersections (Fig 3 and Table 2) with a total of 1113 intersections (ranging from 1 to 19m) greater than 0.5g/t Au, which includes 471 greater than 1g/t Au, 170 greater than 2g/t Au, 88 greater than 3g/t Au and 57 greater than 4g/t Au.

A further 40 RC holes for 4,264m have assays pending. A new rig has already started with a programme of 110 RC holes for 10,310m (shown in yellow in Figure 2) following up the new assays reported on Lady Julie North 1, HN5 West and extending and infilling the HN9 mineralisation, which is designed to test and extend all ten targets shown in this release with the aim of ultimately converting to an Indicated Resource.

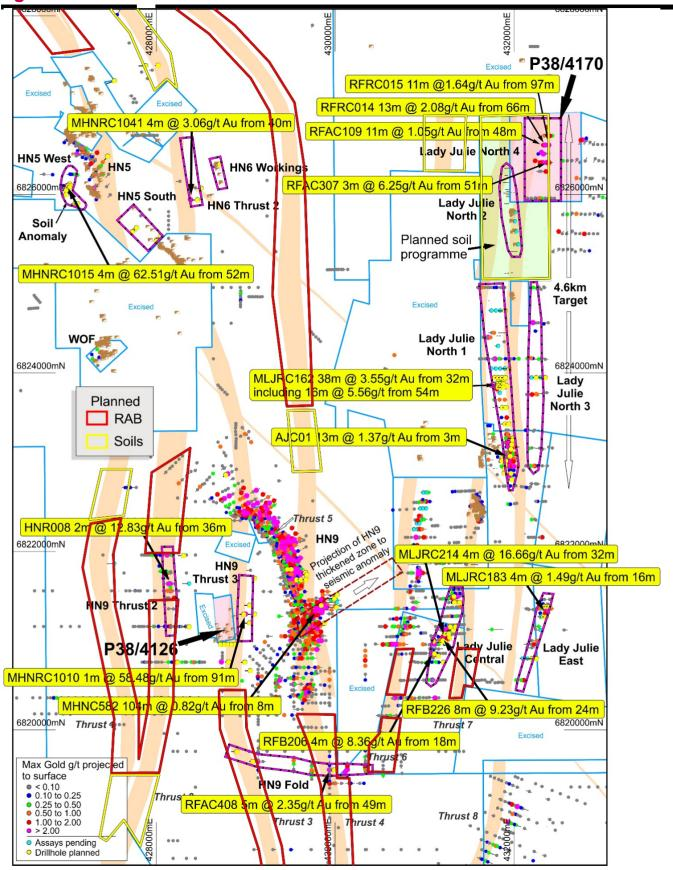


Figure 2. Gold intersection overview covering the HN5, HN6, HN9 and adjacent Lady Julie Projects showing ten additional gold targets shown in purple outlines covering 15.7km with highlighted intersections (yellow label) and two purchased tenements P38/4170 and P38/4126 (pink shade). Significant historical and Magnetic intercepts (max Au projected to surface) and 40 RC and 4 Diamond holes for 4,264m with assays pending in blue and planned 110 RC holes for 10,310m in yellow. Thrust soil sampling areas in yellow outlines and RAB shallow geochemical sampling red outlines.

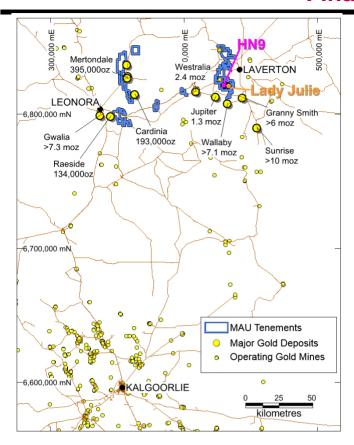


Figure 3. Location Map showing Hawks Nest and Lady Julie Projects near major gold mines

Table 2. Target Summary HN5, HN6, HN9 and Lady Julie

Target	Length km	Significant gold intersection	Description
Lady Julie North (1-4)	4.6	MLJRC162 38m @ 3.55g/t from 32m	Wide high-grade intersection with 50ppb soil anomaly. Two thrusts and workings and new lease P38/4170.
Lady Julie Central	1.5	MLJRC214 4m @ 16.66g/t from 32m	New NNE-trending gold zone with some excellent high-grade intersections.
Lady Julie East	1.7	MLJRC183 4m @ 1.49g/t from 16m	Southern extension of near-surface high-grade results
HN9 thickened zone	1.5	MHNRC582 104m @ 0.82g/t from 8m	Open1km to the NE. New holes planned.
HN9 fold	1.5	RFAC408 5m @ 2.35g/t from 49m	Unusual EW trend, part of large regional folding
HN9 Thrust 2	1.2	HNR008 2m @ 12.83g/t from 36m	Drilling extension of high-grade intersection planned.
HN9 Thrust 3	1.2	MHNRC1010 1m @ 58.48g/t from 91m	Drilling extension of new intersection and new lease P38/4126 with thrust.
HN5 West	0.3	MHNRC1015 4m @ 62.51g/t from 52m	Drilling of very high-grade intersection planned
HN5 South	0.7	No drilling to-date	NW extension of Eagles Nest workings
HN6 Thrust 2	1.5	MHNRC1041 1m @ 3.06g/t from 40m	Extension of intersection and initial testing of workings planned.
Total	15.7		

At Hawks Nest 5, 6, 9 and Lady Julie extensive drilling programmes have been completed. (Table 2), including 1,261 RC holes totaling 79,747m (average 63m depth) and 4 Diamond holes totaling 431m, 19141 2–5m composites and 9,476 1m splits. This release is mainly reporting on 2165 composite assays (2-5m) from 93 RC holes (MHNRC878,880,881,928,932-947,951,952,962,867,968,971-978,984-1009,1011,1014-1016, 1018-1028 and MLJRC135,162,209-211,216,217,226-293) totaling

8,598m, including deepening hole MLJRC162 from 50m to 80m and 315 1m splits. A further 40 RC and 4 Diamond holes for 4,264m have assays pending.

There are now at least four discernible mineralised lodes recognised that mostly dip shallowly around 20–30° to the east and plunge shallowly to the northeast within the Central Thickened zone. There are at least four stacked thickened lodes with some very thick gold intersections including 104m at 0.82g/t from 8m in MHNRC582 including 20m at 2.23g/t from 95m and 70m at 0.49g/t from 13m in MHNRC541. These multi-stacked thickened lodes show similarities with the adjacent Wallaby, Sunrise Dam and Jupiter major gold deposits. More results are pending for this area. is still open to the NE and more holes are planned heading towards the NE where a seismic thickened target is 1km away.

This Central Thickened Zone crosscuts the NNW-trending near-surface flat-dipping mineralisation and may represent a blowout zone at the intersection of the NNW shear zone with NE-trending porphyries and dolerites, where four separate shallow-dipping porphyry zones coalesce and thicken. The thickened central zone within HN9.

# Lady Julie North Target expanded to 4.6km with addition of P38/4170.

After our high-grade results at Lady Julie North with the best and most consistent shallow intersection to date at Lady Julie, with 38m at 3.6g/t gold from 32m including 16m at 5.6g/t from 54m in MLJRC162, a 100% interest in P38/4170 was purchased from Mining Equities (shown in pink in Figure 2) for \$67.500 in cash.

P38/4170 (80 hectares) has numerous significant gold intersections within a 700m length including, 13m at 2.08g/t from 66m in RFRC014, 11m at 1.05g/t from 48m in RFAC109, 11m at 1.64g/t from 97m in RFRC015, 3m at 6.25g/t from 51m in RFAC307 (Figure 3). Two NS thrust zones also pass through the western edge of this tenement and are the same ones that contain our 36m at 3.6g/t from 32m in Hole 162 in Lady Julie North 1, 2km to the south. This addition expands the prospective target length of the Lady Julie North targets to 4.6km in length.

In addition, a 100% interest in P38/4126 has been acquired from Roger Thomas Graham for \$55,000 cash. This tenement has been mainly used by prospectors looking for nuggets and it contains many historical workings that lie along a NS thrust zone, which is only 500m west of our HN9 deposit (Figure 2). We completed some drilling just to the east of this tenement and we were targeting the NS thrust that passes through P38/4126 at depth and we intersected a high-grade zone with1m at 58.5g/t from 91m in MHNRC1010.

The acquisition of P38/4170 provides good upside to the extensive 4.6km long Lady Julie North Target with many significant intersections present including 13m at 2.1g/t from 66m in RFRC014 and 11m at 1.6g/t from 97m, and the adjoining two NS thrusts which contain the intersection of 38m at 3.6g/t from 32m in MLJRC162. In addition, the acquisition of P38/4126 provides a near surface thrust zone that contains numerous workings and has a significant 1m at 58.5g/t intersection down dip.

# **Nickel-Cu-PGE Projects**

Four separate projects totaling 322sq.km including Benjabbering E70/5537, Trayning E70/5534, Goddard E70/5538 and Korrelocking ELA70/5771 (Figure 4) are held 100% by Magnetic Resources starting from 90km out to 150km northeast of Chalice Gold Mines Limited's Julimar Ni-Pd Discovery.

These projects were selected based on aeromagnetic interpretation after noting the structural setting of the Julimar complex and the Gonneville mineralised discrete magnetic mineralised Ni-Cu-PGE rich intrusion. The Julimar discovery in March 2020 has led to a massive pegging rush covering 30,000 sq. km. The Julimar Intrusive Complex flags the existence of a new and unexplored West Yilgarn Ni-Cu-PGE Province along the western margin of the Archean Yilgarn Craton.

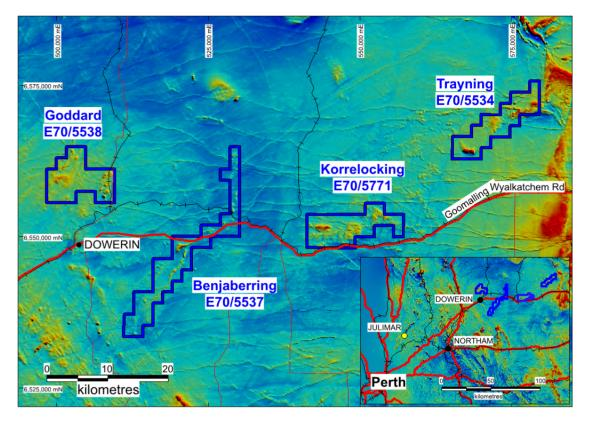


Figure 4. Coverage of Magnetics four projects NE of Julimar overlayed on the regional aeromagnetics

#### Benjabbering E70/5537

The 111sq. km Benjabbering Project has a large 25km long sinuous aeromagnetic pattern that trends in a NE and N direction and is very similar to the Julimar trends and structures as shown in Figure 5. Several thickened zones have been Identified (shown as circles in Figure 6), which represent possible feeder areas for potential Ni-Cu-PGE mineralisation.

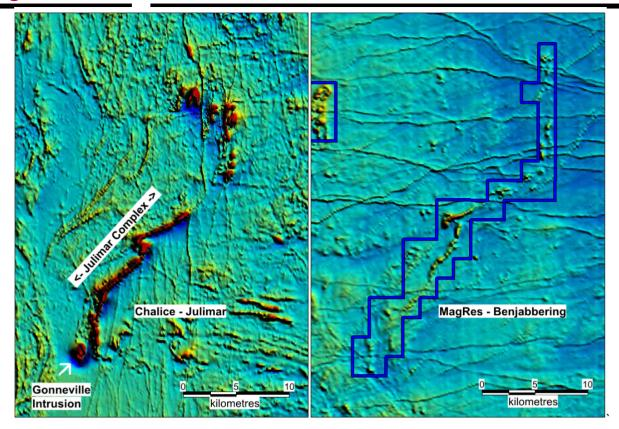


Figure 5. Regional Aeromagnetics comparing the Julimar intrusion held by Chalice and Magnetic's Benjabbering area. The length of the magnetic trends is around 25km in both areas.

These target areas will be followed up in the field with initial roadside drilling and subsequent more detailed AC drilling after access agreements with landowners are finalized.

The geology at Julimar comprises a 26km-long layered mafic-ultramafic sill which at its southern end (Gonneville) dips at 45°W with a flat northerly plunge. The main host at Gonneville is serpentinite, with only limited gabbro evident on the drill sections. Although the new Hartog area is to the north of the Gonneville magnetic intrusion and is expected to have less magnetic mafic rocks associated.

The bedrock geology at Benjabbering is mapped as comprising a series of granitic rocks ranging including biotite granite, and granodiorite plus more metamorphosed rocks such as banded and tonalitic gneiss. However, bedrock outcrops are sparse, most of the area being covered with Quaternary aeolian, alluvial and colluvial deposits overlying Tertiary sand and rare laterite. The sinuous aeromagnetics is interpreted to be caused by a mafic unit under cover.

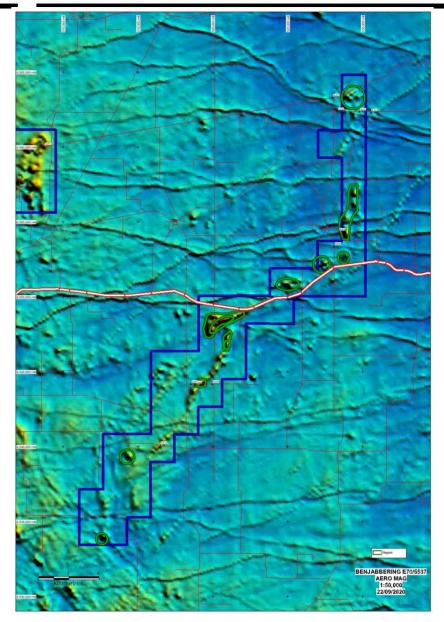


Figure 6. Benjabbering Project showing sinuous aeromagnetic trend with circled areas representing potential thickened zones and targets for Ni-Pd mineralisation

# **Trayning E70/5534**

The 68sq. km Trayning tenement (Figure 7) covers a broad series of NE-trending magnetic zones, which are crosscutting the NS Archean fabric further to the east.

In several locations there are linear features containing distinctive magnetic highs up to 2km in length representing possible ultramafic feeder zones prospective for Ni-Pd, where access is being sought for shallow drilling.

Most of the tenement is covered by Tertiary sandplain with rare pisolitic laterite remnants which in places is overlain by Quaternary colluvium.

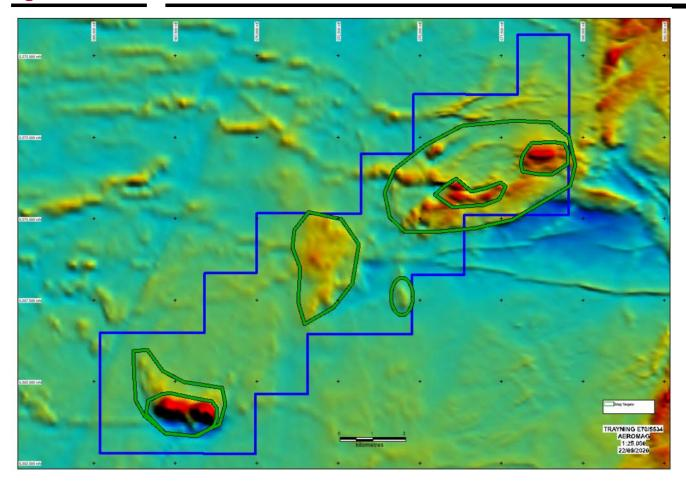


Figure 7. Trayning Project showing sinuous aeromagnetic trend with circled areas representing potential thickened zones and targets for Ni-Pd mineralisation

#### **Goddard E70/5538**

The 70sq. km Goddard tenement (Figure 8) contains a pronounced inverted U-shaped magnetic zone in the eastern part of the tenement, which could be a possible fold structure. Several circled areas will be initially tested with roadside drilling followed with more drilling after access agreements are finalized.

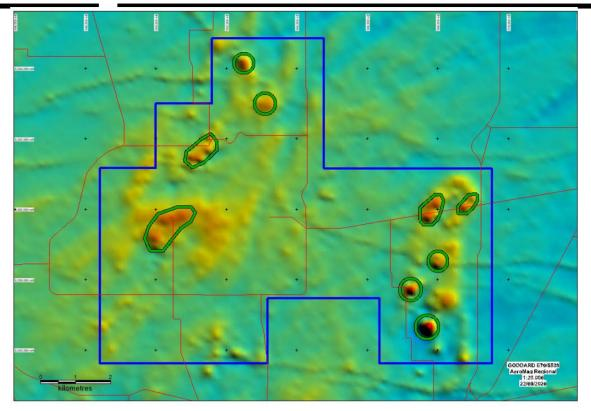


Figure 8. Goddard Project showing inverted U-shaped folded aeromagnetic trend with circled areas representing potential thickened zones and targets for Ni-Pd mineralisation

A series of circular Quaternary salt pans comprising lacustrine deposits of sand and clay occupies the central part of the tenement, associated with Lake Koombekine situated on the western margin of the licence. Very limited outcrops of granitic rocks occur, ranging from biotite granite to migmatite. The remainder of the tenement is covered with Quaternary colluvium and alluvium overlying Tertiary sand deposits.

#### **Korrelocking E70/5771**

The 73sq.km Korrelocking tenement (Figure 9) covers a pronounced 2km-long E-W trending magnetic anomaly, which may represent an ultramafic feeder zone prospective for NI-Pd. There are also numerous localized EW dykes located here. This 2km EW target may be exploiting reactivated older structures which may have influenced or controlled the intrusion of Julimar-type mafic-ultramafic bodies. Thus, there may be a structural relationship between some Proterozoic dykes and Julimar-type intrusions. This area is well traversed by roads and initial AC drilling is recommended over the road verges that are along the 2km long EW magnetic anomaly, which is under cover. The bedrock is mapped as scattered outcrops of adamellite and biotite granite overlain by Tertiary sandplain with isolated patches of lateritic gravel in turn overlain by Quaternary silt, sand and gravel derived from underlying and adjacent laterite and bedrock.

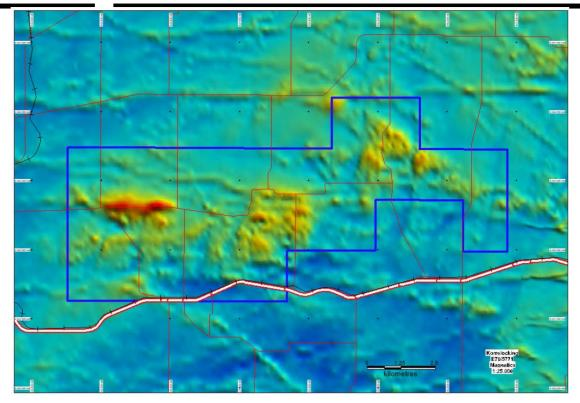


Figure 9. Korrelocking Project showing pronounced 2km long EW intrusive associated with numerous EW Proterozoic dykes and access via a number or roads

#### **Melita-Malcom Tenements**

A number of tenements 15km east of Leonora have been sold to Mt Malcom Mines NL. The first tranche tenements include P37/9204-7, P37/1331, P37/1367 and E37/1419 and have been sold for 1,000,000 Mt Malcom Mines shares and a 2% gross royalty. The second tranche tenements include P37/8905-12 are subject to confirmation of term and will then be sold for 1,000,000 shares and a 2% gross royalty.

# **Other Projects**

The Company actively reviews other projects and tenements for acquisition and development within the Leonora–Laverton region.

# **Projects Summary: Iron ore and Nickel**

Magnetic Resources still maintains an interest in potentially economic iron ore deposits (Figure 13). The current focus is on the Kauring, Mount Joy and Ragged Rock Projects.

The agreement includes further payments totalling \$1,000,000 and a sliding scale royalty with payments starting at \$0.25/t for a sale price of \$80.00/t or less, and thereafter, for every increase in the sale price of \$10.00/t the royalty rate will increase by \$0.25/t.

The Company also has a number of tenements located 90km northeast of the Julimar high-grade palladium- rich Ni-Cu-PGE sulphides at Julimar, 60km NE of Perth (Fig. 13).

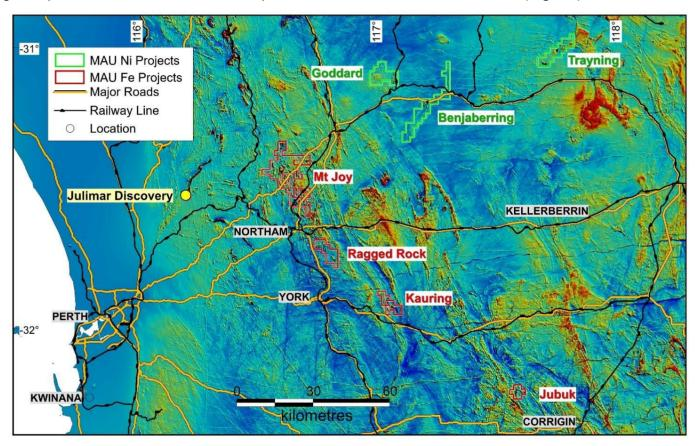


Figure 13. Magnetic Resources NL's Iron Ore and Nickel Projects

# Other Commodities (Magnetic 0%):

During the year Magnetic maintained an arrangement with Tungsten Holdings and retains a small royalty over gold rights at Lake Seabrook E70/2935 held entirely by Tungsten.

# **Directors Report**

Your directors present their report on the Company for the year ended 30 June 2021

#### **Directors**

The following persons were directors of Magnetic Resources NL ("Magnetic" or "the Company") during the whole of the year and up to the date of this report unless otherwise stated:

- Eric Lim
- George Sakalidis
- Julien Sanderson
- Hian Siang Chan (appointed 23 October 2020)

# **Principal Activities**

The principal activity of the Company during the year was to explore mineral tenements in Western Australia.

# **Results From Operations**

During the year the Company recorded an operating loss \$8,603,978 (2020: \$4,726,241).

#### **Dividends**

No amounts have been paid or declared by way of dividend by the Company since the end of the previous financial year and the Directors do not recommend the payment of any dividend.

# **Review of Operations**

A review of operations is covered elsewhere in this Annual Report.

# **Earnings Per Share**

Basic Loss per share for the financial period was 4.18 cents (2020: 2.32 cents). Diluted Loss per share in respect of both years ended 30 June 2021 and 30 June 2020 was the same as the Basic Loss per share.

#### **Financial Position**

The Company's cash position as at 30 June 2021 was \$6,993,607, an increase from the 30 June 2020 cash balance which was \$2,930,375. The Company' cash position is adequate to fund committed exploration expenditure.

# Significant Changes in State of Affairs

Other than what is reported in the director's report, there were no significant changes in the state of affairs of the Company during the financial period.

# Matters Subsequent to the End of the Financial Year

Subsequent to the year end, the Company announced it had purchased a 100% interest in P38/4170 from Mining Equities for \$67,500, and also purchased a 100% interest in P38/4126 from Roger Thomas Graham for \$55,000.

## **Likely Developments and Expected Results of Operations**

Likely developments in the operations of the Company and the expected results of those operations in future financial years have not been included in this report as the directors believe, on reasonable grounds, that the inclusion of such information would be likely to result in unreasonable prejudice to the Company.

#### **Environmental Issues**

The Company carries out exploration operations in Australia which are subject to environmental regulations under both Commonwealth and State legislation.

The Company's exploration manager is responsible for ensuring compliance with regulations. During or since the financial period there have been no known significant breaches of these regulations.

# Information on Directors and Company Secretary

#### Eric JH Lim

Mr Lim is currently a senior executive officer with Standard Chartered Bank and holds the position Head of Wholesale Banking Finance, Southeast Asia.

Prior to joining Standard Chartered, he has held positions with OCBC Bank, General Electric and a number of executive positions in the US and Asia Pacific region including Finance Director of GE Money Japan and Global Financial Planning and Analyst for GE Commercial Finance (Healthcare Financial Services). He has also had extensive audit experience with GE Corporate Audit leading a variety of engagements ranging from process to financial audits.

Eric is qualified with an MBA and a Bachelor of Accounting degree.

Mr Lim has a relevant interest in 8,132,794 ordinary fully paid shares and 2,400,000 options to acquire fully paid ordinary shares.

Mr Lim has not held any directorships in other listed companies during the last 3 years.

#### George Sakalidis

Mr Sakalidis is an exploration geophysicist with over 30 years' industry experience. His career has included extensive gold, diamond, base metals and mineral sands exploration. He has worked tirelessly building the gold assets of the company, since February 2016.

Mr Sakalidis has been involved in a numerous significant mineral discoveries, including the Three Rivers and Rose gold deposits, the Blackmans gold deposit, the Dongara Mineral Sands Deposits, the Boonanarring, Gingin South, Hyperion Mineral Sands Deposits in Western Australia and he was involved in the tenement application over the Silver Swan nickel deposit.

He was also involved with the tenement application for the recently discovered Monty Copper mineralisation adjacent to the Degrussa Copper deposit. He is a founding Director and is Managing Director of this company, Magnetic Resources NL (since listing on August 2006, resigned October 2014, reappointed 29 January 2016), Image Resources NL (since listing on July 2002 and resigned 29 May 2020), Meteoric Resources NL (since listing on 16 July 2004). Mr Sakalidis is also a founding director of ASX listed companies Emu NL and Potash West NL.

Mr Sakalidis has a relevant interest in 5,474,336 ordinary fully paid shares, 3,135,714 contributing shares and 4,650,000 options to acquire fully paid ordinary shares.

Throughout the past three years he has served as a director of the following listed companies:

- ▶ Image Resources NL appointed 2002, resigned 29 May 2020.
- ▶ Meteoric Resources NL appointed February 2004, resigned 29 November 2017

#### Julien Sanderson

Julien is a Chartered Accountant with more than 40 years' experience in banking, corporate, accounting, taxation, company secretarial practice and international and local corporate governance. Mr Sanderson's experience spans a range of private and public companies in a broad range of industries including mining and resources. Previously Mr Sanderson was Financial Controller and subsequently Manager Director and Company Secretary of ASX-listed Biron Corporation Limited and non-executive Chairman of Premier Gold NL and Corporate Finance Manager of Kia Ora Gold NL.

Mr Sanderson has a relevant interest in 405,000 ordinary fully paid shares, and 2,000,000 options to acquire fully paid ordinary shares.

Mr Sanderson has not held any directorships in other listed companies during the last 3 years.

#### Hian Siang Chan

Mr Chan is the founder, Executive Director and CEO of SP Chemicals Pte Ltd, a Singapore-based company that specializes in the production of chlor-alkali and petrochemicals in the Jiangsu Province, PRC, which has annual revenue of approx. A\$1.47 billion.

He is responsible for and instrumental in the establishment of SP Chemicals' Taixing plant in Jiangsu Province, PRC. Mr Chan is also an Executive Director of SP Chemicals parent company, Asiawide Holdings Pte Ltd.

He holds a Bachelor of Arts (Economics) degree from York University, Toronto, Canada and a Master of Business Administration from McGill University, Montreal, Canada.

Mr Chan has a relevant interest in 29,064,538 ordinary fully paid shares.

Mr Chan has not held any directorships in other listed companies during the last 3 years

#### Ben Donovan (Company Secretary)

Mr Donovan is a member of Chartered Secretaries Australia and provides corporate advisory, IPO and consultancy services to a number of companies.

Mr Donovan is currently a Director and Company Secretary of several ASX listed and public unlisted companies involved in the resources and technology industries, including one company currently developing a large magnetite project in Australia.

He has extensive experience in listing rules compliance and corporate governance, having served as a Senior Adviser at the Australian Securities Exchange (ASX) in Perth for nearly 3 years, including as a member of the ASX JORC Committee.

In addition, Mr Donovan has experience in the capital markets having raised capital and assisted numerous companies in achieving an initial listing on the ASX, as well as for a period of time, as a private client adviser at a boutique stock broking group.

Mr Donovan has a relevant interest in 60,000 contributing shares.

#### **Audit Committee**

The Company adopted a formal Audit charter last year. The following separately constituted Audit Committee meetings were held during the year:

	Eligible to Attend	Attended
George Sakalidis	2	2
Eric Lim	2	2
Julien Sanderson	2	2
Hian Siang Chan	1	1

#### **Remuneration Committee**

At the date of this report, the Remuneration Committee comprises the current board of directors. No remuneration committee meetings were held during the year as the board decided all matters.

# **Meetings of Directors**

During the financial year ended 30 June 2021, the following director meetings were held:

	Eligible to Attend	Attended
George Sakalidis	2	2
Eric Lim	2	2
Julien Sanderson	2	2
Hian Siang Chan	2	2

<sup>\*</sup>Excludes meetings held by circular resolution

# **Remuneration Report (Audited)**

Names and positions held of key management personnel (KMP), defined by the Australian Accounting Standards as being ("those people having authority and responsibility for planning, directing, and controlling the activities of an entity, either directly or indirectly. This includes an entity's directors") in office at any time during the financial year were:

Key Management	Position
Person	
Eric Lim	Non-Executive Chairman
George Sakalidis	Managing Director
Julien Sanderson	Non-Executive Director
Hian Siang Chan	Non-Executive Director

The Company's policy for determining the nature and amount of emoluments of key management personnel is set out below.

#### Key Management Personnel Remuneration (KMP) and Incentive Policies

Given the size of the Company, all board members form the Remuneration Committee ("committee"). The mandate of the Committee is to consider appropriate and competitive remuneration and incentive policies (including basis for paying and the quantum of any bonuses) for key management personnel and others as considered appropriate to be singled out for special attention, which:

- motivates them to contribute to the growth and success of the Company within an appropriate control framework;
- aligns the interests of key leadership with the interests of the Company's shareholders;
- are paid within any limits imposed by the Constitution and make recommendations to the Board with respect to the need for increases to any such amount at the Company's annual general meeting; and
- in the case of directors, only permits participation in equity-based remuneration schemes after appropriate disclosure to, due consideration by and with the approval of the Company's shareholders.

#### Non-Executive Directors

- The committee is to ensure that non-executive directors are not provided with retirement benefits other than statutory superannuation entitlements.
- To the extent that the Company adopts a remuneration structure for its non-executive directors other than in the form of cash and superannuation, disclosure shall be made to stakeholders and approvals obtained as required by law and the ASX listing rules.

#### Incentive Plans and Benefits Programs

The committee is to:

- review and make recommendations concerning long-term incentive compensation plans, including the use of equity-based plans. Except as otherwise delegated by the Board, the committee will act on behalf of the Board to administer equity-based and employee benefit plans, and as such will discharge any responsibilities under those plans, including making and authorising grants, in accordance with the terms of those plans;
- ensure that, where practicable, incentive plans are designed around appropriate and realistic performance targets that measure relative performance and provide remuneration when they are achieved; and
- review and, if necessary, improve any existing benefit programs established for employees.

#### Retirement and Superannuation Payments

Prescribed benefits were provided by the Company to all directors by way of superannuation contributions to externally managed complying superannuation funds during the year. These benefits were paid as superannuation contributions to satisfy (at least) the requirements of the Superannuation Contribution Guarantee Act and in satisfaction of any salary sacrifice requests. All contributions were made to accumulation type funds selected by the director and accordingly actuarial assessments were not required.

#### Relationship between Company Performance and Remuneration

There is no relationship between the financial performance of the Company for the current or previous financial year and the remuneration of the key management personnel. Remuneration is set having regard to market conditions and encourage the continual services of key management personnel.

#### Use of Remuneration Consultants

The Company did not employ the services of any remuneration consultant during the financial year ended 30 June 2021.

# Key Management Personnel Remuneration for 30 June 2021

Key Management Personnel	Short-term benefits Fees & contractual payments (\$)	Post-employment benefits Statutory superannuation (\$)	Cash settled share based payments (\$)	Equity settled Share Based Payments (\$)	Total (\$)
Eric Lim	46,575	-	-	429,300	475,875
George Sakalidis	270,005	25,650	-	848,019	1,143,674
Julien Sanderson	47,150	4425	-	422,246	473,821
Hian Siang Chan	28,521				28,521
Total	392,251	30,075		1,699,565	2,121,891

# Key Management Personnel Remuneration for 30 June 2020

Key Management Personnel	Short-term benefits Fees & contractual payments (\$)	Post-employment benefits Statutory superannuation (\$)	Cash settled share based payments (\$)	Equity settled Share Based Payments (\$)	Total (\$)
Eric Lim	46,000	-	-	0	46000
George Sakalidis	234,577	22,285	-		256,862
Julien Sanderson	46,000	4,370	-		50,370
Total	326,577	26,655	-		353,232

#### Securities Received that are Not Performance-Related.

No members of KMP are entitled to receive securities that are not performance-based as part of their remuneration package.

#### Employment Details of Members of Key Management Personnel

Key Management Personnel	Position held as at	Contract details	Proportion of 2020 / 2021 Remuneration related to performance (other than options issued)		Proportion of 2020/ 2019 Remuneration not related to
	30 June 2020 and any changes during the year	Continuation and Termination	Non-cash salary based incentives	Shares / units	performance (Fixed salary/fees)
Eric Lim	Non-Executive Director	No fixed term	-	-	100%
George Sakalidis	Managing Director	No fixed term 2 months' notice required to terminate	-	-	100%
Julien Sanderson	Non-Executive Director	No fixed term	-	-	100%
Hian Siang Chan	Non-Executive Director	No fixed term	-	-	100%

The employment terms and conditions of all KMP are formalised in contracts of employment.

#### Options held by Key Management Personnel

All options were issued by Magnetic Resources NL and entitle the holder to one ordinary share in Magnetic Resources NL for each option exercised. There has not been any alteration to the terms or conditions of any grants since grant date.

The number of options over fully paid ordinary shares in the Company held at the beginning and end of the year and movements during the financial year by key management personnel and/or their related entities are set out below( Details of the Share Based Payments made during the year are referred to in note 21):

#### 30 June 2021:

Name	Balance at the beginning	Grant Details			Exercised during the year		Lapsed	Other changes during	Balance at the end of the
	of the year	Issue Date	No.	Value \$	No.	Value \$	No.	the year	year
Eric Lim	1,500,000	-	900,000	-	-	-	-	-	2,400,000
George Sakalidis	3,000,000	-	1,800,000	-	150,000	32,700	-	-	4,650,000
Julien Sanderson	1,200,000	-	900,000	1	100,000	21,800	-	-	2,000,000
Hian Siang Chan	-	-	-	-	-	-	-	-	-
Total	5,700,000	-	3,600,000-	-	250,000	-	-	-	9,050,000

#### Shares held by Key Management Personnel

The number of shares and partly-paid contributing shares (on which \$0.20 is payable to convert those partly-paid shares to fully paid shares) in the Company held at the beginning and end of the year and net movements during the financial year by key management personnel and/or their related entities are set out below:

#### 30 June 2021:

Name	Balance at the start of the year	Granted as Remuneration during the Year	Issued on exercise of Options during the Year	Other Changes during the Year	Balance at the end of the year
Eric Lim Ordinary shares Contributing shares	8,132,794	-	-	-	8,132,794 -
George Sakalidis Ordinary shares Contributing shares	5,292,808 3,135,714	-	150,000	31,528	5,474,336 3,135,714
Julien Sanderson Ordinary shares Contributing shares	355,000		100,000	(50,000)	405,000
Hian Siang Chan Ordinary shares Contributing shares	29,064,538				29,064,538
Total Ordinary shares Total Contributing shares	42,845,140 3,135,714		250,000	(18,472)	43,076,668 3,135,714

#### **Consultant Agreements**

On 10 August 2016, the Company entered into an employment agreement with Mr Sakalidis for his services as an executive director effective 7 February 2016. The key terms of the agreement are for Mr Sakalidis to work an average of 95 hours per month at an hourly rate of \$155 per hour performing the normal duties associated with an executive director of an ASX listed company. Mr Sakalidis is also entitled to participate in any short and long term incentive plans, and normal leave entitlements. Either party may give 2 months notice of their intention to terminate the agreement, or immediately if Mr Sakalidis commits any serious misconduct or if removed by shareholders. On 11 April 2017, the Board agreed to amend the title held by Mr Sakalidis to Managing Director with no change to the terms of his contract. On 27 May 2019, the Company agreed to revise Mr Sakalidis' hourly rate to \$178.25 per hour. On 25 May 2021, the Company agreed to revise Mr Sakalidis' hourly rate to \$204.99 per hour.

Mr Donovan is engaged by the Company as Company Secretary. Mr Donovan is employed on an agreed annual fee with additional hours paid at market rates. Each party can terminate the agreement with 4 months notice.

Mr Lim, Mr Sanderson and Mr Chan have entered into a director's contract where they are paid \$46,000 per annum. On 25 May 2021, the Company agreed to revise the annual payment to \$52,900 per annum.

#### Guaranteed Rate Increases

There are no guaranteed rate increases fixed in the contracts of any of the key management personnel.

#### Other Equity -related KMP Transactions

There have been no other transactions involving equity instruments apart from those described in the tables above relating to options, rights and shareholdings.

#### Other Transactions with KMP and / or their Related Parties

There have been no other transactions conducted between the Company and KMP or their related parties, that were conducted other than in accordance with normal employee, customer or supplier relationships on terms no more favourable than those reasonably expected under arm's length dealings with unrelated persons. involving equity instruments apart from those described in the tables in the tables above relating to options, rights and shareholdings.

#### Directors' Interests

The relevant interest of each director in the shares and options over such instruments issued by the Company as notified by the directors to the Australian Securities Exchange in accordance with Section205G(1) of the Corporations Act 2001 at the date of this report is as follows:

	Fully Paid Ordinary Shares	Partly-paid Contributing Shares	Options to Acquire Fully Paid Ordinary Shares
Eric Lim	8,132,794	-	2,400,000
George Sakalidis	5,474,336	3,135,714	4,650,000
Julien Sanderson	405,000	-	2,000,000
Hian Siang Chan	29,064,538		
Total	43,076,668	3,135,714	9,050,000

# **Share Options Granted to Directors And Officers**

No options have been issued to directors or officers during or since the end of the financial year other than those noted above.

#### **END OF AUDITED SECTION**

# **Employees**

At 30 June 2021, aside from directors who are for tax purposes treated as employees, the Company's only other employees were part-time or casual staff. The same position prevailed at 30 June 2020.

# **Corporate Structure**

Magnetic is a no liability company incorporated and domiciled in Australia.

# **Access to Independent Advice**

Each director has the right, so long as he is acting reasonably in the interests of the Company and in the discharge of his duties as a director, to seek independent professional advice and recover the reasonable costs thereof from the Company.

The advice shall only be sought after consultation about the matter with the chairman (where it is reasonable that the chairman be consulted) or, if it is the chairman that wishes to seek the advice or it is unreasonable that he be consulted, another director (if that be reasonable).

The advice is to be made immediately available to all Board members other than to a director against whom privilege is claimed.

#### Indemnification And Insurance Of Directors And Officers

The Company has entered into agreements indemnifying, to the extent permitted by law, all the directors and officers of the Company against all losses or liabilities incurred by each director and officer in their capacity as directors and officers of the Company. During the year an amount of \$21,285 (2020: \$18,906) was incurred in insurance premiums for this purpose.

## **Options**

As at the date of this report there are the following unquoted options over unissued ordinary shares in the Company:

- 3,000,000 options to acquire fully paid shares exercisable at \$0.377 on or by 31 December 2021;
- 2,450,000 options to acquire fully paid shares exercisable at \$0.218 on or by 31 December 2021
- 4,900,000 options to acquire fully paid shares exercisable at \$1.515 on or by 31 December 2024

Option holders do not have any rights to participate in any issues of shares or other interests of the company or any other entity. There have been no options granted over unissued shares or interests of any controlled entity within the Group during or since the end of the reporting period.

For details of options issued to directors and executives as remuneration, refer to the remuneration report. During the year ended 30 June 2021, 250,000 shares were issued on the exercise of options granted.

No person entitled to exercise the option had or has any right by virtue of the option to participate in any share issue of any other body corporate.

#### **Non-audit Services**

During the year Elderton Audit Pty Ltd, the Company's auditor, did not perform any services other than their audit services.

In the event that non-audit services are provided by Elderton Audit Pty Ltd, the Board has established certain procedures to ensure that the provision of non-audit services are compatible with, and do not compromise, the auditor independence requirements of the Corporations Act 2001. These procedures include:

- all non-audit services are reviewed and approved by the audit committee prior to commencement to ensure they do not adversely affect the integrity and objectivity of the audit; and
- the nature of the service provided does not compromise the general principles relating to auditor independence in accordance with *APES 110: Code of Ethics for Professional Accountants* set by the Accounting Professional and Ethical Standards Board.

# Auditor's Independence Declaration

A copy of the auditor's independence declaration as required under section 307C of the *Corporations Act 2001* is set out in this annual report.

Signed in accordance with a resolution of the directors

SIGNED

**GEORGE SAKALIDIS** 

MANAGINGDIRECTOR

George Sapalidis

Perth

30 September 2021



#### **Auditor's Independence Declaration**

To those charged with governance of Magnetic Resources NL

As auditor for the audit of Magnetic Resources NL for the year ended 30 June 2021, I declare that, to the best of my knowledge and belief, there have been:

- no contraventions of the independence requirements of the Corporations Act 2001 in relation to the audit;
- no contraventions of any applicable code of professional conduct in relation to the audit.

Elderton Audit Pty Ltd Elderton Audit Pty Ltd

Rafay Nabeel Audit Director

Perth

30 September 2021

# **Corporate Governance Statement**

Magnetic Resources NL ("Company") has made it a priority to adopt systems of control and accountability as the basis for the administration of corporate governance. These policies and procedures are summarised in this statement. Commensurate with the spirit of the ASX Corporate Governance Council's Corporate Governance Principles and Recommendations ("Principles & Recommendations") fourth edition, the Company has followed each recommendation where the Board has considered the recommendation to be an appropriate benchmark for its corporate governance practices. Where the Company's corporate governance practices follow a recommendation, the Board has made appropriate statements reporting on the adoption of the recommendation. Where, after due consideration, the Company's corporate governance practices depart from a recommendation, the Board has offered full disclosure and reason for the adoption of its own practice, in compliance with the "if not, why not" regime.

#### **Disclosure of Corporate Governance Practices**

#### **Summary Statement**

Recommendation 1.1   Recommendation 4.2   Recommendation 1.2   Recommendation 5.1   Recommendation 1.3   Recommendation 5.1   Recommendation 1.4   Recommendation 5.2   Recommendation 1.5   Recommendation 5.3   Recommendation 1.6   Recommendation 6.1   Recommendation 1.7   Recommendation 6.2   Recommendation 2.1   Recommendation 6.3   Recommendation 2.2   Recommendation 6.4   Recommendation 2.5   Recommendation 2.5   Recommendation 7.1   Recommendation 2.5   Recommendation 3.1   Recommendation 3.1   Recommendation 3.2   Recommendation 3.3   Recommendation 3.4   Recommendation 3.4   Recommendation 3.5   Recommendation 3.6   Recommendation 3.7   Recommendation 3.8   Recommendation 3.9   Recommend	-	401/			4.01/	
Recommendation 1.1   Recommendation 4.2   Recommendation 1.2   Recommendation 4.3   Recommendation 1.3   Recommendation 5.1   Recommendation 1.4   Recommendation 5.2   Recommendation 1.5   Recommendation 5.3   Recommendation 1.6   Recommendation 6.1   Recommendation 1.7   Recommendation 6.2   Recommendation 2.1   Recommendation 6.3   Recommendation 2.2   Recommendation 6.4   Recommendation 2.3   Recommendation 6.5   Recommendation 2.4   Recommendation 7.1   Recommendation 7.2   Recommendation 2.5   Recommendation 7.3   Recommendation 3.1   Recommendation 7.4   Recommendation 3.2   Recommendation 8.1   Recommendation 8.2   Recommendation 8.2   Recommendation 8.3   Recommendation 8.4   Recommendation 8.3   Recommendation 8.4   Recommendation 8.4   Recommendation 8.4   Recommendation 8.3   Recommendation 8.4   Recommendation 8.5   Recommendation 8.4   Recommendation 8.5   Recommendation 8.5   Recommendation 8.7   Recommend		ASX	If not why not		ASX	If not why not
Recommendation 1.2   Recommendation 4.3   Recommendation 1.3   Recommendation 5.1   Recommendation 1.4   Recommendation 5.2   Recommendation 1.5   Recommendation 5.3   Recommendation 1.6   Recommendation 6.1   Recommendation 1.7   Recommendation 6.2   Recommendation 2.1   Recommendation 6.3   Recommendation 2.2   Recommendation 6.4   Recommendation 2.3   Recommendation 6.5   Recommendation 2.4   Recommendation 7.1   Recommendation 2.5   Recommendation 7.2   Recommendation 7.3   Recommendation 3.1   Recommendation 7.4   Recommendation 3.2   Recommendation 8.1   Recommendation 3.3   Recommendation 8.2   Recommendation 8.3   Recommend		P & R	ii iiot, willy liot		P&R	ii not, miy not
Recommendation 1.3   Recommendation 5.1   Recommendation 1.4   Recommendation 5.2   Recommendation 1.5   Recommendation 5.3   Recommendation 1.6   Recommendation 6.1   Recommendation 1.7   Recommendation 6.2   Recommendation 2.1   Recommendation 6.3   Recommendation 2.2   Recommendation 6.4   Recommendation 2.3   Recommendation 6.5   Recommendation 2.4   Recommendation 7.1   Recommendation 2.5   Recommendation 7.2   Recommendation 7.3   Recommendation 3.1   Recommendation 7.4   Recommendation 3.2   Recommendation 8.2   Recommendation 8.2   Recommendation 8.3   Recommend	Recommendation 1.1	✓		Recommendation 4.2	✓	
Recommendation 1.4   Recommendation 5.2   Recommendation 1.5   Recommendation 5.3   Recommendation 1.6   Recommendation 6.1   Recommendation 1.7   Recommendation 6.2   Recommendation 2.1   Recommendation 6.3   Recommendation 2.2   Recommendation 6.4   Recommendation 2.3   Recommendation 6.5   Recommendation 2.4   Recommendation 7.1   Recommendation 2.5   Recommendation 7.2   Recommendation 7.3   Recommendation 3.1   Recommendation 7.4   Recommendation 3.2   Recommendation 8.1   Recommendation 8.2   Recommendation 8.2   Recommendation 8.3   N/A	Recommendation 1.2	✓		Recommendation 4.3	<u> </u>	
Recommendation 1.5	Recommendation 1.3	<b>√</b>		Recommendation 5.1	<b>√</b>	
Recommendation 1.6   Recommendation 6.1   Recommendation 1.7   Recommendation 6.2   Recommendation 2.1   Recommendation 6.3   Recommendation 2.2   Recommendation 6.4   Recommendation 2.3   Recommendation 6.5   Recommendation 2.4   Recommendation 7.1   Recommendation 2.5   Recommendation 7.2   Recommendation 7.2   Recommendation 3.1   Recommendation 7.3   Recommendation 7.4   Recommendation 3.2   Recommendation 8.1   Recommendation 3.3   Recommendation 8.2   Recommendation 8.3   Recommend	Recommendation 1.4	✓		Recommendation 5.2	<b>√</b>	
Recommendation 1.7   Recommendation 6.2   Recommendation 2.1   Recommendation 6.3   Recommendation 2.2   Recommendation 6.4   Recommendation 2.3   Recommendation 6.5   Recommendation 2.4   Recommendation 7.1   Recommendation 2.5   Recommendation 7.2   Recommendation 2.6   Recommendation 7.3   Recommendation 3.1   Recommendation 3.2   Recommendation 8.1   Recommendation 3.3   Recommendation 8.2   Recommendation 3.4   Recommendation 8.3   N/A	Recommendation 1.5		<b>✓</b>	Recommendation 5.3	<u> </u>	
Recommendation 2.1    Recommendation 6.3    Recommendation 2.2    Recommendation 6.4    Recommendation 2.3    Recommendation 6.5    Recommendation 2.4    Recommendation 7.1    Recommendation 2.5    Recommendation 7.2    Recommendation 2.6    Recommendation 7.3    Recommendation 3.1    Recommendation 3.1    Recommendation 8.1    Recommendation 3.3    Recommendation 8.2    Recommendation 8.3	Recommendation 1.6	<b>√</b>		Recommendation 6.1	<u> </u>	
Recommendation 2.2   Recommendation 6.4   Recommendation 2.3   Recommendation 6.5   Recommendation 2.4   Recommendation 7.1   Recommendation 2.5   Recommendation 7.2   Recommendation 2.6   Recommendation 7.3   Recommendation 3.1   Recommendation 7.4   Recommendation 3.2   Recommendation 8.1   Recommendation 3.3   Recommendation 8.2   Recommendation 8.3   N/A	Recommendation 1.7	<b>√</b>		Recommendation 6.2		
Recommendation 2.3   Recommendation 6.5   Recommendation 2.4   Recommendation 7.1   Recommendation 2.5   Recommendation 7.2   Recommendation 2.6   Recommendation 7.3   Recommendation 3.1   Recommendation 3.1   Recommendation 3.2   Recommendation 3.3   Recommendation 3.3   Recommendation 3.4   Recommendation 8.2   Recommendation 3.4   Recommendation 8.3   N/A	Recommendation 2.1	·	······	Recommendation 6.3		
Recommendation 2.4  Recommendation 7.1  Recommendation 2.5  Recommendation 7.2  Recommendation 7.3  Recommendation 3.1  Recommendation 3.1  Recommendation 3.2  Recommendation 8.1  Recommendation 3.3  Recommendation 8.2  Recommendation 3.3  Recommendation 8.3  Recommendation 8.3  Recommendation 8.3  Recommendation 8.3	Recommendation 2.2	<b>√</b>		Recommendation 6.4	✓	
Recommendation 2.5   Recommendation 7.2   Recommendation 2.6   Recommendation 7.3   Recommendation 3.1   Recommendation 7.4   Recommendation 3.2   Recommendation 8.1   Recommendation 3.3   Recommendation 8.2   Recommendation 8.2   Recommendation 8.3   N/A	Recommendation 2.3	<b>√</b>		Recommendation 6.5		
Recommendation 2.6   Recommendation 7.3   Recommendation 3.1   Recommendation 7.4   Recommendation 3.2   Recommendation 8.1   Recommendation 3.3   Recommendation 8.2   Recommendation 8.2   Recommendation 3.4   Recommendation 8.3   N/A	Recommendation 2.4	V	······	Recommendation 7.1		<b>√</b>
Recommendation 3.1   Recommendation 7.4   Recommendation 3.2   Recommendation 8.1   Recommendation 3.3   Recommendation 8.2   Recommendation 3.4   Recommendation 8.3   N/A	Recommendation 2.5	<b>√</b>		Recommendation 7.2	······	
Recommendation 3.2  Recommendation 8.1  Recommendation 3.3  Recommendation 8.2  Recommendation 3.4  Recommendation 8.3 N/A	Recommendation 2.6	✓		Recommendation 7.3	<b>√</b>	
Recommendation 3.3 ✓ Recommendation 8.2 ✓  Recommendation 3.4 ✓ Recommendation 8.3 N/A	Recommendation 3.1	<b>√</b>		Recommendation 7.4	<u> </u>	
Recommendation 3.4 ✓ Recommendation 8.3 N/A	Recommendation 3.2	<b>√</b>		Recommendation 8.1		<b>√</b>
	Recommendation 3.3	<b>√</b>		Recommendation 8.2	✓	
Recommendation 4.1 ✓	Recommendation 3.4	<b>√</b>		Recommendation 8.3	N/A	
	Recommendation 4.1		<b>√</b>			

#### **Website Disclosures**

Further information about the Company's charters, policies and procedures may be found at the Company's website at www.magres.com.au, under the section marked Corporate Governance.

#### **Disclosure - Principles & Recommendations**

The Company reports below on how it has followed (or otherwise departed from) each of the Principles & Recommendations during the financial period ("**Reporting Period**").

#### Principle 1 – Lay Solid Foundations for Management and Oversight

**Recommendation 1.1:** A listed entity should disclose:

- a) the respective roles and responsibilities of its board and management; and
- b) those matters expressly reserved to the board and those delegated to management.

#### **Disclosure:**

The Company has established the functions reserved to the Board and has set out these functions in its Board Charter. The Board is collectively responsible for promoting the success of the Company through its key functions of overseeing the management of the Company providing overall corporate governance of the Company, monitoring the financial performance of the Company, engaging appropriate management commensurate with the Company's structure and objectives, involvement in the development of corporate strategy and performance objectives and reviewing, ratifying and monitoring systems of risk management and internal control, codes of conduct and legal compliance.

The Company has established the functions delegated to senior executives and has set out these functions in its Board Charter. Senior executives are responsible for supporting the Managing Director or Executive Director and assisting the Managing Director or Executive Director in implementing the running of the general operations and financial business of the Company, in accordance with the delegated authority of the Board.

Senior executives are responsible for reporting all matters which fall within the Company's materiality thresholds at first instance to the Managing Director or Executive Director or, if the matter concerns the Managing Director or Executive Director, then directly to the Chair or the lead independent Director, as appropriate.

#### Recommendation 1.2: A listed entity should:

- a) undertake appropriate checks before appointing a person, or putting forward to security holders a candidate for election, as a director; and
- provide security holders with all material information in its possession relevant to a decision on whether or not to elect or re-elect a director.

#### Disclosure:

The board undertakes a review of the potential candidate and their appropriate skills through a reference of previous positions and industry contacts.

Full details of each person are announced in the initial appointment announcement and also in the Annual Report. Where a director is seeking election, shareholders are given full details.

**Recommendation 1.3:** A listed entity should have a written agreement with each director and senior executive setting out the terms of their appointment.

#### Disclosure:

Upon joining the Company, each director and senior executive enters into an agreement with the Company which sets out the key terms of their employment and their responsibilities including adhering to all Company policies.

**Recommendation 1.4:** The company secretary of a listed entity should be accountable directly to the board, through the chair, on all matters to do with the proper functioning of the board.

#### Disclosure:

The Company Secretary advises the board directly on all matters regarding the function of the board, in consultation with any legal advice if so required. The Secretary is responsible for the co-ordinating of all board matters, committee meetings and advice.

Recommendation 1.5: A listed entity should:

- a) have a diversity policy which includes requirements for the board or a relevant committee of the board to set measurable objectives for achieving gender diversity and to assess annually both the objectives and the entity's progress in achieving them;
- b) disclose that policy or a summary of it; and
- c) disclose as at the end of each reporting period the measurable objectives for achieving gender diversity set by the board or a relevant committee of the board in accordance with the entity's diversity policy and its progress towards achieving them, and either:
  - 1) the respective proportions of men and women on the board, in senior executive positions and across the whole organisation (including how the entity has defined "senior executive" for these purposes); or
  - 2) if the entity is a "relevant employer" under the Workplace Gender Equality Act, the entity's most recent "Gender Equality Indicators", as defined in and published under that Act.16

#### Disclosure:

The Company does not qualify under the Act. The Company has a policy of appointing the most suitably qualified person to each position in the Company. Where there is a vacancy in the Company, the most suitable party will be employed.

At present, there is no documented policy of objectives, as positions are selected on the best available candidate.

At the date of this report, all senior executive positions, being persons who can influence the direction of the Company, are filled by males.

#### **Recommendation 1.6:**

A listed entity should:

- a) have and disclose a process for periodically evaluating the performance of the board, its committees and individual directors; and
- b) disclose, in relation to each reporting period, whether a performance evaluation was undertaken in the reporting period in accordance with that process.

#### Disclosure:

The Chair is responsible for evaluating the board and the various committee members. The Chair holds informal discussions with the board on an ongoing basis, as required. Given the size of the Company and only being a 4 person board, the position of Chair is usually filled by one of the directors.

#### **Recommendation 1.7**

A listed entity should:

- a) have and disclose a process for periodically evaluating the performance of its senior executives; and
- b) disclose, in relation to each reporting period, whether a performance evaluation was undertaken in the reporting period in accordance with that process.

#### Disclosure:

The Managing Director is responsible for evaluating the senior executives, and does this by holding informal discussions with the senior executives on an ongoing basis, as required.

#### Principle 2 – Structure the Board to Add Value

#### **Recommendation 2.1**

The board of a listed entity should:

- a) have a nomination committee which:
  - 1) has at least three members, a majority of whom are independent directors; and
  - 2) is chaired by an independent director,

and disclose:

- 3) the charter of the committee;
- 4) the members of the committee; and

- 5) as at the end of each reporting period, the number of times the committee met throughout the period and the individual attendances of the members at those meetings; or
- b) if it does not have a nomination committee, disclose that fact and the processes it employs to address board succession issues and to ensure that the board has the appropriate balance of skills, knowledge, experience, independence and diversity to enable it to discharge its duties and responsibilities effectively.

#### Disclosure:

Given the size of the Company, the Board believes that the appointment of a nomination committee is not warranted, and that all 4 Board directors should perform the role. Mr Lim and Mr Sanderson are independent directors. Mr Sakalidis and Mr Chan are not deemed to be independent due to Mr Sakalidis being Managing Director and Mr Chan being a significant shareholder. The Company does have a charter setting out the criteria and responsibilities for the selection of new Directors.

The number of times the committee met is outlined in the annual report.

#### **Recommendation 2.2**

A listed entity should have and disclose a board skills matrix setting out the mix of skills and diversity that the board currently has or is looking to achieve in its membership.

#### Disclosure:

The skills of each individual director are outlined in the annual report setting out the qualifications and experience of each person.

#### **Recommendation 2.3**

A listed entity should disclose:

- a) the names of the directors considered by the board to be independent directors;
- b) if a director has an interest, position, association or relationship of the type described in Box 2.3 but the board is of the opinion that it does not compromise the independence of the director, the nature of the interest, position, association or relationship in question and an explanation of why the board is of that opinion; and
- c) the length of service of each director

Name	Position	Independent	Appointed
Mr Eric Lim	Non-Executive Chairman	Yes	23/8/2011
Mr George Sakalidis	Executive Director	No	29/1/2016
Mr Julien Sanderson	Non-Executive Director	Yes	29/1/2016
Mr Hian Siang Chan	Non-Executive Director	No	23/20/2020

An independent Director is defined as a Non-Executive Director and;

- Is not a substantial shareholder of the Company or an officer of or directly or indirectly associated with a substantial shareholder of the Company within the last 3 years, or if they have been, they have been assessed by the Board to now be independent;
- Within the last three years has not been employed in an executive capacity by the Company, or been a Director after ceasing to hold any such employment;
- Within the past three years has not been a principal of a material professional advisor or a material consultant to the Company or an employee associated with a such a material service provider or advisor; and,
- Does not have a material contractual relationship with the Company other than as a Director of the Company.

#### **Disclosure:**

The Board comprises four Directors, with Mr Sakalidis as an executive director, and Mr Lim, Mr Sanderson and Mr Chan who non-executive directors, Mr Sakalidis and Mr Chan are deemed to not be independent given Mr Sakalidis is Managing Director and Mr Chan's significant shareholding in the Company. Mr Sanderson and Mr Lim are deemed to be independent despite Mr Lim being a significant shareholder. The Board considers that given the size of the Company, it is better to have directors with the appropriate skill sets as key board members.

A profile of each Director containing their skills, experience, expertise and term of office is set out in the Directors' Report.

#### **Identification of Independent Directors**

Mr and Mr Lim are independent directors. Independence is measured having regard to the relationships listed in Box 2.3 of the Principles & Recommendations and the Company's materiality thresholds. The materiality thresholds are set

out below.

#### **Group's Materiality Thresholds**

The Board has agreed on the following guidelines for assessing the materiality of matters, as set out in the Company's Board Charter:

- Statement of Financial Position items are material if they have a value of more than 10% of net assets.
- Profit and loss items are material if they will have an impact on the current period operating result of 10% or more.
- Items are also material if they impact on the reputation of the Company, involve a breach of legislation, are outside the ordinary course of business, they could affect the Company's rights to its assets, if accumulated they would trigger the quantitative tests, involve a contingent liability that would have a probable effect of 10% or more on statement of financial position or profit and loss items, or they will have an effect on operations which is likely to result in an increase or decrease in net income or dividend distribution of more than 10%.
- Contracts will be considered material if they are outside the ordinary course of business, contain exceptionally
  onerous provisions in the opinion of the Board, impact on income or distribution in excess of the quantitative
  tests, there is a likelihood that either party will default, and the default may trigger any of the quantitative tests,
  are essential to the activities of the Company and cannot be replaced, or cannot be replaced without an increase
  in cost of such a quantum, triggering any of the quantitative tests, contain or trigger change of control provisions,
  they are between or for the benefit of related parties, or otherwise trigger the quantitative tests.

#### **Recommendation 2.4**

A majority of the board of a listed entity should be independent directors.

#### Disclosure:

Mr Sanderson and Mr Lim are deemed as independent. Mr Sakalidis and Mr Chan are not deemed to be independent.

**Recommendation 2.5:** The chair of the board of a listed entity should be an independent director and, in particular, should not be the same person as the CEO of the entity.

#### Disclosure:

The Chair of the Board is Mr Lim, which allows for the division of the roles with the Executive Director role carried out by Mr Sakalidis. Mr Lim is also considered independent.

**Recommendation 2.6:** A listed entity should have a program for inducting new directors and provide appropriate professional development opportunities for directors to develop and maintain the skills and knowledge needed to perform their role as directors effectively.

#### Disclosure:

Each director is provided with an induction to the Company's assets and business including all policies and procedures. Each director can request appropriate development opportunities which will be considered by the board on each occasion.

If a Director considers it necessary to obtain independent professional advice to properly discharge the responsibility of their office as a Director then, provided the Director first obtains approval for incurring such expense from the Chair, the Company will pay the reasonable expenses associated with obtaining such advice.

#### Principle 3 - Act ethically and responsibly

#### **Recommendation 3.1**

A listed entity should articulate and disclose its values

#### Disclosure:

The Company expects Directors, Officers and Employees to practice honesty, integrity and observe high standards of business and personal ethics and comply with all applicable laws and regulations in fulfilling their duties and responsibilities. The Company has a Statement of Values.

#### **Recommendation 3.2**

A listed entity should:

- (a) have a code of conduct for its directors, senior executives and employees; and
- (b) ensure that the board or a committee of the board is informed of any material breaches of that code.

#### Disclosure:

The Company has established a Code of Conduct as to the practices necessary to maintain confidence in the Company's integrity, practices necessary to take into account their legal obligations and the expectations of their stakeholders and responsibility and accountability of individuals for reporting and investigating reports of unethical practices.

#### **Recommendation 3.3**

A listed entity should:

- (a) have and disclose a whistleblower policy; and
- (b) ensure that the board or a committee of the board is informed of any material incidents reported under that policy.

#### Disclosure:

The Company has a adopted a Whistleblower Policy which aims to encourage reporting of violations (or suspected violations) of the Company's Code of Conduct, or material legal or regulatory obligations, and to provide effective protection from victimisation and retaliation or dismissal to those reporting by implementing systems for confidentiality, anonymity and report handling.

Everyone working for the Company receives training on the Whistleblower Policy and are expected to understand and comply with it. Complaints made under the Whistleblower Policy which are regarded as serious and warrant investigation by the Responsible Officer are investigated as set out in the Policy. The Board is informed of material breaches or incidents reported under the Whistleblower Policy and the Board periodically reviews and makes changes to the Policy.

#### **Recommendation 3.4**

A listed entity should:

- (a) have and disclose an anti-bribery and corruption policy; and
- (b) ensure that the board or a committee of the board is informed of any material breaches of that policy.

#### Disclosure:

The Company has an Anti-Bribery & Anti-Corruption Policy that applies to its employees, Directors, contractors, consultants, third parties and other persons associated with the Company's business operations.

All Company policies are aimed at conducting business that is fair, honestly, transparently, with integrity and in compliance with the law in all jurisdictions in which it operates. Acknowledging the potential for reputational damage if the Company is, or is alleged to be, involved in bribery or corruption, the Policy addresses:

- what may be deemed as forms of bribery and corruption;
- encourages a robust culture of integrity, transparency and compliance, which is critical to long term success and value preservation in the business;
- aims to safeguard and make transparent relationships with external parties in the context of receiving and giving hospitality, gifts and other financial benefits for legitimate purposes consistent with normal business practice; and
- prohibits bribes and improper payments, and places appropriate controls on gifts and donations.

Employees are trained in the policy and are responsible for reporting actual or suspected breaches of the Policy. All safeguards in terms of confidentiality, anonymity, ongoing support and protection in that Policy will apply in these circumstances. Any material breaches of the Anti-Bribery & Anti-Corruption Policy are reported to the Board. The Board periodically reviews and makes changes to the Policy

#### Principle 4 - Safeguard Integrity in Financial Reporting

#### **Recommendation 4.1**

The board of a listed entity should:

- a) have an audit committee which:
  - 1) has at least three members, all of whom are non-executive directors and a majority of whom are independent directors; and
  - 2) is chaired by an independent director, who is not the chair of the board,

and disclose:

- 3) the charter of the committee:
- 4) the relevant qualifications and experience of the members of the committee; and
- 5) in relation to each reporting period, the number of times the committee met throughout the period and the individual attendances of the members at those meetings; or
- b) if it does not have an audit committee, disclose that fact and the processes it employs that independently verify and safeguard the integrity of its corporate reporting, including the processes for the appointment and removal of the external auditor and the rotation of the audit engagement partner.

#### Disclosure:

The Board has established an Audit committee, however, given the size of the Company and there only being 4 directors, each director acts as a member of the Audit Committee. Mr Lim and Mr Sanderson are considered independent. However, Mr Sakalidis and Mr Chan are not considered independent.

Details of each of the Director's qualifications are set out in the Directors' Report.

The Company has established procedures for the selection, appointment and rotation of its external auditor. The Board is responsible for the initial appointment of the external auditor and the appointment of a new external auditor when any vacancy arises. Candidates for the position of external auditor must demonstrate complete independence from the Group through the engagement period. The Board may otherwise select an external auditor based on criteria relevant to the Company's business and circumstances. The Audit Committee meet twice during the Reporting Period as a whole board.

#### Recommendation 4.2

The board of a listed entity should, before it approves the entity's financial statements for a financial period, receive from its CEO and CFO a declaration that, in their opinion, the financial records of the entity have been properly maintained and that the financial statements comply with the appropriate accounting standards and give a true and fair view of the financial position and performance of the entity and that the opinion has been formed on the basis of a sound system of risk management and internal control which is operating effectively.

#### Disclosure:

The Executive Director and the Chief Financial Officer (or equivalent) have provided a declaration to the Board in accordance with section 295A of the Corporations Act and have assured the Board that such declaration is founded on a sound system of risk management and internal control and that the system is operating effectively in all material respects in relation to financial risk.

#### **Recommendation 4.3**

A listed entity should disclose its process to verify the integrity of any periodic corporate report it releases to the market that is not audited or reviewed by an external auditor.

#### Disclosure:

The Audit and Risk Committee reviews and makes recommendations to the Board for the approval of all financial reports.

Where a report does not require an audit or review by an external auditor, the report is prepared by the accounts department and then reviewed by the Managing Director. Once the Managing Director has reviewed and is happy with the report content, it is circulated internally to any appropriate member before being circulated to the full board for comment and approval prior to lodging with the ASX.

#### Principle 5 - Make Timely and Balanced Disclosure

#### Recommendation 5.1: Recommendation 5.1

A listed entity should have and disclose a written policy for complying with its continuous disclosure obligations under Listing Rule 3.1.

#### **Disclosure:**

The Company has established written policies designed to ensure compliance with ASX Listing Rule disclosure and accountability at a senior executive level for that compliance. The policies also include examples of disclosure requirements and who can communicate with media outlets.

#### Recommendation 5.2

A listed entity should ensure that its board receives copies of all material market announcements promptly after they have been made.

#### Disclosure:

Any announcement is first prepared by the appropriate department of the Company and forwarded to the Managing Director for review. If needed, the Company Secretary will also review the announcement before it is then sent to the full board for comment and approval prior to lodging with the ASX.

#### **Recommendation 5.3**

A listed entity that gives a new and substantive investor or analyst presentation should release a copy of the presentation materials on the ASX Market Announcements Platform ahead of the presentation.

#### Disclosure:

The Company lodges all presentations prior to any meeting with analysts. From time to time the Company will provide a Company Update which is lodged on the ASX platform ahead of the commencement of trading hours where possible.

# Principle 6 - Respect the Rights of Security Holders

#### Recommendation 6.1:

A listed entity should provide information about itself and its governance to investors via its website.

#### Disclosure:

The Company has designed a communications policy for promoting effective communication with shareholders and encouraging shareholder participation at general meetings. This includes all relevant information being disclosed on the Company's website.

# **Recommendation 6.2**

A listed entity should design and implement an investor relations program to facilitate effective two-way communication with investors.

# Disclosure:

The company welcomes open communication with shareholders including access to the Manging Director, Board members and the ability for shareholders to communicate via email.

#### **Recommendation 6.3**

A listed entity should disclose how it facilitates and encourages participation at meetings of security holders.

# Disclosure:

The Company encourages all shareholders to attend meetings of members, including allowing time for shareholder questions. The time and place of each general meeting is decided with Shareholder preferences in mind, to encourage maximum attendance by Shareholders

#### **Recommendation 6.4**

A listed entity should ensure that all substantive resolutions at a meeting of security holders are decided by a poll rather than by a show of hands.

#### Disclosure:

Decisions on all substantive resolutions at general meetings of the Company will be decided by a poll to ensure the true will of Shareholders is ascertained (rather than by a show of hands, which is inconsistent with the "one security one vote" principle in the ASX Listing Rules).

# **Recommendation 6.5**

A listed entity should give security holders the option to receive communications from, and send communications to, the entity and its security registry electronically.

#### Disclosure:

The Company has an email where shareholders can request to receive all information electronically and offers the same service through its share registry

# Principle 7 - Recognise and Manage Risk

#### **Recommendation 7.1:**

The board of a listed entity should:

- a) have a committee or committees to oversee risk, each of which:
  - 1) has at least three members, a majority of whom are independent directors; and
  - 2) is chaired by an independent director,

#### and disclose:

- 3) the charter of the committee;
- 4) the members of the committee; and
- 5) as at the end of each reporting period, the number of times the committee met throughout the period and the individual attendances of the members at those meetings; or
- b) if it does not have a risk committee or committees that satisfy (a) above, disclose that fact and the processes it employs for overseeing the entity's risk management framework.

#### Disclosure:

The Board has adopted a Risk Management Policy, which sets out the Company's risk profile. Under the policy, the Board is responsible for approving the Company's policies on risk oversight and management and satisfying itself that management has developed and implemented a sound system of risk management and internal control.

Under the policy, the Board delegates day-to-day management of risk to the Managing Director who is responsible for identifying, assessing, monitoring and managing risks. The Managing Director is responsible for updating the Company's material business risks to reflect any material changes, with the approval of the Board.

In fulfilling the duties of risk management, the Managing Director may have unrestricted access to Company employees, contractors and records and may obtain independent expert advice on any matter they believe appropriate, with the prior approval of the Board.

In addition, the following risk management measures have been adopted by the Board to manage the Company's material business risks:

- 1) the Board has established authority limits for management which, if exceeded, will require prior Board approval;
- 2) the Board has adopted a compliance procedure for the purpose of ensuring compliance with the Group's continuous disclosure obligations; and
- 3) the Board has adopted a corporate governance manual which contains other policies to assist the Company to establish and maintain its governance practices.

Given that the board consists of 4 members, all members comprise the audit and risk committee, and Mr Lim and Mr Sanderson are considered to be independent. Mr Sakalidis and Mr Chan are not considered independent.

# Recommendation 7.2:

The board or a committee of the board should:

- a) review the entity's risk management framework at least annually to satisfy itself that it continues to be sound; and
- b) disclose, in relation to each reporting period, whether such a review has taken place.

#### **Disclosure:**

Management report to the Board as to the effectiveness of the Company's management of its material business risks via the Audit Committee meetings. In addition at every board meeting, the Board is provided with an update to ensure all relevant risks and systems are in place and working effectively

#### **Recommendation 7.3**

A listed entity should disclose:

- a) if it has an internal audit function, how the function is structured and what role it performs; or
- b) if it does not have an internal audit function, that fact and the processes it employs for evaluating and continually improving the effectiveness of its risk management and internal control processes.

### Disclosure:

The Board receives assurances from the Managing Director and the Chief Financial Officer (or equivalent) that the financial accounts are founded on a sound system of risk management and internal control and that the system is operating effectively in all material respects in relation to financial reporting risks.

The Company has an internal audit committee as outlined above, which then reviews these financial reports in addition to the external auditors.

#### Recommendation 7.4

A listed entity should disclose whether it has any material exposure to environmental and social risks and, if it does, how it manages or intends to manage those risks.

#### Disclosure:

The Company is an exploration company and as such has exposure to the risks of the mining industry environmental risks etc. To mitigate any risks, the Company hires appropriately qualified personnel to undertake its exploration activities.

# Principle 8 – Remunerate Fairly and Responsibly

#### **Recommendation 8.1**

The board of a listed entity should:

- a) have a remuneration committee which:
  - 1) has at least three members, a majority of whom are independent directors; and
  - 2) is chaired by an independent director,

# and disclose:

- 3) the charter of the committee;
- 4) the members of the committee; and
- 5) as at the end of each reporting period, the number of times the committee met throughout the period and the individual attendances of the members at those meetings; or
- b) if it does not have a remuneration committee, disclose that fact and the processes it employs for setting the level and composition of remuneration for directors and senior executives and ensuring that such remuneration is appropriate and not excessive.

### Disclosure:

The Committee has adopted a formal charter setting out the responsibilities and considerations in determining remuneration of Executives and Non-Executives. Given the size of the Company, the current board members perform this role. The Board considers the remuneration committee is sufficient given the size of the Board and Mr Lim and Mr Sanderson are deemed to be independent.

The remuneration committee did not meet during the period but meetings were held as formal board items.

#### **Recommendation 8.2:**

A listed entity should separately disclose its policies and practices regarding the remuneration of non-executive directors and the remuneration of executive directors and other senior executives.

#### **Disclosure:**

The details of Executive Directors are disclosed to the ASX when necessary.

Non-Executive Directors are remunerated at a fixed monthly fee for their time and their responsibilities to various committees, and are eligible for additional fees on an hourly basis for work outside of their normal responsibilities, with the approval of the Chairman of the Board.

The Non-Executive Directors are however eligible to participate in the Company's incentive plan. The Board considers that this is a necessary motivation to attract the highest calibre candidates to the Board at this stage in the Company's operations.

#### Recommendation 8.3:

A listed entity which has an equity-based remuneration scheme should:

- a) have a policy on whether participants are permitted to enter into transactions (whether through the use of derivatives or otherwise) which limit the economic risk of participating in the scheme; and
- b) disclose that policy or a summary of it.

#### Disclosure:

Details of remuneration, including the Company's policy on remuneration, are contained in the "Remuneration Report" which forms of part of the Directors' Report.

The Remuneration Committee meets where appropriate to discuss the employments terms of the Managing Director/Executive Directors and Non-Executive Directors, and provides any equity-based remuneration after consideration of key milestones to be achieved and other remuneration being paid in the industry.

There are no termination or retirement benefits for Non-Executive Directors (other than for superannuation).

# **Securities Trading Policy**

The Company has also established a policy concerning trading in the Company's securities by Directors, senior executives and employees.

The policy includes blackout periods where no trading in Group securities shall take place between:

- 1) Up to and including two (2) weeks prior to the announcement of the annual results;
- 2) Up to and including two (2) weeks prior to the announcement of the half year results; and
- 3) The last two (2) week period of the months of January, April, July and October prior to the release of the quarterly results for the periods ending 31 December, 31 March, 30 June and 30 September; or
- 4) as directed in writing by the Company's Board at any time in its sole discretion.

If Directors including the Managing Director/Executive Director wish to trade securities outside the blackout period, they must obtain approval from the Chairman. Employees must obtain the approval of the Managing Director/Executive Director, and the Chairman must obtain the approval of the Board.

All related party share dealings involving the purchase of new shares or equity is subject to shareholder approval prior to the shares being issued.

# **Financial Statement**

# Statement of Profit or Loss and Other Comprehensive Income

For the year ended 30 June 2021

	Notes	2021 (\$)	2020 (\$)
Revenue:			
Interest income		9,643	35,664
Tenement sold		500,000	-
Tribute gold sales		1,604	2864
Profit on disposal of fixed asset	11	-	690
Other revenue	3	45,739	62,877
Expenses:			
Depreciation expense	11/13	(41,711)	(48,777)
Exploration and tenement expenses	3	(5,586,977)	(3,619,904)
Share based payment expenses	21	(2,334,246)	(0)
Other expenses	3	(1,222,208)	(1,066,758)
(Loss) before income tax expense		(8,628,156)	(4,633,344)
Income tax expense	4	-	-
(Loss) from continuing operations		(8,628,156)	(4,633,344)
Other comprehensive (loss)/income for the year, net of tax		24,178	(92,897)
Total comprehensive loss for the year		(8,603,978)	(4,726,241)
Total comprehensive loss for year attributable to members of the Company		(8,603,978)	(4,726,241)
Basic (loss) per share (cents per share)	7	(4.18)	(2.32)
Diluted (loss) per share (cents per share)	7	(4.18)	(2.32)

# **Statement of Financial Position**

As at 30 June 2021

	Notes	2021 (\$)	2020 (\$)
Current Assets		(+)	(+)
Cash and cash equivalents	8	6,993,607	4,063,232
Trade and other receivables	9	186,189	105,552
Other assets	10	66,384	57,722
Total Current Assets		7,246,180	4,226,506
Non-Current Assets			
Property, plant and equipment	11	78,049	92,810
Other financial assets	12	131,878	107,700
Right-of-use asset	13	-	14,088
Total Non-Current Assets		209,927	214,598
TOTAL ASSETS		7,456,107	4,441,104
Current Liabilities			
Trade and other payables	14	332,805	319,034
Lease liability	15		14,709
Total Current Liabilities		332,805	333,743
TOTAL LIABILITIES		332,805	333,743
NET ASSETS		7,123,302	4,107,361
Equity			
Contributed equity	16	40,230,146	30,926,838
Reserves	16	2,921,073	604,462
Accumulated (losses)		(36,112,262)	(27,484,106)
Other comprehensive income		84,345	60,167
TOTAL EQUITY		7,123,302	4,107,361

The accompanying notes form part of these financial statements.

# **Statement of Changes in Equity**

For the Year ended 30 June 2021

	Note	Contributed Equity (Net of Costs) (\$)	Share Based Payments Reserve (\$)	Other Compre- hensive Income (\$)	Accumulated Losses (\$)	Total (\$)
Balance at 1 July 2019		26,809,596	822,715	153,064	(22,850,762)	4,934,613
Comprehensive income						
Operating (loss) for the year		-	-	-	(4,633,344)	(4,633,344)
Other comprehensive (loss) for the year		-	-	(92,897)	-	(92,897)
Total comprehensive loss for the year		-	-	(92,897)	(4,633,344)	(4,726,241)
Transactions with owners, in their capacity as owners, and other transfers						
Shares issued during the year	16	3,015,792	-	-	-	3,015,792
Options converted to shares	16	695,813	(218,253)	-	-	477,560
Capital raising costs	16	(102,863)	-	-	-	(102,863)
Share based payment	16	508,500	-	-	-	508,500
Total transactions with owners and other transfers		4,117,242	(218,253)	-	-	3,898,989
Balance at 30 June 2020		30,926,838	604,462	60,167	(27,484,106)	4,107,361
Balance at 1 July 2020		30,926,838	604,462	60,167	(27,484,106)	4,107,361
Comprehensive income						
Operating (loss) for the year		-	-	-	(8,628,156)	(8,628,156)
Other comprehensive (loss) for the year		-	-	24,178	-	24,178
Total comprehensive loss for the year		-	-	24,178	(8,628,156)	(8,603,978)
Transactions with owners, in their capacity as owners, and other transfers						
Shares issued during the year	16	9,731,249	-	-	-	9,728,249
Options converted to shares	16	72,135	(17,635)	-	-	54,500
Capital raising costs	16	(500,076)	-	-	-	(500,076)
Share based payments	16	-	2,334,246	-	-	2,334,246
Total transactions with owners and other transfers		9,303,308	2,316,611		-	11,619,919
Balance at 30 June 2021		40,230,146	2,921,073	84,345	(36,112,262)	7,123,302

The accompanying notes form part of these financial statements.

# **Statement of Cash Flows**

For the Year ended 30 June 2021

	Notes	2021 (\$)	2020 (\$)
CASH FLOWS FROM OPERATING ACTIVITIES			
Cash payments to suppliers and contractors		(1,251,520)	(1,050,838)
Interest received		9,635	35,523
Sundry Income		(21,352)	12,436
Government grants received		37,500	50,000
Net cash (used in) operating activities	17	(1,225,737)	(952,879)
CASH FLOWS FROM INVESTING ACTIVITIES			
Purchase of plant and equipment		(12,861)	(4,214)
Payments for exploration and evaluation		(5,581,967)	(2,980,931)
Purchase of new tenements Proceeds from disposal of Plant		(22,933)	(130,475) 1,992
Proceeds of Dividends		6,312	-
Proceeds from Sale of Tenements		500,000	
Net cash (used in) investing activities		(5,111,449)	(3,113,628)
CASH FLOWS FROM FINANCING ACTIVITIES			
Proceeds from new issues of shares and Share Based Payments	16	9,787,649	3,493,352
Capital raising costs	16	(505,030)	(102,863)
Repayment of lease liabilities		(15,057)	(22,145)
Net cash provided by financing activities		9,267,562	3,368,344
Net (decrease)/increase in cash held		2,930,376	(698,163)
Cash and cash equivalents at the beginning of the financial year		4,063,232	4,761,395
Cash and cash equivalents at the end of the financial year	8	6,993,608	4,063,232

The accompanying notes form part of these financial statements.

# **Notes to the Financial Statements**

## For the year ended 30 June 2021

This financial report includes the financial statements and notes of the Company.

#### NOTE 1 STATEMENT OF SIGNIFICANT ACCOUNTING POLICIES

# **Basis of Preparation**

The financial report is a general purpose financial report that has been prepared in accordance with Australian Accounting Standards, Australian Accounting Interpretations, other authoritative pronouncements of the Australian Accounting Standards Board and the *Corporations Act 2001*.

The financial statements were authorised for issue on 29 September 2021

The following is a summary of the material accounting policies adopted by the Company in the preparation of the financial report.

Australian Accounting Standards set out accounting policies that the AASB has concluded would result in a financial report containing relevant and reliable information about transactions, events and conditions. Compliance with Australian Accounting Standards ensures that the financial statements and notes also comply with International Financial Reporting Standards. Material accounting policies adopted in the preparation of this financial report are presented below and have been consistently applied unless otherwise stated.

## Reporting Basis and Conventions

The financial report has been prepared on an accruals basis and is based on historical costs modified by the revaluation of selected non-current assets, financial assets and financial liabilities for which the fair value basis of accounting has been applied.

#### **Going Concern**

The spread of novel coronavirus (COVID-19) was declared a public health emergency by the World Health Organisation on 31 January 2020 and upgraded to a global pandemic on 11 March 2020. The rapid rise of the virus has seen an unprecedented global response by Governments, regulators and industry sectors. The Australian Federal Government enacted its emergency plan on 29 February 2020 which has seen the closure of Australian borders from 20 March, an increasing level of restrictions on corporate Australia's ability to operate, significant volatility and instability in financial markets and the release of a number of government stimulus packages to support individuals and businesses as the Australian and global economies face significant slowdowns and uncertainties.

For the year ended 30 June 2021, COVID-19 has impacted the Group, specifically as follows:

- Implications on the current period financial performance and cash flows (particularly operating cash flows).
- Details of financial support received from the Australian government.

The directors have prepared the financial statements of the Company on a going concern basis. In arriving at this position, the directors have considered the following pertinent matters:

a) cash on hand at the date of this report is approximately \$6,993 million.

- current cash resources are considered adequate to fund the entity's immediate operating and exploration activities however given the state of the equity markets, the rate of expenditure on exploration as a whole has been reduced; and
- c) the need to raise additional funds by the issue of additional shares or the sale of assets if a high level of exploration activity is to be undertaken.

# **Accounting Policies**

#### i. Revenue

Interest revenue is recognised on a proportional basis taking into account interest rates applicable to the financial asset. All revenue is stated net of the amount of goods and services tax (GST).

The Research and Development tax incentive income is recognised as income when it is determined that it is probable that it will be received, and the amount can be estimated reliably. Within the income tax expense reconciliation, the income is non-assessable and R&D expenditure non-deductible

# ii. Employee Benefits

Provision is made for the Company's liability for employee benefits arising from services rendered by non-casual employees to balance date. Employee benefits that are expected to be settled within one year have been measured at the amounts expected to be paid when the liability is settled. There is no liability for long service leave entitlements.

### iii. Exploration and Evaluation Expenditure

All exploration and evaluation expenditure is expensed to Statement of Profit or Loss and Other Comprehensive Income as incurred. The effect of this is to increase the loss incurred from continuing operations as disclosed in the Statement of Profit or Loss and Other Comprehensive Income and to decrease the carrying values in the Statement of Financial Position. The carrying value of mineral assets, as a result of the operation of this policy, is zero, but does not necessarily reflect the board's view as to the market value of that asset.

# iv. Acquisition of Assets

The cost method is used for all acquisitions of assets regardless of whether shares or other assets are acquired. Cost is determined as the fair value of assets given up at the date of acquisition plus costs incidental to the acquisition.

Costs relating to the acquisition of new areas of interest are classified as either exploration and evaluation expenditure or mine properties based on the stage of development reached at the date of acquisition.

# v. Goods and Services Tax (GST)

Revenues, expenses and assets are recognised net of the amount of GST except where the GST incurred on a purchase of goods and services is not recoverable from the taxation authority. In these circumstances, the GST is recognised as part of the cost of acquisition of the asset or as part of the expense item as applicable. Receivables and payables in the Statement of Financial Position are shown inclusive of GST.

The net amount of GST recoverable from, or payable to, the taxation authority is included as part of receivables or payables in the Statement of Financial Position.

Cash flows are presented in the statement of cash flows on a gross basis, except for the GST component of investing and financing activities, which are disclosed as operating cash flows.

Commitments and contingencies are disclosed net of the amount of GST recoverable from, or payable to, the taxation authority.

#### vi. Income Tax

The income tax expense for the year comprises current income tax expense and deferred tax expense.

Current income tax expense charged to the Statement of Profit and Loss and Other Comprehensive Income is the tax payable on taxable income calculated using applicable income tax rates enacted, or substantially enacted, as at reporting date. Current tax liabilities and assets are therefore measured at the amounts expected to be paid to or recovered from the relevant taxation authority.

Deferred income tax expense reflects movements in deferred tax asset and deferred tax liability balances during the year as well as unused tax losses, if any in fact are brought to account.

Deferred tax assets and liabilities are ascertained based on temporary differences arising between the tax bases of assets and liabilities and their carrying amounts in the financial statements. Deferred tax assets also result where amounts have been fully expensed but future tax deductions are available. No deferred income tax will be recognised

from the initial recognition of an asset or liability, excluding a business combination, where there is no effect on accounting or taxable profit or loss.

Deferred tax assets and liabilities are calculated at the tax rates that are expected to apply to the period when the asset is realised, or the liability is settled, based on tax rates enacted or substantively enacted at reporting date. Their measurement also reflects the manner in which management expects to recover or settle the carrying amount of the related asset or liability.

Deferred tax assets relating to temporary differences and unused tax losses are recognised only to the extent that it is probable that future taxable profit will be available against which the benefits of the deferred tax asset can be utilised.

Current tax assets and liabilities are offset where a legally enforceable right of set-off exists and it is intended that net settlement or simultaneous realisation and settlement of the respective asset and liability will occur. Deferred tax assets and liabilities are offset where a legally enforceable right of set-off exists, the deferred tax assets and liabilities relate to income taxes levied by the same taxation authority on either the same taxable entity or different taxable entities where it is intended that net settlement or simultaneous realisation and settlement of the respective asset and liability will occur in future periods in which significant amounts of deferred tax assets or liabilities are expected to be recovered or settled.

# vii. Cash and Cash Equivalents

Cash and cash equivalents include cash on hand, deposits held at call with banks, and other short-term highly liquid investments with original maturities of three months or less.

#### viii. Impairment of Assets

At each reporting date, the Company reviews the carrying values of its tangible and intangible assets to determine whether there is any indication that those assets have been impaired. If such an indication exists, the recoverable amount of the asset, being the higher of the asset's fair value less costs to sell and value in use, is compared to the asset's carrying value. Any excess of the asset's carrying value over its recoverable amount is expensed to the Statement of Profit or Loss and Other Comprehensive Income. This policy has no application where paragraph (c) (Exploration and Evaluation Expenditure) applies.

#### (i) Earnings per Share

- (i) Basic Earnings per Share Basic earnings per share is determined by dividing the loss from continuing operations after related income tax expense by the weighted average number of ordinary shares outstanding during the financial period.
- (ii) Diluted Earnings per Share Options that are considered to be dilutive are taken into consideration when calculating the diluted earnings per share.

# (j) Property, plant and equipment

Each class of plant, equipment and motor vehicles is carried at cost or fair value as indicated less, where applicable, any accumulated depreciation and impairment losses.

Plant, equipment and motor vehicles are measured on the cost basis.

The carrying amounts of plant, equipment and motor vehicles are reviewed annually by directors to ensure it is not in excess of the recoverable amount from these assets. The recoverable amount is assessed on the basis of the expected net cash flows that will be received from the asset's employment and subsequent disposal. The expected net cash flows have been discounted to their present values in determining recoverable amounts.

#### **Depreciation**

The depreciable amount of all plant, equipment and motor vehicles are depreciated on a straight-line basis over the asset's useful life to the Company commencing from the time the asset is held ready for use.

The depreciation rates used for the class of plant, equipment and motor vehicle depreciable assets range between 20% and 100%.

The assets' residual values and useful lives are reviewed, and adjusted if appropriate, at each Statement of Financial Position date.

An asset's carrying amount is written down immediately to its recoverable amount if the asset's carrying amount is greater than its estimated recoverable amount.

Gains and losses on disposals are determined by comparing proceeds with the carrying amount. These gains and losses are included in the Statement of Profit and Loss and Other Comprehensive Income. When revalued assets are sold, amounts included in the revaluation reserve relating to that asset are transferred to retained earnings.

# (k) Financial Instruments

#### Financial instruments

A financial instrument is any contract that gives rise to a financial asset of one entity and a financial liability or equity instrument of another entity. The Company determines the classification of its financial instruments at initial recognition.

#### **Financial assets**

Financial assets are classified at initial recognition a (i) subsequently measured at amortised cost,(ii) fair value through other comprehensive income (OCI) or (iii) fair value through profit or loss. The classification depends on the purpose for which the financial assets were acquired.

# Financial assets at fair value through profit or loss

Financial assets at fair value through profit or loss include financial assets held for trading, financial assets designed upon initial recognition at fair value through profit or loss, or financial assets mandatorily required to be measured at fair value. Financial assets are classified as held for trading if they are acquired for the purpose of selling or repurchasing in the near term.

Financial assets at fair value through profit or loss are carried in the statement of financial position at fair value with net changes in fair value recognised in the Income Statement within finance costs. Transaction costs arising on initial recognition are expensed in the Income Statement.

# Financial assets at fair value through other comprehensive income

The financial asset is held for both collecting contractual cash flows and selling the financial asset. Movements in the carrying amount are taken through other comprehensive income and accumulated in the fair value reserve, except for the recognition of impairment, interest income and foreign exchange difference which are recognised directly in profit or loss. Interest income is calculated using the effective interest rate method.

The Company's financial assets at fair value through other comprehensive income include it's investment in listed equities.

#### Financial assets at amortised cost

Financial asset at amortised costs are non-derivative financial assets with fixed or determinable payments that re not quoted in an active market.

Financial assets at amortised cost are subsequently measured using the effective interest (EIR) method and are subject to impairment. Gain and losses are recognised in profit or loss when the asset is derecognised, modified or impaired.

The Company's financial assets at amortised cost include 'trade and other receivables' and "cash and equivalents' in the Balance Sheet.

# Financial liabilities

Financial liabilities are classified at initial recognition as (i) financial liabilities at fair value through profit or, (ii) loans and borrowings, (iii) payables or (iv) derivatives designated as hedging instruments, as appropriate. All financial liabilities are recognised initially at fair value and, in the case of loans and borrowings and payables, net directly attributable transaction costs. The Company's financial liabilities include trade and other payables, loans and borrowings including bank overdraft. These are subsequently measured at amortised cost using the effective interest method. Gain and losses are recognised in the Income Statement when the liabilities are derecognised. Amortisation is included as finance costs in the Income Statement.

## Fair Value

Fair value is determined based on current bid prices for all quoted investments. Valuation techniques are applied to determine the fair value for all unlisted securities, including recent arm's length transactions, reference to similar instruments and option pricing models. The expression "fair value" – and derivatives thereof – wherever used in this report bears the meaning ascribed to that expression by the Australian Accounting Standards Board.

## Impairment of financial assets

The entity recognises a loss allowance for expected credit losses on financial assets which are either measured at amortised cost or fair value through other comprehensive income. The measurement of the loss allowance depends upon the consolidated entity's assessment at the end of each reporting period as to whether the financial instrument's credit risk has increased significantly since initial recognition, based on reasonable and supportable information that is available, without undue cost or effort to obtain.

Where there has not been a significant increase in exposure to credit risk since initial recognition, a 12-month expected credit loss allowance is estimated. This represents a portion of the asset's lifetime expected credit losses

that is attributable to a default event that is possible within the next 12 months. Where a financial asset has become credit impaired or where it is determined that credit risk has increased significantly, the loss allowance is based on the asset's lifetime expected credit losses. The amount of expected credit loss recognised is measured on the basis of the probability weighted present value of anticipated cash shortfalls over the life of the instrument discounted at the original effective interest rate.

For financial assets mandatorily measured at fair value through other comprehensive income, the loss allowance is recognised in other comprehensive income with a corresponding expense through profit or loss. In all other cases, the loss allowance reduces the asset's carrying value with a corresponding expense through profit or loss.

# **De-recognition**

Financial assets are derecognised where the contractual rights to receipt of cash flows expires or the asset is transferred to another party whereby the entity no longer has any significant continuing involvement in the risks and benefits associated with the asset. Financial liabilities are derecognised where the related obligations are either discharged, cancelled or expired. The difference between the carrying value of the financial liability extinguished or transferred to another party and the fair value of consideration paid, including the transfer of non-cash assets or liabilities assumed, is recognised in profit or loss.

# (I) Provisions

Provisions are recognised when the Company has a legal or constructive obligation, as a result of past events, for which it is probable that an outflow of economic benefits will result and that outflow can be reliably measured.

### (m) Leases

Lease payments for operating leases (where substantially all the risks and benefits remain with the lessor) are charged as an expense in the periods in which they are incurred.

Lease incentives under operating leases, if any, are recognised as a liability and amortised on a straight-line basis over the life of the lease term.

#### (n) Contributed Equity

Ordinary share capital is recognised at the fair value of the consideration received by the Company. Any transaction costs arising on the issue of ordinary shares are recognised directly in equity as a reduction of the share proceeds received.

# (o) Comparative Figures

When required by Accounting Standards, comparative figures have been adjusted to conform to changes in presentation for the current financial period.

# (p) Segment Reporting

Operating segments are reported in a manner that is consistent with the internal reporting to the chief operating decision maker ("CODM"), which has been identified by the company as the Managing Director and other members of the Board of directors.

# (q) Critical Accounting Estimates, Assumptions, and Judgements

The directors evaluate estimates and judgements incorporated into the financial report based on historical knowledge and best available current information. Estimates assume a reasonable expectation of future events and are based on current trends and economic data obtained both externally and from within the Company.

#### Share based payments

The value of amounts recognised in respect of share based payments have been estimated based on the fair value of the equity instruments granted. Fair value of the options issued are estimated by using an appropriate option pricing model. If any of these assumptions or estimated were to change, this could have a significant effect on the amount recognised.

#### **Taxation**

Balances disclosed in the financial statements and the notes thereto related to taxation are based on best estimates by directors. These estimates take into account both the financial performance and position of the Company as they pertain to current income tax legislation and the directors understanding thereof. No adjustment has been made for pending or future taxation legislation. The current tax position represents the directors' best estimate pending an assessment being received from the Australian Taxation Office.

#### **Environmental Issues**

Balances disclosed in the financial statements and notes thereto are not adjusted for any pending or enacted environmental legislation and the directors understanding thereof. At the current stage of the Company's development and its current environmental impact, the directors believe such treatment is reasonable and appropriate.

## **Impairment**

The Company assesses impairment at each reporting date by evaluating conditions specific to the Company that may lead to impairment of assets. Where an impairment trigger exists, the recoverable amount of the asset is determined.

# Coronavirus (COVID-19) pandemic

Judgement has been exercised in considering the impacts that the Coronavirus (COVID-19) pandemic has had, or may have, on the consolidated entity based on known information. This consideration extends to the nature of the products and services offered, customers, supply chain, staffing and geographic regions in which the consolidated entity operates. Other than as addressed in specific notes, there does not currently appear to be either any significant impact upon the financial statements or any significant uncertainties with respect to events or conditions which may impact the consolidated entity unfavourably as at the reporting date or subsequently as a result of the Coronavirus (COVID-19) pandemic.

#### (r) Government grants

Government grants relating to costs are deferred and recognised in profit or loss over the period necessary to match them with the costs that they are intended to compensate.

#### (s) New or amended Accounting Standards and Interpretations adopted

The entity has adopted all of the new or amended Accounting Standards and Interpretations issued by the Australian Accounting Standards Board ('AASB') that are mandatory for the current reporting period. Any new or amended Accounting Standards or Interpretations that are not yet mandatory have not been early adopted. The following Accounting Standards and Interpretations are most relevant to the consolidated entity:

Conceptual Framework for Financial Reporting (Conceptual Framework)

The entity has adopted the revised Conceptual Framework from 1 July 2020. The Conceptual Framework contains new definition and recognition criteria as well as new guidance on measurement that affects several Accounting Standards, but it has not had a material impact on the entity's financial statements.

# (t) Right of use assets

A right-of-use asset is recognised at the commencement date of a lease. The right-of-use asset is measured at cost, which comprises the initial amount of the lease liability, adjusted for, as applicable, any lease payments made at or before the commencement date net of any lease incentives received, any initial direct costs incurred, and, except where included in the cost of inventories, an estimate of costs expected to be incurred for dismantling and removing the underlying asset, and restoring the site or asset.

Right-of-use assets are depreciated on a straight-line basis over the unexpired period of the lease or the estimated useful life of the asset, whichever is the shorter. Where the entity expects to obtain ownership of the leased asset at the end of the lease term, the depreciation is over its estimated useful life. Right-of use assets are subject to impairment or adjusted for any remeasurement of lease liabilities.

The entity has elected not to recognise a right-of-use asset and corresponding lease liability for short-term leases with terms of 12 months or less and leases of low-value assets. Lease payments on these assets are expensed to profit or loss as incurred.

#### (u) Lease liabilities

A lease liability is recognised at the commencement date of a lease. The lease liability is initially recognised at the present value of the lease payments to be made over the term of the lease, discounted using the interest rate implicit in the lease or, if that rate cannot be readily determined, the consolidated entity's incremental borrowing rate. Lease payments comprise of fixed payments less any lease incentives receivable, variable lease payments that depend on an index or a rate, amounts expected to be paid under residual value guarantees, exercise price of a purchase option when the exercise of the option is reasonably certain to occur, and any anticipated termination penalties. The variable lease payments that do not depend on an index or a rate are expensed in the period in which they are incurred.

Lease liabilities are measured at amortised cost using the effective interest method. The carrying amounts are remeasured if there is a change in the following: future lease payments arising from a change in an index or a rate used; residual guarantee; lease term; certainty of a purchase option and termination penalties. When a lease liability is remeasured, an adjustment is made to the corresponding right-of use asset, or to profit or loss if the carrying amount of the right-of-use asset is fully written down.

#### NOTE 2 OPERATING SEGMENTS

# **Segment Information**

# Identification of reportable segments

The Company has identified that it operates in only one segment based on the internal reports that are reviewed and used by the board of directors (chief operating decision makers) in assessing performance and determining the allocation of resources. The Company's principal activity is mineral exploration.

#### Assets by geographical region

The Company's assets are located wholly within Australia.

NOTE 3	REVENUE AND EXPENDITURE	2021 (\$)	2020 (\$)
Other Income			
Sundry Income Dividend Incom		1,927 6,312	377
Government gra	ants	37,500_	62,500
		45,739	62,877
Other Expens			
Occupancy cos		(26,200)	(29,487)
Filing and ASX		(75,027)	(63,190)
Legal Fees	management expenses	(484,462)	(452,483)
Other expenses	s from continuing operations	(636,519)	(501,598)
		(1,222,208)	(1,066,758)
	and Tenement Expenses		
	enditure incurred	(5,564,044)	(2,980,929)
Acquisition of te	enements	(22,933)	(638,975)
		(5,586,977)	(3,619,904)

# **Financial Statements**

2020

2021

NOTE 4 INCOME TAX EXPENSE	(\$)	(\$)
The components of tax expense comprise: Current tax	_	
Deferred tax asset/liability	<del>_</del>	<del>_</del>
The prima facie tax on loss from ordinary activities before income tax is reconciled to income tax as follows:		
Total comprehensive loss for the year before income tax	8,603,978	4,726,241
Prima facie tax benefit attributable to loss from continuing operations before income tax at 27.5%	2,366,094	1,299,716
Tax effect of assessable and non-assessable items  Unrealised gain on available for sale financial assets  Government grants  Share Based Payments	(6,649) (10,313) (642,758)	(25,547) 17,188 -
Other Deferred tax benefit on tax losses not brought to account Income tax attributable to operating loss	48,019 	18,439 <u>(1,309,796)</u> -
Unrecognised temporary differences		
Net deferred tax assets (calculated at 27.5%) have not been recognised in respect of the following items: Accrued expenses Available-for-sale financial assets loss	(2556) 6,649	(39) 25,547
Unrecognised deferred tax assets relating to the above temporary differences	4,093	25,508

# Unrecognised deferred tax assets

The Company has accumulated tax losses of \$31,621,647 (2020: \$25,310,151)

The potential deferred tax asset of these losses \$8,695,953 (2020: \$6,690,292) will only be recognised if:

- (i) the Company derives future assessable income of a nature and of an amount sufficient to enable the benefit from the losses and deductions to be released.
- (ii) the Company continues to comply with the conditions for deductibility imposed by the law; and
- (iii) no changes in tax legislation adversely affect the Company in realising the benefit from the deductions for the losses.

NOTE 5 KEY MANAGEMENT PERSONNEL COMPENSATION	2021 (\$)	2020 (\$)
Short-term employee benefits	392,251	419,768
Post-employment benefits	30,075	26,655
Share based payments	1,699,565	<u>-</u>
	2,121,891	446,423

Further key management personnel remuneration information has been included in the Remuneration Report section of the Directors Report.

Information on related party and entity transactions is disclosed in Note 22.

NOTE 6	AUDITORS REMUNERATION	2021 (\$)	2020 (\$)
	ed or due and receivable by the auditors of the Company for: g and reviewing the financial report	30,214	24,655
Caron	-	30,214	24,655
NOTE 7	EARNINGS PER SHARE	2021 (\$)	2020 (\$)
diluted earnings	·	(0.002.070)	(4.700.044)
Loss for the year Earnings used i	n calculating basic and diluted earnings per share	(8,603,978) (8,603,978)	(4,726,241) (4,726,241)
Weighted avera earnings per sh	ge number of ordinary shares used in calculating basic and diluted are	205,946,311	203,737,994

The Company had 20,418,862 partly-paid contributing shares and 10,350,000 options over fully paid ordinary shares on issue at balance date. Of the 10,350,000 Options on issue ,4,900,000 options were issued during the 2021 financial year. Options and contributing shares are considered to be potential ordinary shares. However, they are not considered to be dilutive in this year and accordingly have not been included in the determination of diluted earnings per share.

NOTE 8  Cash at bank Deposits at call	CASH AND CASH EQUIVALENTS	2021 (\$) 6,968,782 24,825 6,993,607	2020 (\$) 4,041,029 22,203 4,063, 232
NOTE 9  Trade receivable Other receivable GST refundable	es .	2021 (\$) 158 26,010 160,021 186,189	2020 (\$) 135 1,141 104,276 105,552
NOTE 10 Prepayments	OTHER ASSETS	<b>2021</b> (\$) 66,384	<b>2020</b> (\$) 57,722

NOTE 11	PROPERTY, PLANT, EQUIPMENT	2021 (\$)	2020 (\$)
Plant and equip	ment	142,112	131,868
Less: Accumula	ted depreciation	(110,068)	(108,185)
		32,044	23,683
Motor vehicles		161,285	161,285
Less: Accumula	ted depreciation	(115,280)	(92,158)
		46,005	69,127
		78,049	92,810
vehicles from th	f the carrying amounts of plant, equipment and motor e beginning to the end of the financial year.		
	ng amount at beginning of year	92,810	117,542
Additio		12,861	4,214
Dispos	als siation expense	(27,623)	(1,301) (27,645)
	pment and motor vehicles at end of year	78,049	92,810
NOTE 12	OTHER FINANCIAL ASSETS	2020	2020
Non-Current		(\$)	(\$)
	at fair value through other comprehensive income – shares in	131,878	107,700
	elated parties s at fair value through other comprehensive income includes restments held in director-related party entities:		
Image Resource	es NL	55,229	47,339
Meteoric Resou	rces NL	10,200	7,000
		65,429	54,339
NOTE 13	RIGHT-OF-USE ASSET	2021	2020
NOTE 13	RIGHT-OF-USE ASSET	(\$)	(\$)
Cost		<b>(\$)</b> 14,088	<b>(\$)</b> 35,220
Cost Accumulated de		(\$)	(\$) 35,220 (21,132)
Cost		<b>(\$)</b> 14,088	<b>(\$)</b> 35,220
Cost Accumulated de Carrying Value	preciation	(\$) 14,088 (14,088)	(\$) 35,220 (21,132) 14,088
Cost Accumulated de Carrying Value Reconciliation	epreciation	(\$) 14,088	(\$) 35,220 (21,132) 14,088 Total (\$)
Cost Accumulated de Carrying Value  Reconciliation Recognised o Depreciation e	epreciation n 1 July 2019 on adoption of AASB16 expense	(\$) 14,088 (14,088)	(\$) 35,220 (21,132) 14,088  Total (\$) 35,220 (21,132)
Cost Accumulated de Carrying Value  Reconciliation Recognised o	epreciation n 1 July 2019 on adoption of AASB16 expense	(\$) 14,088 (14,088)	(\$) 35,220 (21,132) 14,088  Total (\$) 35,220
Cost Accumulated de Carrying Value  Reconciliation Recognised o Depreciation e	epreciation n 1 July 2019 on adoption of AASB16 expense	(\$) 14,088 (14,088)	(\$) 35,220 (21,132) 14,088  Total (\$) 35,220 (21,132)
Cost Accumulated de Carrying Value  Reconciliation Recognised o Depreciation e Closing balance	epreciation n 1 July 2019 on adoption of AASB16 expense ce	(\$) 14,088 (14,088)	(\$) 35,220 (21,132) 14,088  Total (\$) 35,220 (21,132)
Cost Accumulated de Carrying Value  Reconciliation Recognised o Depreciation e Closing balance	epreciation  n 1 July 2019 on adoption of AASB16 expense ce  TRADE AND OTHER PAYABLES	(\$) 14,088 (14,088)	(\$) 35,220 (21,132) 14,088  Total (\$) 35,220 (21,132) 14,088
Cost Accumulated de Carrying Value  Reconciliation Recognised o Depreciation e Closing balance  NOTE 14 Trade creditors	epreciation  n 1 July 2019 on adoption of AASB16 expense ce  TRADE AND OTHER PAYABLES and accruals	(\$) 14,088 (14,088)	(\$) 35,220 (21,132) 14,088  Total (\$) 35,220 (21,132) 14,088  2020 (\$) 314,700
Cost Accumulated de Carrying Value  Reconciliation Recognised o Depreciation e Closing balance  NOTE 14 Trade creditors	epreciation  n 1 July 2019 on adoption of AASB16 expense ce  TRADE AND OTHER PAYABLES	(\$) 14,088 (14,088)   (\$) 14,088 (14,088)  2021 (\$) 312,380 20,425	(\$) 35,220 (21,132) 14,088  Total (\$) 35,220 (21,132) 14,088  2020 (\$) 314,700 4,334
Cost Accumulated de Carrying Value  Reconciliation Recognised o Depreciation e Closing balance  NOTE 14 Trade creditors	epreciation  n 1 July 2019 on adoption of AASB16 expense ce  TRADE AND OTHER PAYABLES and accruals	(\$) 14,088 (14,088)	(\$) 35,220 (21,132) 14,088  Total (\$) 35,220 (21,132) 14,088  2020 (\$) 314,700
Cost Accumulated de Carrying Value  Reconciliation Recognised o Depreciation e Closing balance  NOTE 14 Trade creditors	epreciation  n 1 July 2019 on adoption of AASB16 expense ce  TRADE AND OTHER PAYABLES and accruals	(\$) 14,088 (14,088)   (\$) 14,088 (14,088)  2021 (\$) 312,380 20,425	(\$) 35,220 (21,132) 14,088  Total (\$) 35,220 (21,132) 14,088  2020 (\$) 314,700 4,334
Cost Accumulated de Carrying Value  Reconciliation Recognised o Depreciation e Closing baland  NOTE 14 Trade creditors PAYG Withhold	preciation  n 1 July 2019 on adoption of AASB16 expense ce  TRADE AND OTHER PAYABLES and accruals ing & Superannuation Payable  LEASE LIABILITIES	(\$) 14,088 (14,088)	(\$) 35,220 (21,132) 14,088  Total (\$) 35,220 (21,132) 14,088  2020 (\$) 314,700 4,334 319,034  2020 (\$)
Cost Accumulated de Carrying Value  Reconciliation Recognised o Depreciation e Closing balance  NOTE 14  Trade creditors PAYG Withhold	preciation  n 1 July 2019 on adoption of AASB16 expense ce  TRADE AND OTHER PAYABLES and accruals ing & Superannuation Payable  LEASE LIABILITIES	(\$) 14,088 (14,088)	(\$) 35,220 (21,132) 14,088  Total (\$) 35,220 (21,132) 14,088  2020 (\$) 314,700 4,334 319,034
Cost Accumulated de Carrying Value  Reconciliation Recognised o Depreciation e Closing baland  NOTE 14 Trade creditors PAYG Withhold  NOTE 15  Current liabilities	preciation  n 1 July 2019 on adoption of AASB16 expense ce  TRADE AND OTHER PAYABLES and accruals ing & Superannuation Payable  LEASE LIABILITIES	(\$) 14,088 (14,088)  (\$) 14,088 (14,088)   2021 (\$) 312,380 20,425 332,805  2021 (\$)	(\$) 35,220 (21,132) 14,088  Total (\$) 35,220 (21,132) 14,088  2020 (\$) 314,700 4,334 319,034  2020 (\$) 14,709 14,709 Total
Cost Accumulated de Carrying Value  Reconciliation Recognised of Depreciation et Closing balance  NOTE 14  Trade creditors PAYG Withhold  NOTE 15  Current liabilities  Reconciliation	n 1 July 2019 on adoption of AASB16 expense ce  TRADE AND OTHER PAYABLES and accruals ing & Superannuation Payable  LEASE LIABILITIES	(\$) 14,088 (14,088)  (\$) 14,088 (14,088)   2021 (\$) 312,380 20,425 332,805  2021 (\$)	(\$) 35,220 (21,132) 14,088  Total (\$) 35,220 (21,132) 14,088  2020 (\$) 314,700 4,334 319,034  2020 (\$) 14,709 14,709 Total (\$)
Cost Accumulated de Carrying Value  Reconciliation Recognised o Depreciation e Closing baland  NOTE 14 Trade creditors PAYG Withhold  NOTE 15  Current liabilities  Reconciliation Recognised on	n 1 July 2019 on adoption of AASB16 expense ce  TRADE AND OTHER PAYABLES and accruals ing & Superannuation Payable  LEASE LIABILITIES  S  1 July 2019 on adoption of AASB16	(\$) 14,088 (14,088)  (\$) 14,088 (14,088)   2021 (\$) 312,380 20,425 332,805  2021 (\$)	(\$) 35,220 (21,132) 14,088  Total (\$) 35,220 (21,132) 14,088  2020 (\$) 314,700 4,334 319,034  2020 (\$) 14,709 14,709 14,709 Total (\$) 35,220
Cost Accumulated de Carrying Value  Reconciliation Recognised of Depreciation et Closing balance  NOTE 14  Trade creditors PAYG Withhold  NOTE 15  Current liabilities  Reconciliation	an 1 July 2019 on adoption of AASB16 expense ce  TRADE AND OTHER PAYABLES and accruals ing & Superannuation Payable  LEASE LIABILITIES  S  1 July 2019 on adoption of AASB16 nents	(\$) 14,088 (14,088)  (\$) 14,088 (14,088)   2021 (\$) 312,380 20,425 332,805  2021 (\$)   (\$) 14,709	(\$) 35,220 (21,132) 14,088  Total (\$) 35,220 (21,132) 14,088  2020 (\$) 314,700 4,334 319,034  2020 (\$) 14,709 14,709 Total (\$)

AASB 16 has been adopted during the period, refer note 26 for details.

The Company leases its premises. The current lease term is 1 year.

Underlying assets serve as security for the related lease liabilities. A maturity analysis of future minimum lease payments is presented below:

	<1 year \$	1-2 years \$	2-3 years \$	3-4	years \$	4-5 years \$	>5 years \$	Total \$	
Lease payments Interest		-	-		-	-	-		
Net present values		-	-		-	-	-		
NOTE 16 EQUITY				2021			2	2020	
			N	ο.		\$	No	. \$	5
Contributed Equity – Or	dinary Sh	ares							
At the beginning of year			210,927,7	18	30,926,	,838	202,026,870	26,809,596	6
Placement of Shares at \$1.3			5,143,65		7,098		-	-	
Conv of 100,000 options at \$ Shares issued during the year		each	100,00 1,852,1		28, 2,633,	,854 ,000	- 4,864,181	3,015,792	2
Options exercised during the before 31 Dec 2021	year at \$0	.218 on or	_			-	300,000	65,400	)
Issue of shares on Option Co	onversion a	at \$0.218	150,00	00	43,	281	,		
Options exercised during the before 11 Oct 2020 Transfer from share based p							2,986,667	412,160	)
3,286,667 share options exe Shares issued during the year	rcised duri	ng the year		-			200,000	218,253	
Shares issued during the year	ar at \$0.67	each (ii)	-			-	300,000	201,000	)
Shares issued during the year Broker / Share and Option is			-	_	(500	),076)	250,000	187,500 (102,863	
Closing balance:			218,173,49	90_	40,230		210,927,718		
Contributed Equity – Co Partly-paid	ntributing	g Shares –							
				2021			2	2020	
				0.		\$	No	•	5
At the beginning of year Shares issued during the year	ar at \$Nil		20,418,86	52 <u>-</u>	_	- -	20,418,862	<u>.                                    </u>	- -
Closing balance:			20,418,86	62			20,418,862	· -	
Reserves									
Share based benefits reserve	e (i)				2,92	21,073		604,462	<u> </u>

The share based payments reserve is used to recognize the fair value of options issued to employees and advisors.

Options	2021	2020
Options to acquire fully paid shares exercisable at \$0.377 on or by		
31 December 2021	3,000,000	3,000,000
Options to acquire fully paid shares exercisable at \$0.218 on or by 31 December 2021	2,450,000	2,700,000
Options to acquire fully paid shares exercisable at \$1.515 on or before 31 December 2024	4,900,000	-
Total Options	10,350,000	5,700,000

### A reconciliation of the total options on issue as at 30 June is as follows:

	Note	Number of Options	\$
At 1 July 2019		8,986,667	822,715
Options Converted during the year		(3,286,667)	<u>(218,253)</u>
At 30 June 2020		5,700,000	604,462
At 1 July 2020		5,700,000	604,462
Options Converted During the year		(250,000)	(17,635)
Options Issued during the year		4,900,000	2,334,246
At 30 June 2021	21	10,350,000	2,921,073

# Terms and condition of contributed equity

# **Ordinary Fully Paid Shares**

Ordinary shares have the right to receive dividends as declared and, in the event of winding up of the Company, to participate in the proceeds from the sale of all surplus assets in proportion to the number of shares held, regardless of the amount paid up thereon.

On a show of hands, every holder of fully paid ordinary shares present at a meeting in person or by proxy, is entitled to one vote and upon a poll, each member present in person or by proxy or by attorney or duly authorised representative shall have one vote for each fully paid ordinary share.

# **Contributing Shares**

Contributing shares require a further payment of \$0.20 to become fully paid.

On a show of hands, every holder of contributing shares present at a meeting in person or by proxy, is entitled to one vote and upon a poll, each member present in person or by proxy or by attorney or duly authorised representative shall have a fraction of a vote for each partly-paid contributing share held. The fraction must be equivalent to the proportion which any amount paid (not credited) is of the total amounts paid (if any) and payable (excluding amounts credited). Any amounts paid in advance of a call are ignored when calculating these fractional voting rights.

NOTE 17 CASH FLOW INFORMATION	2021 (\$)	2020 (\$)
Reconciliation of operating loss after income tax with funds used in operating activities	.,	
Operating (loss) after income tax Depreciation and amortisation Sale of tenement	(8,603,977) 41,711	(4,726,241) 48,777
Exploration and Other expenditure Share based payments	5,028,276 2,334,246	3,111,404 508,500
Appreciation of available-for-sale financial assets Profit on sale of fixed assets Interest accrual	24,178	92,897 (690) (141)
Interest expense – right of use asset Changes in operating assets and liabilities:	349	1634
Decrease/(increase) in trade and other receivables relating to operating activities	(55,629)	(41,560)
Decrease/(increase) in prepayments Increase/(decrease) in trade and other payables relating to operating activities	(8,662) 13,772 (4,225,733)	(35,026) 87,657
Cash flow from operations	(1,225,736)	(952,879)

# NOTE 18 TENEMENT EXPENDITURE COMMITMENTS

Pursuant to relevant legislation in Western Australia, mineral tenements are held subject to the condition that rate and rentals are paid and prescribed expenditure conditions are met. Application for exemption from all or some of the prescribed expenditure conditions may be made but no assurance is given that any such application will be granted. If the prescribed expenditure conditions are not met with respect to a tenement, that tenement is liable to forfeiture. The prescribed expenditure condition in respect of the granted tenements for the next twelve months amounts to \$899,620 (2020 \$656,860). The prescribed expenditure condition in respect of the pending tenements for the next twelve months amounts to \$82,560. Not included in the above figures are Magnetic Iron Ore Tenement commitment conditions of \$249,000 which are met by Northam Iron Pty Ltd as per agreement dated 13 November 2017.

#### NOTE 19 TENEMENT ACCESS

## **Native Title and Freehold**

All or some of the tenements in which the Company has an interest are or may be affected by native title.

The Company is not in a position to assess the likely effect of any native title impacting the Company.

The existence of native title and heritage issues represent, as a general proposition, a serious threat to explorers and miners, not only in terms of delaying the grant of tenements and the progression of exploration development and mining operations, but also in terms of costs arising consequent upon dealing with aboriginal interest groups, claims for native title and the like.

As a general proposition, a tenement holder must obtain the consent of the owner of freehold before conducting operations on the freehold land. Unless it already has secured such rights, there can be no assurance that the Company will secure rights to access those portions (if any) of the Tenements encroaching freehold land but, importantly, native title is extinguished by the grant of freehold so if and whenever the Tenements encroach freehold the Company is in the position of not having to abide by the Native Title Act in respect of the area of encroachment albeit aboriginal heritage matters still be of concern.

# NOTE 20 EVENTS SUBSEQUENT TO REPORTING DATE

Subsequent to the year end, the company announced in July 2021 the purchase of 100% interest in P38/4170 for \$67,500 and 100% interest in P38/4126 for \$55,000, both tenements are at Lady Julie North. This was announced to the ASX on 8th July 2021.

O-4!---

#### NOTE 21 SHARE BASED PAYMENTS

During the year there were share based payments amounting to \$2,337,300

i. 4,900,000 options were granted to Key Management Personnel ("KMP"), employees and contractors following approval at the AGM on 30 November 2020. The options were issued with an exercise price of \$1.515 and expiry of 31 December 2024. Options were issued for \$0.001 per option, the options vested immediately and a total of \$2,337,300 was expensed.

The options were issued to KMP, employees and contractors as follows:

	Options
Key Management Personnel: George Sakalidis Eric Lim Julien Sanderson	1,800,000 900,000 <u>900,000</u> 3,600,000
Employees & contractors	1,300,000
	4,900,000

For the options granted during the current financial half-year, the valuation model inputs used to determine the fair value at the grant date, are as follows:

		Share price	Exercise	Expected	Divid end	Risk-free	Fair value
Grant date	Expiry date	at grant date	price	volatility	yield	interest rate	at grant date
30/11/2020	31/12/2024	\$1.150	\$1.515	64.36%	-	0.11%	\$0.477
Total expense	of the share base	d payments for the	e year was:				
						2021	2020
						\$	\$
Total evnense	ecognised as key	/ management per	rsonnel evnens	202		1,699,565 -	
•		ployee and contra			_	634,681	
						2.334.246	

# NOTE 22 RELATED ENTITY AND RELATED ENTITY TRANSACTIONS

Particulars of contractual arrangements and financial benefits provided to the key management personnel are detailed in the directors' report. There are no amounts owing to directors and/or director-related parties (including GST) at 30 June 2021 or 2020.

Transactions with directors, director-related parties and related entities **other than those disclosed elsewhere in this financial report** are as follows:

	2021(\$)	2020(\$)
Investments in related parties Financial assets at fair value through other comprehensive income includes the following investments held in director-related party entities:		
Image Resources NL	55,229	47,339
Meteoric Resources NL	10,200	7,000
	65,429	54,339

# Financial Statements

Save as disclosed above, there were no other related party or related entity transactions, other than those disclosed in Note 5.

#### NOTE 23 CONTINGENT LIABILITIES/COMMITMENTS

#### **Native Title**

The Company's activities may be subject to the Native Title Act and Aboriginal heritage legislation.

The Native Title Act recognises the title rights of indigenous Australians. State and Commonwealth native title legislation regulates the recognition, application and protection of native title. Native title may affect the status, renewal and conversion of existing tenements and the granting of new tenements. Indigenous land use agreements, including terms of compensation, heritage survey and protection agreements or other agreement types may need to be negotiated with affected parties.

The Native Title Act prescribes procedures applicable to the grant of tenements which may apply even in the case of, for instance, a granted exploration licence being "converted" to, say, a mining lease. Compensation may become payable in respect of any impact which the grant of any tenements or other activities have on native title. A tenement holder may be liable for the payment of compensation for the affect of mining and exploration activities on any native title rights and interests that exist in the area covered by a tenement. Compensation may be payable in forms other than money, including the transfer of property and the provision of goods and services.

It is not currently possible to assess whether compensation will be payable by the Company to native title holders in relation to any of the tenements but such compensation could be significant.

There may be sites and objects of significance to indigenous Australians located on the land relating to the Company's tenements. State and Commonwealth Aboriginal heritage legislation aims to preserve and protect these sites and objects from use in a manner inconsistent with Aboriginal tradition. The Company proposes carrying out 'clearance surveys' if it considers this to be appropriate before conducting any exploration work that would disturb the surface of the land.

The Company's tenements may contain some such sites or objects of significance, which would need to be avoided or cause delays. It is possible that areas containing mineralisation or an economic resource may also contain sacred sites, in which case exploitation thereof may be entirely frustrated. Access agreements will need to be negotiated with affected parties.

Native title, Aboriginal heritage or other indigenous matters are matters of substantial risk (giving rise to the threat that certain tenements may not be granted, access to certain tenements may be denied or delayed in addition to potentially significant cost exposure in respect of things such as negotiations, surveys, incentive payments and compensation to name but a few) as the legislative frame works provide torturous and frequently uncertain routes to the endeavour by both stakeholders (that is explorers/miners and indigenous peoples) to attain certainty.

It is not possible to quantify the financial or other impact native title and Aboriginal heritage will have upon the Company as, amongst other things, the processes involved with:

- (a) identifying all and only the indigenous peoples with a relevant interest;
- (b) registering an indigenous land use agreement;
- (c) obtaining access to land without infringing the provisions of the Aboriginal Heritage Act;

are open ended, can involve substantial delay and cost and there can be no certainty as to the outcome with it being possible for projects to be entirely frustrated.

This could be the case, for instance, even in circumstances where:

- (a) a native title party consents to the grant of an exploration licence and assists the exploration endeavour thereon (and the discovery of an otherwise economic deposit);
- (b) the Company, in order to exploit that discovery, applies for a mining lease (or other required approval, consent, authority etc.) but such grant, approval, consent or authority is not forthcoming by reason of an objection by the same or another native title party.

# **Freehold Access**

The interests of holders of freehold land encroached by tenements are given special recognition by the Mining Act (WA). As a general proposition, a tenement holder must obtain the consent of the owner of freehold before conducting operations on the freehold land. There can be no assurance that the Company will secure rights to access those portions

# **Financial Statements**

of the tenements encroaching freehold land either at all or for all purposes but, importantly, the grant of freehold extinguished native title so wherever the tenements encroach freehold the Company is in the position of not having to abide by the Native Title Act albeit aboriginal heritage matters will still be a consideration

#### Tenements under option

The Company has an option to purchase E53/01978, P53/01627 and P53/01628 known as the Birthday Patch project. Under the terms of the option agreement the company paid an option fee of \$5,000 for an option till 31 August, during which time it may purchase a 100% interest in the tenements for a consideration of \$40,000.

#### Mt Malcom Mines NL Tenements

The Company entered into an agreement with Mt Malcolm Mines NL in relation to a number of tenements for an initial 1,000,000 shares and a deferred consideration Mt Malcolm Mines NL is required to issue 1,000,000 deferred shares to Magnetic upon all of the prospecting licences to be vended to Mt Malcolm Mines NL that are due to expire on 20 August 2021 being extended on terms and conditions by 31 December 2021.

The deferred shares will be issued to the Company on the date that is 14 days following the date that the milestone is met, at which time legal title to the relevant tenements will be transferred to Mt Malcolm Mines NL.

#### NOTE 24 CONTINGENT ASSETS

## **Tenement Sales Agreement**

The following relates to a contingent consideration in terms of the sale of tenements agreement for tenements (Jubuk – E70/3536, Ragged Rock E70/4243, Kauring – E70/4508, Kauring – E70/4528, Mt Joy – E70/4692) sold in July 2017:

- (a) If the Development Conditions are satisfied on or before the third anniversary of the Effective Date (the "Effective Date" being 14 July 2017), the Purchaser must make a payment of \$1,000,000 to an account nominated by the Vendor (Milestone Payment).
- (b) The Milestone Payment is conditional on the following conditions precedent being satisfied or waived before the third anniversary of the Effective Date:
  - (i) a minimum of a 100,000,000 tonne JORC 2012 compliant iron ore inferred resource being certified by a competent person as existing within any of the Tenements or the area of Mutual Interest (AM1), in any number of deposits in any one or more of the Tenements or the AM1 provided that in aggregate the total resources is equal to or greater than 100,000,000 tonnes of iron ore;
  - (ii) the Purchaser receiving all approvals, consents and authorities required under the Mining Act to commence mining of at least 2,000,000 tonnes per annum on any one or more of the Tenements or within the AM 1;
  - (iii) the Purchaser receiving all approvals, consents and authorities required under all Environmental Laws to commence mining and development on any one or more of the Tenements or the AM1; and
  - (iv) the Purchaser receiving all other statutory approvals, consents and authorities required to commence mining and development on any one or more of the Tenements or the AM together, the Development Conditions).
- (c) The Purchaser will give the Vendor written notice of the satisfaction of the Development Conditions within 14 days of the satisfaction of the last Development Condition (Development Notice) and make the payment into an account nominated by the Vendor within 14 days of the Development Notice.
- (d) In its absolute discretion, the Purchaser may waive the requirement for the satisfaction of the Development Conditions in writing and make the Milestone Payment at any time on or before the third anniversary of the Effective Date.

#### **Development Delay Payments**

- (a) If the Purchaser has not issued a Development Notice:
  - (i) by the third anniversary of the Effective Date and provided that:
    - (A) the condition in clause (b) is satisfied; and
    - (B) the Purchaser has not exercised its rights under clause (c)

- the Purchaser will pay the Vendor a payment of \$500,000 into an account nominated by the Vendor within 30 days of the third anniversary of the Effective Date (**14 July 2020**); ( We confirm that this now been paid ) . and
- (ii) by the sixth anniversary of the Effective Date and provided that the purchaser has not exercised its rights under clause 4(d), the Purchaser will pay the Vendor a payment of \$500,000 into an account nominated by the Vendor within 30 days of the sixth anniversary of the Effective Date (14 July 2023), (together, the Development Delay Payments). For the avoidance of doubt, if the Purchaser makes the first Development Delay Payment, the Milestone Payment will not be payable by the Purchaser.
- (b) The obligation to make the First Development Delay Payment is contingent upon a minimum amount being spent on the Tenements by the Purchaser being equal to the total of the:
  - (i) minimum statutory expenditure under the Mining Act;
  - (ii) rates and rents; and
  - (iii) any fees associated with the Option and any access fees payable to landowners;
    - calculated from the Completion Date to the third anniversary of the Completion Date.
- (c) At any time before the third anniversary of the Completion Date, the Purchaser, in its sole discretion, may hand back the Tenements by:
  - (i) subject to the receipt of all relevant consents and approvals under the Mining Act, including the consent of the Minister, transferring its interest in the Tenements and the AMI (or any successor tenements) to the Vendors for nil consideration; and
  - (ii) procuring that all security granted over the Tenements by the Purchaser is released.
- (d) At any time between the third and sixth year anniversary of the Completion Date, the Purchaser, in its sole discretion, may hand back the Tenements by:
  - (i) subject to the receipt of all relevant consents and approvals under the Mining Act, including the consent of the Minister, transferring its interest in the Tenements (or any successor tenements) to the Vendors for nil consideration; and
  - (ii) procuring that all security granted over the Tenements by the Purchaser is released.
- (e) If the Purchaser exercises its right to hand back the Tenement to the Vendor:
  - (i) under clause (c), the Purchaser will not be required to make the Development Delay Payments.
  - (ii) under clause (d), the Purchaser will not be required to make the Second Development Delay Payment.
- (f) If the Purchaser exercises its rights under clauses (c) or 4(d) of this Agreement, both parties agree to do all things necessary or convenient to procure that the Tenements (or any successor tenements) are transferred to the Vendor as expeditiously as possible.
- (g) In the event that the Purchaser does not pay either of the Development Delay Payments when they are due and payable, the Development Delay Payments will be a debt due and payable by the Purchaser under this Agreement.

#### NOTE 25 FINANCIAL INSTRUMENTS DISCLOSURE

# (a) Financial Risk Management Policies

The Company's financial instruments consist of deposits with banks, receivables, available-for-sale financial assets and payables.

Risk management policies are approved and reviewed by the board. The use of hedging derivative instruments is not contemplated at this stage of the Company's development.

# **Specific Financial Risk Exposure and Management**

The main risks the Company is exposed to through its financial instruments, are interest rate and liquidity risks.

#### Interest Rate Risk

Exposure to interest rate risk arises on financial assets and financial liabilities recognised at reporting date whereby a

future change in interest rates will affect future cash flows or the fair value of fixed rate financial instruments.

# Liquidity Risk

The Company manages liquidity risk by monitoring forecast cash flows, cash reserves, liquid investments, receivables and payables.

## Capital Risk

The Company's objectives when managing capital are to safeguard their ability to continue as a going concern so that they may continue to provide returns for shareholders and benefits for other stakeholders.

Due to the nature of the Company's activities being mineral exploration, the Company does not have ready access to credit facilities, with the primary source of funding being equity raisings. Therefore, the focus of the Company's capital risk management is the current working capital position against the requirements of the Company to meet exploration programmes and corporate overheads. The Company's strategy is to ensure appropriate liquidity is maintained to meet anticipated operating requirements, with a view to initiating appropriate capital raising as required.

The working capital position of the Company at 30 June 2021 and 30 June 2020 was as follows:

	2021	2020
	(\$)	(\$)
Cash and cash equivalents	6,993,607	4,063,232
Trade and other receivables	186,189	105,552
Trade and other payables	(332,805)	(319,034)
Working capital position	6,846,991	3,849,750

#### Credit Risk

The maximum exposure to credit risk, excluding the value of any collateral or other security, at balance date to recognised financial assets, is the carrying amount, net of any provisions for impairment of those assets, as disclosed in the Statement of Financial Position and notes to the financial statements.

There is no material amounts of collateral held as security at balance date.

The following table provides information regarding the credit risk relating to cash and cash equivalents based on credit ratings:

	2021 (\$)	2020 (\$)
AAA rated	-	-
AA rated	-	-
A rated	6,993,607	4,,063,232

The credit risk for counterparties included in trade and other receivables at balance date is detailed below.

Trade and other receivables	2021 (\$)	2020 (\$)
Trade and other receivables GST and tax refundable	1,166 185,022	1,276 104,27 <u>6</u>
	186,188	105,552

#### (b) Financial Instruments

The Company holds no derivative instruments, forward exchange contracts or interest rate swaps.

## Financial Instrument composition and maturity analysis

The table below reflects the undiscounted contractual settlement terms for financial instruments.

2021	Weighted Average Effective Interest Rate %	Floating Interest Rate (\$)	Non-Interest Bearing (\$)	Total (\$)
Financial Assets	0.012%			
Cash and cash equivalents		6,993,607	-	6,993,607
Other receivables		-	186,189	186,189
Available-for sale financial assets	_	-	131,878	131,878
Total Financial Assets		6,993,607	318,067	7,311,674

# **Financial Statements**

Financial Liabilities Trade and other payables Net Financial Assets		(312,381) 5,686	(312,381) 6,999,293
Trade and other payables are expected to be paid as follows:	-		2021 (\$)
Less than 6 months		-	(312,381) (312,381)

2020	Weighted Average Effective Interest Rate %	Floating Interest Rate (\$)	Non-Interest Bearing (\$)	Total (\$)
Financial Assets	1.528%			
Cash and cash equivalents		4,063,232	-	4,063,232
Other receivables		-	105,552	105,552
Available-for sale financial assets	<u>-</u>	-	107,700	107,700
Total Financial Assets		4,063,232	213,252	4,276,484
Financial Liabilities				
Trade and other payables (excluding GST refund)	_	-	(319,034)	(319,034)
Net Financial Assets		4,063,232	(105,782)	3,957,450
Trade and other payables are expected to be paid as foll	lows:			2020 (\$)
Less than 6 months			-	(319,034) (319,034)

# **Financial Instruments Measured at Fair Value**

The financial instruments recognised at fair value in the statement of financial position have been analysed and classified using a fair value hierarchy reflecting the significance of the inputs used in making the measurements. The fair value hierarchy consists of the following levels:

Quoted prices in active markets for identical assets or liabilities (Level 1);

Inputs other than quoted prices included within Level 1 that are observable for the asset or liability, either directly (as prices) or indirectly (derived from prices) (Level 2); and

Inputs for the asset or liability that are not based on observable market data (unobservable inputs) (Level 3).

2021	Level 1 \$	Level 2 \$	Level 3 \$	Total \$
Financial Assets: Financial assets at fair value through profit or loss: Available-for-sale financial assets:				_
Listed investments	131,878 131,878	<u>-</u>	<u>-</u>	<u>131,878</u> 131,878
2020	Level 1 \$	Level 2 \$	Level 3	Total \$
Financial Assets: Financial assets at fair value through profit or loss: Available-for-sale financial assets:				
Listed investments	107,700 107,700	<u>-</u>	- <u>-</u>	107,700 107,700

# (c) Sensitivity Analysis - Interest rate risk

The Company has performed a sensitivity analysis relating to its exposure to interest rate risk at balance date. The sensitivity analysis demonstrates the effect on the current year results and equity which could result from a change in this risk.

As at balance date, the effect on loss and equity as a result of changes in the interest rate, with all other variables remaining constant would be as follows:

	2021	2020
	(\$)	(\$)
Change in loss – increase/(decrease):		
Increase in interest rate by 0.1%	(6,993)	(4,063)
Decrease in interest rate by 0.1%	6,993	4,063
Change in equity – increase/(decrease):		
Increase in interest rate by 0.1%	(6,993)	(4,063)
Decrease in interest rate by 0.1%	6,993	4,063

#### NOTE 26 NEW STANDARDS ADOPTED

#### **AASB 16 Leases**

The Company adopted AASB 16 for the year ended 30th June 2020.

Where leases have a term of less than 12 months or relate to low value assets, the Company has applied the optional exemptions to not capitalise these leases and instead account for the lease expense on a straight-line basis over the lease term.

In summary please note that for the year ending 30<sup>th</sup> June 2021 the company has a one year lease effective from 27 March 2021 with an option to extend for a further 2 years commencing on 27 March 2022. As there is no clear certainty that the company will extend the lease beyond 27 March 2022, the directors have elected for the year ended 30 June 2021 to apply for the optional exemption in relation to AASB 16 and not capitalise the lease instead the lease payments are expensed on a straight line basis over the lease term.

#### Directors' Declaration

The directors of the Company declare that:

- the accompanying financial statements and notes are in accordance with the Corporations Act 2001 and:
  - a) comply with Australian Accounting Standards and the Corporations Act 2001;
  - b) give a true and fair view of the financial position as at 30 June 2021 and performance for the year ended on that date of the Company; and
  - c) the audited remuneration disclosures set out in the Remuneration Report section of the Directors' Report for the year ended 30 June 2021 complies with section 300A of the Corporations Act 2001;
- 2) the Chief Financial Officer has declared pursuant to section 295A(2) of the Corporations Act 2001 that:
  - a) the financial records of the company for the financial year have been properly maintained in accordance with section 286 of the Corporations Act 2001;
  - b) the financial statements and the notes for the financial year comply with Australian Accounting Standards; and
  - c) the financial statements and notes for the financial year give a true and fair view;
- 3) in the directors' opinion, there are reasonable grounds to believe that the Company will be able to pay its debts as and when they become due and payable;
- 4) the directors have included in the notes to the financial statements an explicit and unreserved statement of compliance with International Financial Reporting Standards.

This declaration is made in accordance with a resolution of the Board of Directors.

**SIGNED: GEORGE SAKALIDIS** 

George Samulidia

MANAGING DIRECTOR

PERTH

Dated 30 September 2021



# Independent Audit Report to the members of Magnetic Resources NL

# Report on the Audit of the Financial Report

# **Opinion**

We have audited the financial report of Magnetic Resources NL (the Company), which comprises the statement of financial position as at 30 June 2021, the statement of profit or loss and other comprehensive income, the statement of changes in equity and the statement of cash flows for the year then ended, and notes to the financial statements, including a summary of significant accounting policies, and the directors' declaration.

In our opinion, the accompanying financial report of the Company is in accordance with the Corporations Act 2001, including:

- (i) giving a true and fair view of the Company's financial position as at 30 June 2021 and of its financial performance for the year then ended; and
- (ii) complying with Australian Accounting Standards and the Corporations Regulations 2001.

# **Basis for Opinion**

We conducted our audit in accordance with Australian Auditing Standards. Our responsibilities under those standards are further described as in the *Auditor's Responsibilities for the Audit of the Financial Report* section of our report. We are independent of the Company in accordance with the auditor independence requirements of the *Corporations Act 2001* and the ethical requirements of the Accounting Professional and Ethical Standards Board's APES 110 *Code of Ethics for Professional Accountants* (the code) that are relevant to our audit of the financial report in Australia. We have also fulfilled our other ethical responsibilities in accordance with the Code.

We confirm that the independence declaration required by the *Corporations Act 2001*, which has been given to the directors of the Company, would be in the same terms if given to the directors as at the time of this auditor's report.

We believe that the audit evidence we have obtained is sufficient and appropriate to provide a basis for our opinion.

# **Key Audit Matters**

Key audit matters are those matters that, in our professional judgement, were of most significance in our audit of the financial report of the current period. These matters were addressed in the context of our audit of the financial report as a whole, and in forming our opinion thereon, and we do not provide a separate opinion on these matters.

# **Expenditure**

Refer to Total Expenditure (\$6,809,185), accounting policy Note 1(iii), and Note 3 (other expenses)

# **Key Audit Matter**

Expenditure is a substantial figure in the financial statements of the Company, representing the majority of shareholder funds spent during the financial year.

Given this represents a significant volume of transactions, we considered it necessary to assess whether the Company's expenses had been accurately recorded, whether the services provided had been delivered in the appropriate period, and whether all expenses related to activities undertaken by Magnetic Resources NL.

#### How our audit addressed the matter

Our audit work included, but was not restricted to, the following:

- We completed a walkthrough test of the Company's expenses system and assessed related controls.
- We selected a systematic sample of expenses using different sampling methods, and vouched each item selected to invoices and other supporting documentation.
- We reviewed post year end payments and invoices to ensure that all goods and services provided during the financial year were recognised in expenses for the same period.
- For exploration expenses, we assessed which tenements the spending related to, to ensure funds were expended in relation to the Company's ongoing projects.

#### Other Information

The directors are responsible for the other information. The other information obtained at the date of this auditor's report is included in the annual report, but does not include the financial report and our auditor's report thereon.

Our opinion on the financial report does not cover the other information and accordingly we do not express any form of assurance conclusion thereon.

In connection with our audit of the financial report, our responsibility is to read the other information and, in doing so, consider whether the other information is materially inconsistent with the financial report or our knowledge obtained in the audit or otherwise appears to be materially misstated.

If, based on the work we have performed on the other information obtained prior to the date of this auditor's report, we conclude that there is a material misstatement of this other information, we are required to report that fact. We have nothing to report in this regard

#### Responsibilities of Directors for the Financial Report

The directors of the Company are responsible for the preparation of the financial report that gives a true and fair view in accordance with Australian Accounting Standards and the Corporations Act 2001 and for such internal control as the directors determine is necessary to enable the preparation of the financial report that gives a true and fair view and is free from material misstatement, whether due to fraud or error.

In preparing the financial report, the directors are responsible for assessing the Company's ability to continue as a going concern, disclosing, as applicable, matters related to going concern and using the going concern basis of accounting unless the directors either intend to liquidate the Company or to cease operations, or have no realistic alternative but to do so.

# Auditor's Responsibilities for the Audit of the Financial Report

Our objectives are to obtain reasonable assurance about whether the financial report as a whole is free from material misstatement, whether due to fraud or error, and to issue an auditor's report that includes our opinion. Reasonable assurance is a high level of assurance but is not a guarantee that an audit conducted in accordance with Australian Auditing Standards will always detect a material misstatement when it exists. Misstatements can arise from fraud or error and are considered material if, individually or in the aggregate, they could reasonably be expected to influence the economic decisions of users taken on the basis of the financial report.

As part of an audit in accordance with the Australian Auditing Standards, we exercise professional judgement and maintain professional scepticism throughout the audit. We also:

- Identify and assess the risks of material misstatement of the financial report, whether due to fraud or error, design and perform audit procedures responsive to those risks, and obtain audit evidence that is sufficient and appropriate to provide a basis for our opinion. The risk of not detecting a material misstatement resulting from fraud is higher than for one resulting from error, as fraud may involve collusion, forgery, intentional omissions, misrepresentations, or the override of internal control.
- Obtain an understanding of internal control relevant to the audit in order to design audit procedures that are
  appropriate in the circumstances, but not for the purpose of expressing an opinion on the effectiveness of the
  Company's internal control.
- Evaluate the appropriateness of accounting policies used and the reasonableness of accounting estimates and related disclosures made by the directors.
- Conclude on the appropriateness of the directors' use of the going concern basis of accounting and, based on the audit evidence obtained, whether a material uncertainty exists related to events or conditions that may cast significant doubt on the Company's ability to continue as a going concern. If we conclude that a material uncertainty exists, we are required to draw attention in our auditor's report to the related disclosures in the financial report or, if such disclosures are inadequate, to modify our opinion. Our conclusions are based on the audit evidence obtained up to the date of our auditor's report. However, future events or conditions may cause the Company to cease to continue as a going concern.
- Evaluate the overall presentation, structure and content of the financial report, including the disclosures, and whether the financial report represents the underlying transactions and events in a manner that achieves fair presentation.

We communicate with the directors regarding, among other matters, the planned scope and timing of the audit and significant audit findings, including any significant deficiencies in internal control that we identify during our audit.

We also provide the directors with a statement that we have complied with relevant ethical requirements regarding independence, and to communicate with them all relationships and other matters that may reasonably be thought to bear on our independence, and where applicable, related safeguards.

From the matters communicated with the directors, we determine those matters that were of most significance in the audit of the financial report of the current period and are therefore the key audit matters. We describe these matters in our auditor's report unless law or regulation precludes public disclosure about the matter or when, in extremely rare circumstances, we determine that a matter should not be communicated in our report because the adverse consequences of doing so would reasonably be expected to outweigh the public interest benefits of such communication.

# Report on the Remuneration Report

We have audited the Remuneration Report included in pages 21 to 27 of the directors' report for the year ended 30 June 2021. The directors of the Magnetic Resources NL are responsible for the preparation and presentation of the Remuneration Report in accordance with section 300A of the *Corporations Act 2001*. Our responsibility is to express an opinion on the Remuneration Report, based on our audit in accordance with Australian Auditing Standards.

# **Opinion**

In our opinion, the Remuneration Report of Magnetic Resources NL for the year ended 30 June 2021 complies with section 300A of the *Corporations Act 2001*.

**Elderton Audit Pty Ltd** 

Elderton Audit Pty Ltd

Rafay Nabeel Audit Director

30 September 2021

# **Other Information**

Location	TenementId	Status	Project	Equity % Held
WA	M38/1041	LIVE	NICHOLSON WELL JV	100%
WA	E70/3536	LIVE	JUBUK	Royalty Retained
WA	E70/4243	LIVE	RAGGED ROCK	Povalty Potained
WA	E70/4243 E70/4508	LIVE	KAURING	Royalty Retained
				Royalty Retained
WA	P39/5455	LIVE	HOMEWARD BOUND SOUTH	100%
WA	E37/1177	LIVE	MERTONDALE EAST	100%
WA	P38/4126	LIVE	HAWKS NEST	100%
WA	E70/4692	LIVE	MT JOY	Royalty Retained
WA	P38/4170	LIVE	DEFIANT BORE	100%
WA	E38/3100	LIVE	MT JUMBO	100%
WA	P39/5594	LIVE	KOWTAH	100%
WA	P39/5595	LIVE	KOWTAH	100%
WA	P39/5596	LIVE	KOWTAH	100%
WA	P39/5597	LIVE	KOWTAH	100%
WA	E37/1258	LIVE	MERTONDALE	100%
WA	P37/8687	LIVE	CHRISTMAS WELL	100%
WA	P37/8688	LIVE	CHRISTMAS WELL	100%
WA	P37/8689	LIVE	CHRISTMAS WELL	100%
WA	P37/8690	LIVE	CHRISTMAS WELL	100%
WA	P37/8691	LIVE	CHRISTMAS WELL	100%
WA	P37/8692	LIVE	CHRISTMAS WELL	100%
WA	P37/8693	LIVE	CHRISTMAS WELL	100%
WA	P37/8694	LIVE	CHRISTMAS WELL	100%
WA	P39/5617	LIVE	KOWTAH EAST	100%
WA	E38/3127	LIVE	HAWKS NEST	100%
WA	P38/4317	LIVE	MT JUMBO EAST	100%
WA	P38/4318	LIVE	MT JUMBO EAST	100%
WA	P38/4319	LIVE	MT JUMBO EAST	100%
WA	P38/4320	LIVE	MT JUMBO EAST	100%
WA	P38/4321	LIVE	MT JUMBO EAST	100%
WA	P38/4322	LIVE	MT JUMBO EAST	100%
WA	P38/4323	LIVE	MT JUMBO EAST	100%
	_		MT JUMBO EAST	
WA	P38/4324	LIVE		100%
WA	E38/3205	LIVE	HAWKS NEST EAST	100%
WA	P38/4346	LIVE	LADY JULIE	100%
WA	E38/3209	LIVE	MT AJAX	100%
WA	P38/4379	LIVE	LADY JULIE	100%
WA	P38/4380	LIVE	LADY JULIE	100%
WA	P38/4381	LIVE	LADY JULIE	100%
WA	P38/4382	LIVE	LADY JULIE	100%
WA	P38/4383	LIVE	LADY JULIE	100%
WA	P38/4384	LIVE	LADY JULIE	100%
WA	E37/1303	LIVE	NAMBI	100%
WA	P37/8905	LIVE	RAESIDE EAST	Royalty Retained

# **Financial Statements**

<sup>2</sup> g. 72	ı		ī	nancial Statements
WA	P37/8906	LIVE	RAESIDE EAST	Royalty Retained
WA	P37/8907	LIVE	RAESIDE EAST	Royalty Retained
WA	P37/8908	LIVE	RAESIDE EAST	Royalty Retained
WA	P37/8909	LIVE	BRAISER	100%
WA	P37/8910	LIVE	BRAISER	100%
WA	P37/8911	LIVE	BRAISER	100%
WA	P37/8912	LIVE	BRAISER	100%
WA	E37/1331	LIVE	MALCOLM	100%
WA	P37/9144	LIVE	HOMEWARD BOUND 1	100%
WA	P39/5928	LIVE	HOMEWARD BOUND 2	100%
WA	P39/5929	LIVE	HOMEWARD BOUND 3	100%
WA	P39/5931	LIVE	HOMEWARD BOUND 4	100%
WA	P39/5932	LIVE	HOMEWARD BOUND 5	100%
WA	P39/5933	LIVE	HOMEWARD BOUND 6	100%
WA	P39/5934	LIVE	HOMEWARD BOUND 7	100%
WA	P37/9204	LIVE	MALCOLM 1	100%
WA	P37/9205	LIVE	MALCOLM 2	100%
WA	P37/9206	LIVE	MALCOLM 3	100%
WA	P37/9207	LIVE	MALCOLM 4	100%
WA	E37/1367	LIVE	MELITA	100%
WA	E39/2125	LIVE	LITTLE WELL	100%
WA	E70/5276	LIVE	KAURING	Royalty Retained
WA	E70/5277	LIVE	KAURING	Royalty Retained
WA	P39/6134	LIVE	LITTLE WELL	100%
WA	P39/6135	LIVE	LITTLE WELL	100%
WA	P39/6136	LIVE	LITTLE WELL	100%
WA	P39/6137	LIVE	LITTLE WELL	100%
WA	P39/6138	LIVE	LITTLE WELL	100%
WA	P39/6139	LIVE	LITTLE WELL	100%
WA	P39/6140	LIVE	LITTLE WELL	100%
WA	P39/6141	LIVE	LITTLE WELL	100%
WA	P39/6142	LIVE	LITTLE WELL	100%
WA	P39/6143	LIVE	LITTLE WELL	100%
WA	P39/6144	LIVE	LITTLE WELL	100%
WA	P39/6175	LIVE	HOMEWARD BOUND 8	100%
WA	P39/6195	LIVE	MINARA	100%
WA	P39/6196	LIVE	MINARA	100%
WA	P39/6197	LIVE	MINARA	100%
WA	P39/6198	LIVE	MINARA	100%
WA	E70/5534	LIVE	TRAYNING	100%
WA	E70/5537	LIVE	BENJABERRING	100%
WA	E70/5538	LIVE	GODDARD	100%
WA	P39/6218	LIVE	MINARA	100%
WA	E37/1419	LIVE	MALCOLM 5	100%
WA	E70/5771	LIVE	AVON	100%

The following information was applicable as at 17 September 2021

# **Share and Partly Paid Share holdings**

Category (Size of Holding)	Fully Paid Ordinary Shares	Shares held	Partly-Paid Contributing Shares	Partly Paid Shares held
1 to 1,000	669	231,351	1,058	443,324
1,001 to 5,000	406	1,035,613	481	1,043,599
5,001 to 10,000	139	1,134,806	69	497,616
10,001 to 100,000	251	8,961,303	67	2,424,619
100,001 and over	123	206,810,417	16	16,009,704
Total	1,588	218,173,490	1,691	20,418,862

The number of shareholdings with less than marketable parcels is 352 shareholders holding 43,148 fully paid ordinary shares and 413 shareholders holding 63,469 partly paid contributing shares. There are no listed options.

# Substantial shareholders as at 17 September 2021:

Shareholder Name	Number of Shares	% of Issued Share Capital
OAN CHIM SENG	32,688,096	14.98
CHAN HIAN SIANG	29,064,538	13.32
DALE ALCOCK / TARGET RANGE	22,421,456	10.28
LIM CHOON KONG	15,076,083	6.91
Total	99,250,173	45.49

# Twenty largest shareholders – Quoted fully paid ordinary shares:

Position	Holder Name	Holding	% IC
1	MR CHIM SENG OAN	32,688,096	14.98%
2	MR HIAN SIANG CHAN	29,064,538	13.32%
3	TARGET RANGE PTY LTD	13,203,301	6.05%
4	MR CHOON KONG LIM	10,374,443	4.76%
5	CITICORP NOMINEES PTY LIMITED	9,218,900	4.23%
6		9,218,155	4.23%
	ALCOCK SUPERANNUATION FUND PTY LTD <alcock a="" c="" fund="" super=""></alcock>		
7	BNP PARIBAS NOMS PTY LTD <drp></drp>	8,667,901	3.97%
8	AVA CARTEL SDN BHD	7,590,302	3.48%
9	GFI INVESTMENTS PTY LTD <ward a="" c="" fund="" super=""></ward>	6,777,021	3.11%
10	REKA CEMERLANG SDN BHD	5,759,615	2.64%
11	MR LIM JIN HUEI ERIC	4,148,011	1.90%
12	MR SAM SCIE	4,046,985	1.85%
13	BNP PARIBAS NOMINEES PTY LTD <ib au="" drp="" noms="" retailclient=""></ib>	3,570,932	1.64%
14	MR AARON SIM KWANG LIANG	3,387,716	1.55%
15	COWARA PTY LTD	2,694,001	1.23%
16	MR CHIN HUAT LOO	2,588,694	1.19%
17	EMNJ PTY LTD	2,569,000	1.18%
18	MR CHUNG NENG WOON	2,088,313	0.96%
19	FAIRHAVEN (VIC) HOLDINGS PTY LTD	1,959,892	0.90%
20	EMNJ PTY LTD <lamorran a="" c="" fund="" super=""></lamorran>	1,954,005	0.90%
	Total	161,569,821	74.06%
	Total issued capital - selected security class(es)	218,173,490	100.00%

# Twenty largest shareholders – Quoted partly-paid contributing shares:

Position	Holder Name	Holding	% IC
1	GFI INVESTMENTS PTY LTD <ward a="" c="" fund="" super=""></ward>	4,311,081	21.11%
2	MR IAN RONALD BARON	2,051,999	10.05%
3	MR GEORGE SAKALIDIS & MRS JACQUELINE SAKALIDIS <sakalidis a="" c="" super=""></sakalidis>	2,040,333	9.99%
4	MR ROGER MICHAEL THOMSON & MRS ROSMARIE OLIVE THOMSON <thomson a="" c="" fund="" super=""></thomson>	2,000,000	9.79%
5	EMNJ PTY LTD <lamorran a="" c="" fund="" super=""></lamorran>	1,269,513	6.22%
6	MR GEORGE SAKALIDIS	958,114	4.69%
7	BRISPOT NOMINEES PTY LTD <house 1="" a="" c="" head="" no="" nominee=""></house>	725,930	3.56%
8	MR BRENTON GRAHAM TIELEMAN	500,000	2.45%
9	MR BARRINGTON DANCE & MS JEAN PATRICIA DANCE <the a="" c="" dance="" fund="" super=""></the>	450,000	2.20%
10	MR BARRINGTON DANCE	360,438	1.77%
11	EMNJ PTY LTD	280,059	1.37%
12	MEGGSIES PTY LTD	251,997	1.23%
13	AUTO MANAGEMENT PTY LTD	218,654	1.07%
14	PGC (2006) PTY LTD <exec (2006)="" a="" c="" employs="" sf=""></exec>	206,030	1.01%
15	GILPIN PARK PTY LTD	205,556	1.01%
16	MR ROBERT FRANCIS KAVANAGH	180,000	0.88%
17	MR PETER WILLIAM TAYLOR & MRS MAUREEN JUNE TAYLOR	100,000	0.49%
17	MR ANTHONY JOHN VETTER & MRS JEANNETTE VETTER	100,000	0.49%
17	MRS GAYNOR CHRISTENSEN	100,000	0.49%
18	MR CHOON KONG LIM	92,500	0.45%
19	MR ERIC ROBERT TERACE & MRS JUDITH FAY TERACE <r &="" a="" c="" fund="" j="" super="" terace=""></r>	91,666	0.45%
20	METEORIC RESOURCES NL	66,666	0.33%
	Total	16,560,536	81.10%
	Total issued capital - selected security class(es)	20,418,862	100.00%

#### Twenty largest option holders – All options are unquoted:

Option to acquire Fully Paid Ordinary Shares, expiry 31.12.2021

NAME	Expiry price	Number
MR GEORGE SAKALIDIS	\$0.377	1,500,000
MR ERIC JIN HUEI LIM	\$0.377	750,000
MR JULIEN SANDERSON	\$0.377	750,000
MR GEORGE SAKALIDIS	\$0.218	1,350,000
MR ERIC JIN HUEI LIM	\$0.218	750,000
MR JULIEN SANDERSON	\$0.218	350,000

Option to acquire Fully Paid Ordinary Shares, expiry 31.12.2024

NAME	Expiry price	Number
MR GEORGE SAKALIDIS	\$1.515	1,800,000

There are a total of 218,173,490 fully paid ordinary shares, 20,418,862 partly-paid contributing shares and 10,350,000 options on issue. Both the fully paid ordinary shares and partly-paid contributing shares are listed on Australian Securities Exchange Limited.

# **Buy-Back Plans**

The Company does not have any current on-market buy-back plans.

# **Voting Rights**

The voting rights attaching to ordinary shares are governed by the Constitution. On a show of hands every person present who is a Member or representative of a member shall have one vote and on a poll, every member present in person or by proxy or by attorney or duly authorised representative shall have one vote for each fully paid ordinary share held and a fraction of a vote for each partly-paid contributing share held. The fraction must be equivalent to the proportion which any amount paid (not credited) is of the total amounts paid (if any) and payable (excluding amounts credited). Any amounts paid in advance of a call are ignored when calculating these fractional voting rights. None of the options have any voting rights.