

SIEBERT

SIEBERT FINANCIAL CORP. | 2013 ANNUAL REPORT

SIEBERT FINANCIAL CORP.

Stability, Quality and Value

For more than 45 years, the Siebert name has stood for integrity, innovation and customer service in the financial services industry. Founded in 1969 by Muriel Siebert, who became the first woman member of the New York Stock Exchange in 1967, our firm became a discount broker on May 1, 1975, the first day NYSE members were allowed to negotiate commissions. We were also an early provider of online brokerage services.

In 1977, Ms. Siebert placed the firm in a blind trust for five years to serve as New York State's Superintendent of Banks, with responsibility for the safety and soundness of banks and other state chartered financial institutions, at the time the highest position in banking supervision or regulation ever achieved by a woman in New York State. During those years, she experienced first-hand the considerable responsibility involved in protecting other people's money. When she returned to her firm, that experience became the standard by which we do business at Siebert.

Our firm is characterized by conservative business principles and a policy of putting safety first, providing our retail clients with peace of mind, exceptional personal service, a variety of investment products and an array of online research and analytic tools. At Siebert, our mission is the pursuit and delivery of value — both for shareholders and clients. We pursue growth by playing to our strengths in select areas of activity, while making continual advancements in our approach to take advantage of ever-evolving opportunities in the brokerage and capital markets areas.

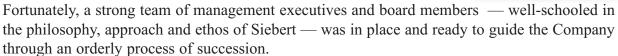


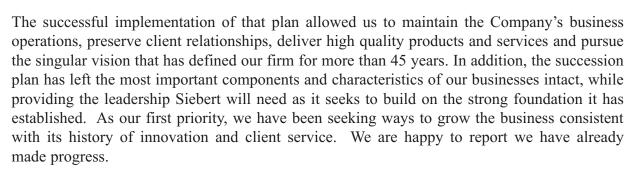
Building upon the legacy of our founder, Muriel "Mickie" Siebert.

May 2014

Dear Shareholders:

In 2013, the Company faced a historic transition. With the passing of our founder and CEO, a new chapter began for the Company.





A New Initiative

In April, we rolled out Siebert Investment Advisors, Inc. (SIA). Over the years, many of our clients expressed an interest in an advisory option. As we considered ways to engage more deeply and broaden our relationships with our retail clients, investment management was a logical area to consider.

To create the new offering we have teamed with Palladiem LLC and Brinker Capital, leading players in the advisory business. Palladiem was founded by the former senior management team and original founders of Lockwood Advisors, who net an average 25 years' industry experience. Palladiem LLC has over \$838 million in client assets under management, and was recently ranked third among the Top 50 emerging Registered Investment Advisor firms in the U.S. by Financial Planning Magazine. Brinker Capital is an investment management firm that for more than 20 years has provided customized investment products and services to high net worth individuals, employers, institutions and foundations. Our Siebert Investment Advisory clients will have access to Brinker's Destinations Mutual Fund Wrap Program, which offers asset allocation strategies targeting specific investment objectives.

This registered investment advisory subsidiary of Siebert Financial Corp. (SFC) will complement the services we have provided our client base of self-directed investors for more than 45 years. Now clients who want professional guidance and expertise can access an advisory service from an institution that has always stood for independence, value and service in the retail brokerage business.



The launch of Siebert Investment Advisors underscores our commitment to continuing to deliver useful, high quality financial services, and represents a major step in meeting our objective of adding to the strong legacy of innovation that the Company stands for.

The Siebert Businesses

Among the strengths of the Company are the areas of the financial services sector and multiple businesses in which the Company is active. Each has earned a respected position within its sector.

Retail Brokerage Services — Notably, the advent of SIA expands the offerings and capabilities of the Company's best known area of activity – retail investing services. Personal service, security, stability, a wide array of investment products and extensive online third-party research and analytic tools are hallmarks of the Company's retail brokerage offering. We outperform many of our competitors with our policy of negotiating pricing and margin interest rates; the high level of excess-SIPC protection we offer in concert with our clearing firm; our ability to provide clients with select fixed-income offerings. The Company's status as a leading client-focused, boutique discount brokerage firm has been enhanced in recent years as the SiebertNet website has been updated and mobile applications have been introduced.

Investment Banking — The Siebert Capital Markets (SCM) division provides high-quality brokerage services to institutional clients and investment banking services to corporations. Backed by the latest information, technology and systems, our traders and investment bankers offer value-added services to some of the nation's largest investment managers, corporations and public retirement systems. As a woman-owned business enterprise, we are often chosen to underwrite transactions by issuers that have diversity initiatives.

In 2013, the division acted as co-manager or underwriter in more than \$59 billion of global debt and equity offerings. SCM participated in debt and equity transactions for a number of U.S. companies in 2013, including AT&T Inc., Chevron Corporation, MetLife, Inc., Prudential Financial, Inc., and Twitter, Inc. to name a few.

Municipal Underwriting — Siebert Brandford Shank & Co., L.L.C. (SBS), our Company's 49 percent-owned affiliate, once again ranked as one of the nation's leading senior-managing underwriters of negotiated municipal new issues. Providing municipal underwriting and financial advisory services to state and local governments across the country, SBS has been the top-ranked minority/woman-owned municipal bond underwriter since 1998.

In 2013, a challenging year in the municipal bond market, SBS ranked 13th among senior managers of negotiated financings. SBS senior-managed more than \$5.9 billion in municipal financings and co-managed more than \$69 billion in 2013. The firm ranked second nationally for average deal size (\$181.4 million). In the first quarter of 2014, SBS rose to eighth place for negotiated senior managers and was the number one ranked senior manager nationally for negotiated airport and water-sewer financings. SBS secured 4.7% of the market share in the first quarter of 2014 and managed nine senior-managed issues totaling \$2.2 billion as compared to \$684 million and just 1.1% market share in the first quarter of 2013.*

^{*}Thomson Reuters and Securities Data Corporation



2013 Financial Performance

Total revenues for 2013 were \$16.4 million, a decrease of \$4.6 million, or 21.8%, from 2012. The 2013 net loss was \$5.91 million, or \$0.27 per share, compared with 2012's net loss of \$171,000, or \$0.01 per share. Clearly, this was a disappointing performance, especially given the progress we had made in 2012. Decreases in revenue impacted virtually every area of the firm. Commissions and fee income was down 18.4% as reduced levels of trading activity lowered average commission charged per trade. Investment banking revenues dropped by 38.3%, due to participation in fewer equity new issues. Income from our equity investment in SBS fell 87% as both volume and spreads declined in the municipal bond industry.

Despite a difficult year the Company had in 2013, we still have a strong debt free balance sheet as 55% of the Company's assets are highly liquid, held in cash and cash equivalents, and our net capital is more than 52 times greater than our required regulatory minimum. We have cut significant costs from our operations and reduced our overall cost structure to make the Company more efficient and effective and provide us with the ability to bring additional products and services to our more than 35,000 retail customers.

A Firm Legacy

Muriel Siebert left an incredible legacy with the Company she created and developed, one whose stewardship has passed to a new generation.

Yet the true measure of SFC is the great relevance and opportunity for continued growth that it still has within the financial services industry. First and foremost, we are focused on and active in efforts to continue building upon Siebert's strong foundation, growing its businesses, serving its clients and outperforming its competition.

We start this new chapter in Siebert's future with the same unyielding principles and basic tenets adopted by Muriel Siebert from inception — integrity, ethics, sound business practices, conservative management, investor security and fair play. We are also building upon the vibrant and active businesses whose performance and results we are dedicated to improving.

Finally, we offer our thanks to our steadfast clients, fellow shareholders, and loyal employees. We appreciate your trust and confidence.

Sincerely,

Suzanne Shank

Acting Chief Executive Officer

UNITED STATES SECURITIES AND EXCHANGE COMMISSION

Washington, D.C. 20549

Form 10-K

(Mark One)

☑ ANNUAL REPORT PURSUANT TO SECTION 13 OR 15(d)
OF THE SECURITIES EXCHANGE ACT OF 1934

For the fiscal year ended: December 31, 2013

☐ TRANSITION REPORT PURSUANT TO SECTION 13 OR 15(d OF THE SECURITIES EXCHANGE ACT OF 1934	l)
For the transition period fromto	
Commission file number 0-5703	

Siebert Financial Corp.

(Exact name of registrant as specified in its charter)

New York (State or other jurisdiction of incorporation or organization) 11-1796714 (I.R.S. Employer Identification No.)

885 Third Avenue, New York, New York (Address of principal executive offices)

10022 (Zip Code)

(212) 644-2400 Registrant's telephone number, including area code

Securities registered pursuant to Section 12(b) of the Exchange Act:

Title of each class

Name of each exchange on which registered

COMMON STOCK, PAR VALUE \$.01 PER SHARE

THE NASDAQ CAPITAL MARKET

Securities registered under Section 12(g) of the Exchange Act:

NONE

(Title of class)

Indicate by check mark if the registrant is a well-known seasoned issuer, as defined in Rule 405 of the Securities Act. YES \square NO \boxtimes Indicate by check mark if the registrant is not required to file reports pursuant to Section 13 or Section 15(d) of the Act. YES \square NO \boxtimes

Indicate by check mark whether the registrant (1) has filed all reports required to be filed by Section 13 or 15(d) of the Securities Exchange Act of 1934 during the preceding 12 months (or for such shorter period that the registrant was required to file such reports), and (2) has been subject to such filing requirements for the past 90 days. YES \boxtimes NO \square

Indicate by check mark whether the registrant has submitted electronically and posted on its corporate Web site, if any, every Interactive Data File required to be submitted and posted pursuant to Rule 405 of Regulation S-T during the preceding 12 months (or for such shorter period that the registrant was required to submit and post such files). YES \boxtimes NO \square

Indicate by check mark if disclosure of delinquent filers pursuant to Item 405 of Regulation S-K is not contained herein, and will not be contained, to the best of registrant's knowledge, in definitive proxy or information statements incorporated by reference in Part III of this Form 10-K or any amendment to this Form 10-K. ⊠

Indicate by check mark whether the registrant is a large accelerated filer, an accelerated filer, a non-accelerated filer or a smaller reporting company. See the definitions of "large accelerated filer," "accelerated filer" and "smaller reporting company" in Rule 12b-2 of the Exchange Act. (Check one):

Large accele	erated filer	· 🛘 Accelei	ated filer I	☐ Non-ac	celerated	filer L	→ Sma	aller repor	ting co	mpany	X
--------------	--------------	-------------	--------------	----------	-----------	---------	-------	-------------	---------	-------	---

Indicate by check mark whether the registrant is a shell company (as defined in Rule 12b-2 of the Act). YES □ NO ☒

The aggregate market value of the Common Stock held by non-affiliates of the registrant (based upon the last sale price of the Common Stock reported on the NASDAQ Capital Market as of the last business day of the registrant's most recently completed second fiscal quarter (June 30, 2013), was \$2,995,041.

The number of shares of the registrant's outstanding Common Stock, as of March 15, 2014, was 22,085,126 shares.

Documents Incorporated by Reference: Definitive Proxy Statement to be filed pursuant to Regulation 14A of the Exchange Act on or before April 30, 2014 is incorporated by reference into Part III.

Special Note Regarding Forward-Looking Statements

Statements in this Annual Report on Form 10-K, as well as oral statements that may be made by the Company or by officers, directors or employees of the Company acting on the Company's behalf, that are not statements of historical or current fact constitute "forward looking statements" within the meaning of the Private Securities Litigation Reform Act of 1995. Such forward looking statements involve risks and uncertainties and known and unknown factors that could cause the actual results of the Company to be materially different from historical results or from any future results expressed or implied by such forward looking statements, including without limitation: changes in general economic and market conditions; changes and prospects for changes in interest rates; fluctuations in volume and prices of securities; demand for brokerage and investment banking services; competition within and without the discount brokerage business, including the offer of broader services; competition from electronic discount brokerage firms offering greater discounts on commissions than the Company; the prevalence of a flat fee environment; decline in participation in corporate or municipal finance underwritings; limited trading opportunities; the method of placing trades by the Company's customers; computer and telephone system failures; the level of spending by the Company on advertising and promotion; trading errors and the possibility of losses from customer non-payment of amounts due; other increases in expenses and changes in net capital or other regulatory requirements. We undertake no obligation to publicly release the results of any revisions to these forward-looking statements which may be made to reflect events or circumstances after the date when such statements were made or to reflect the occurrence of unanticipated events. An investment in us involves various risks, including those mentioned above and those which are detailed from time to time in our Securities and Exchange Commission filings.

PART I

Item 1. BUSINESS

General Corporate Overview

Siebert Financial Corp.(NASDAQ: SIEB), is the holding company that conducts its retail discount brokerage and investment banking business through its wholly-owned subsidiary, Muriel Siebert & Co., Inc., a Delaware Corporation. Founded in 1967 by the late Muriel Siebert, the Company provides online and discount brokerage and related services to retail investors, and, through Siebert Capital Markets, offers Institutional clients equity execution services on an agency basis, as well as equity and fixed income underwriting and investment banking services. For purposes of this Annual Report, the terms "Siebert", "Company", "we", "us", and "our", refer to Siebert Financial Corp. and its consolidated subsidiaries, unless the context otherwise requires. SEC Filings for the Company are available through our website at www.siebertnet.com and Company public filings are available free of charge.

Muriel Siebert & Co., Inc also holds a 49% ownership interest in Siebert Brandford Shank & Co., LLC ("SBS"), the top ranked minority and women's business enterprise ("mwbe") in the tax exempt underwriting business in the United States.

The Retail Division

Discount Brokerage and Related Services. Siebert became a discount broker on May 1, 1975. Siebert believes that it has been in business and a member of The New York Stock Exchange, Inc. (the "NYSE") longer than any other discount broker. In 1998, Siebert began to offer its customers access to their accounts through SiebertNet, its Internet website. Siebert's focus in its discount brokerage business is to serve retail clients seeking a wide selection of quality investment services, including trading through a broker on the telephone, through a wireless device or via the Internet, at commissions that are substantially lower than those of full-commission firms. Siebert clears its securities transactions on a fully disclosed basis through National Financial Services Corp. ("NFS"), a wholly owned subsidiary of Fidelity Investments.

Siebert serves investors who make their own investment decisions. Siebert seeks to assist its customers in their investment decisions by offering a number of value added services, including easy access to account information. Siebert's representatives are available to assist customers with information via toll-free 800 service Monday through Friday between 7:30 a.m. and 7:30 p.m. Eastern Time. Through its SiebertNet, Mobile Broker, inter-active voice recognition and Siebert BrokerageExpress services, 24-hour access is available to customers.

Independent Retail Execution Services. Siebert and our clearing agent monitor order flow in an effort to ensure that we are getting the best possible trade executions for customers. Siebert does not make markets in securities, nor does it take positions against customer orders.

Siebert's equity orders are routed by its clearing agent in a manner intended to afford its customers the opportunity for price improvement on all orders. The firm also offers customers execution services through various electronic communication networks ("ECNs") for an additional fee. These systems give customers access to numerous ECNs before and after regular market hours. Siebert believes that its over-the counter executions consistently afford its customers the opportunity for price improvement.

Customers may also indicate online interest in buying or selling fixed income securities, including municipal bonds, corporate bonds, mortgage-backed securities, government sponsored enterprises, unit investment trusts or certificates of deposit. These transactions are serviced by registered representatives.

Retail Customer Service. Siebert believes that superior customer service enhances its ability to compete with larger discount brokerage firms and therefore provides retail customers, at no additional charge, with personal service via toll-free access to dedicated customer support personnel for all of its products and services. Customer service personnel are located in each of Siebert's branch offices. Siebert has retail offices in New York, New York; Jersey City, New Jersey; Boca Raton, Florida; and Beverly Hills, California. Siebert uses a proprietary Customer Relationship Management System that enables representatives, no matter where located, to view a customer's service requests and the response thereto. Siebert's telephone system permits the automatic routing of calls to the next available agent having the appropriate skill set.

Retirement Accounts. Siebert offers customers a variety of self-directed retirement accounts for which it acts as agent on all transactions. Custodial services are provided through an affiliate of NFS, the firm's clearing agent, which also serves as trustee for such accounts. Each IRA, SEP IRA, ROTH IRA, 401(k) and KEOGH account can be invested in mutual funds, stocks, bonds and other investments in a consolidated account.

Customer Financing. Customers margin accounts are carried through Siebert's clearing agent which lends customers a portion of the market value of certain securities held in the customer's account. Margin loans are collateralized by these securities. Customers also may sell securities short in a margin account, subject to minimum equity and applicable margin requirements, and the availability of such securities to be borrowed. In permitting customers to engage in margin, short sale or any other transaction, Siebert assumes the risk of its customers' failure to meet their obligations in the event of adverse changes in the market value of the securities positions. Both Siebert and its clearing agents reserve the right to set margin requirements higher than those established by the Federal Reserve Board.

Siebert has established policies with respect to maximum purchase commitments for new customers or customers with inadequate collateral to support a requested purchase. Managers have some flexibility in the allowance of certain transactions. When transactions occur outside normal guidelines, Siebert monitors accounts closely until their payment obligations are completed; if the customer does not meet the commitment, Siebert takes steps to close out the position and minimize any loss. Siebert has not had significant credit losses in the last five years.

Information and Communications Systems. Siebert relies heavily on the data technology platform provided by its clearing agent, NFS. This platform offers an interface to NFS' main frame computing system where all customer account records are kept and is accessible by Siebert's network. Siebert's systems also utilize browser based access and other types of data communications. Siebert's representatives use NFS systems, by way of Siebert's technology platform, to perform daily operational functions which include trade entry, trade reporting, clearing related activities, risk management and account maintenance.

Siebert's data technology platform offers services used in direct relation to customer related activities as well as support for corporate use. Some of these services include email and messaging, market data systems and third party trading systems, business productivity tools and customer relationship management systems. Siebert's branch offices are connected to the main offices in New York, New York and Jersey City, New Jersey via a virtual private network. Siebert's data network is designed with redundancy in case a significant business disruption occurs.

Siebert's voice network offers a call center feature that can route and queue calls for certain departments within the organization. Additionally, the systems call manager offers reporting and tracking features which enable staff to determine how calls are being managed, such as time on hold, call duration and total calls by agent.

To ensure reliability and to conform to regulatory requirements related to business continuity, Siebert maintains backup systems and backup data. However, in the event of a wide-spread disruption, such as a massive natural disaster, Siebert's ability to satisfy the obligations to customers and other securities firms could be significantly hampered or completely disrupted. For more information regarding Siebert's Business Continuity Plan, please visit our website at www.siebertnet.com or write to us at Muriel Siebert & Co., Inc., Compliance Department, 885 Third Avenue, Suite 3100, New York, NY 10022.

Our website has design, navigation, and functionality features such as:

- Informative trading screens: Customers can stay in touch while trading, double-check balances, positions and order status, see real time quotes, intraday and annual charts and news headlines automatically as they place orders.
- Multiple orders: Customers can place as many as 10 orders at one time.
- Tax-lot trading: Our online equity order entry screen allows customers to specify tax lots which display with cost basis and current gain/loss on a real-time positions page.
- Trailing stop orders: Customers can enter an order that trails the market as a percentage of share price or with a flat dollar value and the system will execute their instructions automatically.
- Contingent orders: Customers can place One-Triggers-Two Bracket and One-Cancels-Other Bracket orders.
- An easy-to-install desktop security program that may be installed to help protect against certain types of online fraud such as "keylogging" and "phishing."

The Capital Markets Division

Siebert's Capital Markets Group ("SCM") division serves as a co-manager, underwriting syndicate member, or selling group member on a wide spectrum of securities offerings for corporations and Federal agencies. The principal activities of the Capital Markets Division are investment banking and institutional equity execution services. SCM provides high-quality brokerage service to both institutional investors and issuers of equity and fixed-income securities.

Siebert, Brandford, Shank & Co., L.L.C.

Muriel Siebert & Co., Inc. ("Siebert") owns 49% of Siebert, Brandford, Shank & Co., L.L.C. ("SBS"), founded in 1996. The remaining 51% is owned by Napoleon Brandford III, its Chairman and Suzanne F. Shank, its President and Chief Executive Officer. SBS provides municipal underwriting and financial advisory services to state and local governments across the nation for the funding of education, housing, health services, transportation, utilities, capital facilities, redevelopment and general infrastructure projects, serving important issuers across the nation. SBS has offices across the nation.

Certain risks are involved in the underwriting of securities. Underwriting syndicates may agree to purchase securities at a discount from the initial public offering price. An underwriter is exposed to losses on the securities that it has committed to purchase if the securities must be sold below the cost to the syndicate. Under Federal securities laws, other laws and court decisions, an underwriter is exposed to substantial potential liability for material misstatements or omissions of fact in the prospectus used to describe the securities being offered.

Siebert Financial Corp. owns 33.3% of SBS Financial Products Company, LLC, a Delaware limited liability corporation formed in April, 2005, to engage in derivatives transactions related to the municipal bond transactions. SBSFPC has no derivatives positions as of December 31, 2013. Siebert and the principals of SBSFPC are planning to wind down the operations of SBSFPC in 2014.

Advertising, Marketing and Promotion

Siebert develops and maintains its retail customer base through printed advertising in financial publications, broadcast commercials over national and local cable TV channels. Additionally, a significant number of the firm's new accounts are developed directly from referrals by satisfied customers.

Competition

Siebert encounters significant competition from full-commission, online and discount brokerage firms, as well as from financial institutions, mutual fund sponsors and other organizations, many of which are significantly larger and better capitalized than Siebert. Although there has been consolidation in the industry in both the online and traditional brokerage business during recent years, Siebert believes that additional competitors such as banks, insurance companies, providers of online financial and information services and others will continue to be attracted to the online brokerage industry. Many of these competitors are larger, more diversified, have greater capital resources, and offer a wider range of services and financial products than Siebert. Some of these firms are offering their services over the Internet and have devoted more resources to and have more elaborate websites than Siebert. Siebert competes with a wide variety of vendors of financial services for the same customers. Siebert believes that its main competitive advantages are high quality customer service, responsiveness, cost and products offered, the breadth of product line and excellent executions.

Regulation

The securities industry in the United States is subject to extensive regulation under both Federal and state laws. The Securities and Exchange Commission ("SEC") is the Federal agency charged with administration of the Federal securities laws. Siebert is registered as a broker-dealer with the SEC, and is a member of the New York Stock Exchange ("NYSE") and the Financial Industry Regulatory Authority ("FINRA"). Much of the regulation of broker-dealers has been delegated to self-regulatory organizations, principally FINRA and national securities exchanges such as the NYSE, which is Siebert's primary regulator with respect to financial and operational compliance. These self-regulatory organizations adopt rules (subject to approval by the SEC) governing the industry and conduct periodic examinations of broker-dealers. Securities firms are also subject to regulation by state securities authorities in the states in which they do business. Siebert is registered as a broker-dealer in 50 states, the District of Columbia and Puerto Rico.

The principal purpose of regulation and discipline of broker-dealers is the protection of customers and the securities markets, rather than protection of creditors and stockholders of broker-dealers. The regulations to which broker-dealers are subject cover all aspects of the securities business, including training of personnel, sales methods, trading practices among broker-dealers, uses and safekeeping of customers' funds and securities, capital structure of securities firms, record keeping, fee arrangements, disclosure to clients, and the conduct of directors, officers and employees. Additional legislation, changes in rules promulgated by the SEC and by self-regulatory organizations or changes in the interpretation or enforcement of existing laws and rules may directly affect the method of operation and profitability of broker-dealers. The SEC, self-regulatory organizations and state securities authorities may conduct administrative proceedings which can result in censure, fine, cease and desist orders or suspension or expulsion of a broker-dealer, its officers or its employees.

As a registered broker-dealer and FINRA member organization, Siebert is required by Federal law to belong to the Securities Investor Protection Corporation ("SIPC") which provides, in the event of the liquidation of a broker-dealer, protection for securities held in customer accounts held by the firm of up to \$500,000 per customer, subject to a limitation of \$250,000 on claims for cash balances. SIPC is funded through assessments on registered broker-dealers. In addition, Siebert, through its clearing agent, has purchased from private insurers additional account protection in the event of liquidation up to the net asset value, as defined, of each account. Stocks, bonds, mutual funds and money market funds are included at net asset value for purposes of SIPC protection and the additional protection. Neither SIPC protection nor the additional protection insures against fluctuations in the market value of securities.

Siebert is also authorized by the Municipal Securities Rulemaking Board (the "MSRB") to effect transactions in municipal securities on behalf of its customers and has obtained certain additional registrations with the SEC and state regulatory agencies necessary to permit it to engage in certain other activities incidental to its brokerage business.

Margin lending arranged by Siebert is subject to the margin rules of the Board of Governors of the Federal Reserve System and the NYSE. Under such rules, broker-dealers are limited in the amount they may lend in connection with certain purchases and short sales of securities and are also required to impose certain maintenance requirements on the amount of securities and cash held in margin accounts. In addition, those rules and rules of the Chicago Board Options Exchange govern the amount of margin customers must provide and maintain in writing uncovered options.

Net Capital Requirements

As a registered broker-dealer, Siebert is subject to the SEC's Uniform Net Capital Rule (Rule 15c3-1) (the "Net Capital Rule"), which has also been adopted by the NYSE. The Net Capital Rule specifies minimum net capital requirements for all registered broker-dealers and is designed to measure financial integrity and liquidity. Failure to maintain the required regulatory net capital may subject a firm to suspension or expulsion by the NYSE and FINRA, certain punitive actions by the SEC and other regulatory bodies and, ultimately, may require a firm's liquidation.

Regulatory net capital is defined as net worth (assets minus liabilities), plus qualifying subordinated borrowings, less certain deductions that result from excluding assets that are not readily convertible into cash and from conservatively valuing certain other assets. These deductions include charges that discount the value of security positions held by Siebert to reflect the possibility of adverse changes in market value prior to disposition.

The Net Capital Rule requires notice of equity capital withdrawals to be provided to the SEC prior to and subsequent to withdrawals exceeding certain sizes. The Net Capital Rule also allows the SEC, under limited circumstances, to restrict a broker-dealer from withdrawing equity capital for up to 20 business days. The Net Capital Rule of the NYSE also provides that equity capital may not be drawn or cash dividends paid if resulting net capital would be less than 5 percent of aggregate debits.

Under applicable regulations, Siebert is required to maintain regulatory net capital of at least \$250,000. At December 31, 2013 and 2012, Siebert had net capital of \$13.0 million and \$16.7 million, respectively. Siebert claims exemption from the reserve requirement under Section 15c3-3(k)(2)(ii).

Employees

As of March 14, 2014, we had approximately 54 full-time employees, two of whom were corporate officers. None of our employees is represented by a union, and we believe that relations with our employees are good.

Item 1A. RISK FACTORS

Securities market volatility and other securities industry risk could adversely affect our business

Most of our revenues are derived from our securities brokerage business. Like other businesses operating in the securities industry, our business is directly affected by volatile trading markets, fluctuations in the volume of market activity, economic and political conditions, upward and downward trends in business and finance at large, legislation and regulation affecting the national and international business and financial communities, currency values, inflation, market conditions, the availability and cost of short-term or long-term funding and capital, the credit capacity or perceived credit-worthiness of the securities industry in the marketplace and the level and volatility of interest rates. We also face risks relating to trading losses, losses resulting from the ownership or underwriting of securities, counterparty failure to meet commitments, customer fraud, employee fraud, issuer fraud, errors and misconduct, failures in connection with the processing of securities transactions and litigation. A reduction in our revenues or a loss resulting from our underwriting or ownership of securities or sales or trading of securities could have a material adverse effect on our business, results of operations and financial condition. In addition, as a result of these risks, our revenues and operating results may be subject to significant fluctuations from quarter to quarter and from year to year.

Lower price levels in the securities markets may reduce our profitability.

Lower price levels of securities may result in (i) reduced volumes of securities, options and futures transactions, with a consequent reduction in our commission revenues, and (ii) losses from declines in the market value of securities we held in investment and underwriting positions. In periods of low volume, our levels of profitability are further adversely affected because certain of our expenses remain relatively fixed. Sudden sharp declines in market values of securities and the failure of issuers and counterparties to perform their obligations can result in illiquid markets which, in turn, may result in our having difficulty selling securities. Such negative market conditions, if prolonged, may also lower our revenues from investment banking and other activities. A reduction in our revenues from investment banking or other activities could have a material adverse affect on our business, results of operations and financial condition.

There is intense competition in the brokerage industry.

Siebert encounters significant competition from full-commission, online and other discount brokerage firms, as well as from financial institutions, mutual fund sponsors and other organizations many of which are significantly larger and better capitalized than Siebert. SBS also encounters significant competition from firms engaged in the municipal finance business. Over the past several years, price wars and lower commission rates in the discount brokerage business in general have strengthened our competitors. Siebert believes that such changes in the industry will continue to strengthen existing competitors and attract additional competitors such as banks, insurance companies, providers of online financial and information services, and others. Many of these competitors are larger, more diversified, have greater capital resources, and offer a wider range of services and financial products than Siebert. Siebert competes with a wide variety of vendors of financial services for the same customers. Siebert may not be able to compete effectively with current or future competitors.

Some competitors in the discount brokerage business offer services which we do not, including financial advice and investment management. In addition, some competitors have continued to offer lower flat rate execution fees that are difficult for any conventional discount firm to meet. Industry-wide changes in trading practices are expected to cause continuing pressure on fees earned by discount brokers for the sale of order flow. Many of the flat fee brokers impose charges for services such as mailing, transfers and handling exchanges which Siebert does not and also direct their execution to captive market makers. Continued or increased competition from ultra low cost, flat fee brokers and broader service offerings from other discount brokers could limit our growth or lead to a decline in Siebert's customer base which would adversely affect our business, results of operations and financial condition.

We are subject to extensive government regulation.

Our business is subject to extensive regulation in the United States, at both the Federal and state level. We are also subject to regulation by self–regulatory organizations and other regulatory bodies in the United States, such as the SEC, the NYSE, FINRA and the MSRB. We are registered as a broker-dealer in 50 states, the District of Columbia and Puerto Rico. The regulations to which we are subject as a broker-dealer cover all aspects of the securities business including: training of personnel, sales methods, trading practices, uses and safe keeping of customers' funds and securities, capital structure, record keeping, fee arrangements, disclosure and the conduct of directors, officers and employees. Failure to comply with any of these laws, rules or regulations, which may be subject to the uncertainties of interpretation, could result in civil penalties, fines, suspension or expulsion and have a material adverse effect on our business, results of operations and financial condition.

The laws, rules and regulations, as well as governmental policies and accounting principles, governing our business and the financial services and banking industries generally have changed significantly over recent years and are expected to continue to do so. We cannot predict which changes in laws, rules, regulations, governmental policies or accounting principles will be adopted. Any changes in the laws, rules, regulations, governmental policies or accounting principles relating to our business could materially and adversely affect our business, results of operations and financial condition.

We are subject to net capital requirements.

The SEC, FINRA, and various other securities and commodities exchanges and other regulatory bodies in the United States have rules with respect to net capital requirements which affect us. These rules have the effect of requiring that at least a substantial portion of a broker-dealer's assets be kept in cash or highly liquid investments. Our compliance with the net capital requirements could limit operations that require intensive use of capital, such as underwriting or trading activities. These rules could also restrict our ability to withdraw our capital, even in circumstances where we have more than the minimum amount of required capital, which, in turn, could limit our ability to implement growth strategies. In addition, a change in such rules, or the imposition of new rules, affecting the scope, coverage, calculation or amount of such net capital requirements, or a significant operating loss or any unusually large charge against net capital, could have similar adverse effects.

Our customers may fail to pay us.

A principal credit risk to which we are exposed on a regular basis is that our customers may fail to pay for their purchases or fail to maintain the minimum required collateral for amounts borrowed against securities positions maintained by them. We cannot assure you that the policies and procedures we have established will be adequate to prevent a significant credit loss.

We face risks relating to our investment banking activities.

Certain risks are involved in the underwriting of securities. Investment banking and underwriting syndicates agree to purchase securities at a discount from the public offering price. If the securities must be sold below the syndicate cost, an underwriter is exposed to losses on the securities that it has committed to purchase. In the last several years, investment banking firms increasingly have underwritten corporate and municipal offerings with fewer syndicate participants or, in some cases, without an underwriting syndicate. In these cases, the underwriter assumes a larger part or all of the risk of an underwriting transaction.

Under Federal securities laws, other laws and court decisions, an underwriter is exposed to substantial potential liability for material misstatements or omissions of fact in the prospectus used to describe the securities being offered. While municipal securities are exempt from the registration requirements of the Securities Act of 1933, underwriters of municipal securities are exposed to substantial potential liability for material misstatements or omissions of fact in the offering documents prepared for these offerings.

An increase in volume on our systems or other events could cause them to malfunction.

During 2013, we received and processed up to 60% of our trade orders electronically. This method of trading is heavily dependent on the integrity of the electronic systems supporting it. While we have never experienced a significant failure of our trading systems, heavy stress placed on our systems during peak trading times could cause our systems to operate at unacceptably low speeds or fail altogether. Any significant degradation or failure of our systems or the systems of third parties involved in the trading process (e.g., online and Internet service providers, record keeping and data processing functions performed by third parties, and third party software), even for a short time, could cause customers to suffer delays in trading. These delays could cause substantial losses for customers and could subject us to claims from these customers for losses. There can be no assurance that our network structure will operate appropriately in the event of a subsystem, component or software failure. In addition, we cannot assure you that we will be able to prevent an extended systems failure in the event of a power or telecommunications failure, an earthquake, terrorist attack, fire or any act of God. Any systems failure that causes interruptions in our operations could have a material adverse effect on our business, financial condition and operating results.

We rely on information processing and communications systems to process and record our transactions.

Our operations rely heavily on information processing and communications systems. Our system for processing securities transactions is highly automated. Failure of our information processing or communications systems for a significant period of time could limit our ability to process a large volume of transactions accurately and rapidly. This could cause us to be unable to satisfy our obligations to customers and other securities firms, and could result in regulatory violations. External events, such as an earthquake, terrorist attack or power failure, loss of external information feeds, such as security price information, as well as internal malfunctions such as those that could occur during the implementation of system modifications, could render part or all of these systems inoperative.

We may not be able to keep up pace with continuing changes in technology.

Our market is characterized by rapidly changing technology. To be successful, we must adapt to this rapidly changing environment by continually improving the performance, features and reliability of our services. We could incur substantial costs if we need to modify our services or infrastructure or adapt our technology to respond to these changes. A delay or failure to address technological advances and developments or an increase in costs resulting from these changes could have a material and adverse effect on our business, financial condition and results of operations.

We depend on our ability to attract and retain key personnel.

Our historical success was principally dependent on our founder, the late Muriel F. Siebert, our former Chairwoman, Chief Executive Officer and President, and our senior management. However, the appointment of Suzanne Shank as Acting Chief Executive Officer and Joseph Ramos as Chief Operating Officer has stabilized the Company after our loss of Ms. Siebert. In addition, the continued success of SBS may be dependent on the services of Napoleon Brandford III and Suzanne Shank both founding partners of SBS. The loss of the services of any of these individuals could significantly harm our business, financial condition and operating results.

Our principal shareholder may control many key decisions.

The estate of Ms. Muriel F. Siebert currently owns approximately 90% of our outstanding common stock. The executors of the estate, Jane Macon and Patricia Francy, who are both directors of the Company, have the power to elect the entire Board of Directors and, except as otherwise provided by law or our Certificate of Incorporation or by-laws, to approve any action requiring shareholder approval without a shareholders meeting.

There may be no public market for our common stock.

Only approximately 2,200,000 shares, or approximately 10% of our shares outstanding, are currently held by the public. Although our common stock is traded in The NASDAQ Capital Market, there can be no assurance that an active public market will continue.

Item 1B. UNRESOLVED STAFF COMMENTS

Not applicable.

Item 2. PROPERTIES

Siebert currently maintains five retail discount brokerage offices. Customers can visit these offices to obtain market information, place orders, open accounts, deliver and receive checks and securities, and obtain related customer services in person. Nevertheless, most of Siebert's activities are conducted on the Internet or by telephone and mail.

Siebert operates its business out of the following five leased offices:

Location	Approximate Office Area in Square Feet	Expiration Date of Current Lease	Renewal Terms
Corporate Headquarters, Retail and Investment Banking Office 885 Third Avenue New York, NY 10022	8,585	2/28/17	None
Retail Offices			
9701 Wilshire Boulevard, Suite 1111 Beverly Hills, CA 90212	1,189	10/31/15	None
4400 North Federal Highway Boca Raton, FL 33431	2,438	Month to Month	None
111 Pavonia Avenue ⁽¹⁾ Jersey City, NJ 07310	8,141	6/30/15	None
1217 South Flagler Drive, 3 rd Floor West Palm Beach, FL 33401	3,000	3/31/14	None

⁽¹⁾ Certain of our administrative and back office functions are performed at this location. We believe that our properties are in good condition and are suitable for our operations.

Item 3. LEGAL PROCEEDINGS

In a prior year, Siebert was named as one of the defendants in a class action pending in the United States District Court, Southern District of New York. The complaint was brought on behalf of a class of purchasers in a public offering by Lehman Brothers Holdings, Inc. of \$1,500,000,000 of 6.75% Subordinated Notes due 2017 (the "Notes") as to Siebert and certain smaller issuances of other securities. The complaint asserted that Siebert and other underwriters of the Notes violated Section 11 of the Securities Act of 1933 in that relevant offering materials were false and misleading. Siebert had agreed to purchase \$15 million of the Notes and \$462,953 of the other securities as an underwriter in the offerings. Siebert and the plaintiffs' class agreed to resolve all claims against Siebert in consideration of a \$1 million payment by Siebert in the prior year. Certain plaintiffs did not agree to a settlement or purchased securities which were not covered by the settlement. In 2013 all such claims were either dismissed or settled for an amount that was not material.

Siebert is party to certain other claims, suits and complaints arising in the ordinary course of business. In the opinion of management, all such claims, suits and complaints are without merit, or involve amounts which would not have a significant effect on the financial position of the Company.

Item 4. MINE SAFETY DISCLOSURES

Not applicable

PART II

Item 5. MARKET FOR REGISTRANT'S COMMON EQUITY, RELATED STOCKHOLDER MATTERS AND ISSUER PURCHASES OF EQUITY SECURITIES

Our common stock traded on the NASDAQ Global Market until June 29, 2011 when our common stock started trading on the NASDAQ Capital Market, under the symbol "SIEB". The high and low sales prices of our common stock reported by NASDAQ during the following calendar quarters were:

First Quarter - 2012.	\$ 1.94	\$ 1.35
Second Quarter - 2012	\$ 1.89	\$ 1.55
Third Quarter - 2012	\$ 1.90	\$ 1.40
Fourth Quarter - 2012	\$ 1.67	\$ 1.45
First Quarter – 2013	\$ 1.81	\$ 1.27
Second Quarter – 2013	\$ 1.75	\$ 1.35
Third Quarter – 2013	\$ 1.82	\$ 1.39
Fourth Quarter – 2013	\$ 1.77	\$ 1.43

On March 14, 2014, the closing price of our common stock on the NASDAQ Capital Market was \$2.24 per share. There were 130 holders of record of our common stock and more than 1,500 beneficial owners of our common stock on March 14, 2014.

On January 4, 2011, we received notice from The NASDAQ Stock Market stating that for more than 30 consecutive business days, the market value of publicly held shares closed below the minimum \$5 million required for continued listing on The NASDAQ Global Market under NASDAQ Rule 5450(b)(1)(C). Market value of publicly held shares is calculated by multiplying the publicly held shares, which is total shares outstanding less any shares held by officers, directors, or beneficial owners of more than 10%, by the closing bid price. The estate of Muriel F. Siebert owns approximately 90% of our outstanding common stock. The value of shares owned by Muriel F. Siebert's estate, and the value of shares beneficially owned by other officers and directors of the Company, is therefore excluded from the market value of publicly held shares of the Company.

NASDAQ Rule 5810(c)(3)(D) provided the Company a grace period of 180 calendar days, or until July 5, 2011, to regain compliance with The NASDAQ Stock Market requirement. As the market value of publicly held shares did not reach the required value during the grace period, our common stock was transferred to the NASDAQ Capital Market on June 29, 2011.

Dividend Policy

Our Board of Directors periodically considers whether to declare dividends. In considering whether to pay such dividends, our Board of Directors will review our earnings capital requirements, economic forecasts and such other factors as are deemed relevant. Some portion of our earnings will be retained to provide capital for the operation and expansion of our business.

Issuer Purchases Of Equity Securities

On January 23, 2008, our Board of Directors authorized the repurchase of up to 300,000 shares of our common stock. We will purchase shares from time to time, in our discretion, in the open market and in private transactions. We did not purchase shares in the fourth quarter of 2013.

A summary of our repurchase activity for the three months ended December 31, 2013 is as follows:

Period	Total Number Of Shares Purchased	Pa	age Price iid Per Share	Cumulative Number of Shares Purchased as Part of Publicly Announced Plans	Maximum Number of Shares That May Yet Be Purchased Under The Plan
October 2013	_	\$		129,137	170,863
November 2013	_	\$	_	129,137	170,863
December 2013		\$		129,137	170,863
Total	0	\$	0	129,137	170,863

Equity Compensation Plan Information

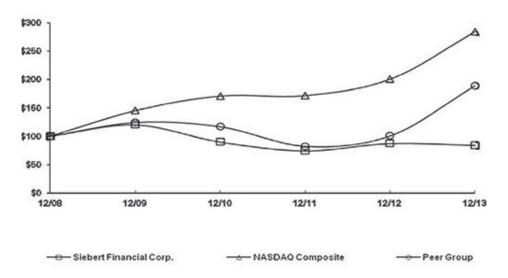
The following table sets forth information as of December 31, 2013 with respect to our equity compensation plans.

Plan Category	Number of Securities to be issued upon exercise of outstanding options, warrants and rights	 Weighted- average exercise price of outstanding options, warrants and rights	Number of Securities remaining available for issuance under equity compensation plans (excluding securities reflected in column (a))
Equity compensation plans approved by security holders	(a) 350,000	\$ (b) 3.10	(c) 1,700,000
Total	350,000	\$ 3.10	1,700,000

Our Performance

The graph below compares our performance from December 31, 2008 through December 31, 2013 against the performance of the NASDAQ Composite Index and a peer group. The peer group consists of A.B. Watley Group Inc., Ameritrade Holding Corporation, E*Trade Financial Corporation and The Charles Schwab Corporation.

COMPARISON OF 5 YEAR CUMULATIVE TOTAL RETURN* Among Siebert Financial Corp., the NASDAQ Composite Index, and a Peer Group



^{*\$100} invested on 12/31/08 in stock or index, including reinvestment of dividends. Fiscal year ending December 31.

Item 6. SELECTED FINANCIAL DATA

(In thousands except share and per share data)

The Following Selected Financial Information Should Be Read In Conjunction With Our Consolidated Financial Statements And The Related Notes Thereto.

	2013		2013		2012		2011			2010	2009	
Income statement data:												
Total Revenues	\$	16,401	\$	20,983	\$	20,199	\$	20,770	\$	25,390		
Net loss	\$	(5,912)	\$	(171)	\$	(5,379)	\$	(2,640)	\$	(1,183)		
Net loss per share of common stock												
Basic	\$	(0.27)	\$	(0.01)	\$	(0.24)	\$	(0.12)	\$	(0.05)		
Diluted	\$	(0.27)	\$	(0.01)	\$	(0.24)	\$	(0.12)	\$	(0.05)		
Weighted average shares outstanding (basic)		22,087,324		22,100,759		22,114,121		22,167,218		22,193,845		
Weighted average shares outstanding (diluted)		22,087,324		22,100,759		22,114,121		22,167,218		22,193,845		
Statement of financial condition data (at year end):												
Total liabilities excluding subordinated	\$	27,970	\$	33,456	\$	34,823	\$	40,103	\$	44,083		
borrowings	\$	2,861	\$	2,416	\$	3,599	\$	3,477	\$	4,695		
Stockholders' equity	\$	25,109	\$	31,040	\$	31,224	\$	36,626	\$	39,388		
Cash dividends declared on common shares	\$	0	\$	0	\$	0	\$	0	\$	0		

Item 7. MANAGEMENT'S DISCUSSION AND ANALYSIS OF FINANCIAL CONDITION AND RESULTS OF OPERATIONS

This discussion should be read in conjunction with our audited Consolidated Financial Statements and the Notes thereto contained elsewhere in this Annual Report.

Our working capital is invested primarily in money market funds, so that liquidity has not been materially affected. The recent financial crisis did have the effect of reducing participation in the securities market by our retail and institutional customers, which had an adverse effect on our revenues. While the stock market improved in 2013 our revenues did not. In 2012 we had one customer account generate commissions that accounted for 12% of the total revenue. The Company's expenses during 2013, 2012 and 2011 include the costs of an arbitration proceeding commenced by a former employee following the termination of his employment, which remains unresolved and are included as professional fees. The Company believes that the action is without merit, but the costs of defense have adversely affected the Company's results of operations and may continue to affect the results of operations until the action is completed. Income of our affiliate, SBS, decreased in 2013 to \$193,000 as a result of an decrease in the number of offerings by municipalities and spreads paid to investment banking firms. As a result, the Company's income from SBS decreased to \$94,000 in 2013. Competition in the brokerage industry remains intense.

The following table sets forth certain metrics as of December 31, 2013, 2012 and 2011, respectively, which we use in evaluating our business.

]		e Twelve Mont d December 31	
Retail Customer Activity:	2013		2012	2011
Total retail trades:	347,822		336,412	423,501
Average commission per retail trade:	\$ 23.46	\$	26.59	\$ 20.71
	As of Dec	embe	r 31,	
	 2013		2012	
Retail customer balances:				
Retail customer net worth (in billions):	\$ 7.3	\$	6.5	
Retail customer money market fund value (in billions):	\$ 1.1	\$	1.1	
Retail customer margin debit balances (in millions):	\$ 215.7	\$	190.9	
Retail customer accounts with positions:	35,591		41,572	

Description:

- Total retail trades represents retail trades that generate commissions.
- Average commission per retail trade represents the average commission generated for all types of retail customer trades.
- Retail customer net worth represents the total value of securities and cash in the retail customer accounts before deducting margin debits.
- Retail customer money market fund value represents all retail customers accounts invested in money market funds.
- Retail customer margin debit balances represents credit extended to our customers to finance their purchases against current positions.
- Retail customer accounts with positions represent retail customers with cash and/or securities in their accounts.

We, like other securities firms, are directly affected by general economic and market conditions including fluctuations in volume and prices of securities, changes and the prospect of changes in interest rates, and demand for brokerage and investment banking services, all of which can affect our profitability. In addition, in periods of reduced financial market activity, profitability is likely to be adversely affected because certain expenses remain relatively fixed, including salaries and related costs, portions of communications costs and occupancy expenses. Accordingly, earnings for any period should not be considered representative of earnings to be expected for any other period.

Competition continues to intensify among all types of brokerage firms, including established discount brokers and new firms entering the on-line brokerage business. Electronic trading continues to account for an increasing amount of trading activity, with some firms charging very low trading execution fees that are difficult for any conventional discount firm to meet. Some of these brokers, however, impose asset based charges for services such as mailing, transfers and handling exchanges which we do not currently impose, and also direct their orders to market makers where they have a financial interest. Continued competition could limit our growth or even lead to a decline in our customer base, which would adversely affect our results of operations. Industry-wide changes in trading practices, such as the continued use of Electronic Communications Networks, are expected to put continuing pressure on commissions/fees earned by brokers while increasing volatility.

We are a party to an Operating Agreement (the "Operating Agreement"), with Suzanne Shank and Napoleon Brandford III, the two individual principals (the "Principals") of SBSFPC. Pursuant to the terms of the Operating Agreement, the Company and each of the Principals made an initial capital contribution of \$400,000 in exchange for a 33.33% initial interest in SBSFPC. SBSFPC engages in derivatives transactions related to the municipal underwriting business. The Operating Agreement provides that profit and loss will be shared 66.66% by the Principals and 33.33% by us. SBSFPC has no derivative positions as of December 31, 2013. The Company and principals are planning to wind down the operations of SBSFPC in 2014.

On January 23, 2008, our Board of Directors authorized a buy back of up to 300,000 shares of our common stock. Under this program, shares are purchased from time to time, at our discretion, in the open market and in private transactions. During 2013 we repurchased 12,266 shares of common stock for an average price of \$1.56.

Critical Accounting Policies

We generally follow accounting policies standard in the brokerage industry and believe that our policies appropriately reflect our financial position and results of operations. Our management makes significant estimates that affect the reported amounts of assets, liabilities, revenues and expenses and the related disclosure of contingent assets and liabilities included in the financial statements. The estimates relate primarily to revenue and expense items in the normal course of business as to which we receive no confirmations, invoices, or other documentation, at the time the books are closed for a period. We use our best judgment, based on our knowledge of revenue transactions and expenses incurred, to estimate the amount of such revenue and expenses. Our management believes that its estimates are reasonable.

Results of Operations

Year Ended December 31, 2013 Compared to Year Ended December 31, 2012

Revenues. Total revenues for 2013 were \$16.4 million, a decrease of \$4.6 million, or 21.8%, from 2012. Commission and fee income decreased \$2.7 million, or 18.4%, from the prior year to \$11.9 million primarily due to a decrease in average commission charged per trade as a result of a decrease in retail options trading by one customer, which accounted for approximately 18% of total commission and fees in 2012, as well as an decrease in our institutional trading commissions and our commission recapture operations.

Investment banking revenues decreased \$1.5 million, or 38.3%, from the prior year to \$2.4 million in 2013 due to our participation in fewer new issues in the equity and debt capital markets.

Trading profits decreased \$384,000, or 16.3%, from the prior year to \$2.0 million in 2013 primarily due to a fixed income sales- trader being on medical leave.

Income from interest and dividends decreased \$14,000, or 18.4%, from the prior year to \$62,000 in 2013 primarily due to lower cash balances.

Expenses. Total expenses for 2013 were \$22.2 million, an increase of \$303,000, or 1.4%, from the prior year.

Employee compensation and benefit costs decreased \$783,000, or 7.8%, from the prior year to \$9.3 million in 2013. This decrease was due to lower commission and bonus payouts based on production offset by severance incurred to former key employees released in 2013.

Clearing and floor brokerage fees decreased \$360,000, or 13.1%, from the prior year to \$2.4 million in 2013 primarily due to lower retail trading volumes as well as execution charges for institutional equity customers.

Professional fees increased \$2.2 million, or 70.4% from the prior year to \$5.3 million in 2013 primarily due to an increase in legal fees relating to a dispute with a former employee.

Advertising and promotion expense decreased \$13,000, or 3.1%, from the prior year to \$405,000 in 2013 due to an increase in online advertising.

Communications expense decreased \$305,000, or 19.1%, from the prior year to \$1.3 million in 2013 due to the elimination of costs associated with the discontinuance of our website developed and maintained by a software vendor as of June 2012.

Occupancy costs increased \$139,000, or 15.3%, from the prior year to \$1.0 million in 2013 due to the our lease in our New York.

Impairment of intangibles of \$300,000 in 2013 was the result of the Company writing down the carrying value of its unamortized intangible asset in the fourth quarter of 2013 as management decided to substantially reduce the resources allocated to the WFN operation.

Write off of software development costs of \$433,000 in 2012 was due to the Company's discontinuation of its relationship with a software vendor on June 30, 2012, which had developed and maintained our website. As a result, the Company wrote off its remaining unamortized carrying value of development costs of \$433,000. Effective July 1, 2012, such services are provided by our clearing broker.

Other general and administrative expenses decreased \$129,000, or 5.4%, from the prior year to \$2.2 million in 2013 due to decreases in depreciation, computer security updates and registration expense offset by increases in office expenses, SIPC expense, state and local taxes and equipment repairs.

Income from our equity investment in SBS, an entity in which Siebert holds a 49% equity interest, for 2013 was \$94,000 compared to income of \$774,000 for 2012, a decrease of \$680,000, primarily due to SBS participating in less municipal bond offerings as senior- and co-manager. Losses from our equity investment in SBSFPC, an entity in which we hold a 33% equity interest, for 2013 was \$159,000 as compared to income of \$32,000 from the same period in 2012. This decrease was principally due to SBSFPC terminating swap position and mark to market positions. Results of operations of equity investees are considered to be integral to our operations and material to the results of operations.

Taxes. The tax provision for the year ended December 31, 2013 and 2012 was \$19,000 and \$34,000, respectively. The provision for income taxes for 2013 represents federal alternative minimum tax assessment relating to the year 2012. The provision for 2012 represents a state tax assessment of \$34,000 based on income relating to years 2007, 2008 and 2009 based on a tax examination completed by NewYork State in 2012. The Company has recorded a valuation allowance to fully offset our deferred tax asset at December 31, 2013 and 2012.

Results of Operations

Year Ended December 31, 2012 Compared to Year Ended December 31, 2011

Revenues. Total revenues for 2012 were \$21.0 million, an increase of \$784,000, or 3.9%, from 2011. Commission and fee income increased \$316,000, or 2.2%, from the prior year to \$14.6 million primarily due to an increase in average commission charged per trade as a result of an increase in retail options trading by one customer, which accounted for approximately 18% of total commission and fees, as well as an increase in our institutional trading commissions and our commission recapture operations offset by a decrease in margin debit rebate as a result of lower daily average debit balances and 12B-1 fees.

Investment banking revenues increased \$116,000, or 3.1%, from the prior year to \$3.9 million in 2012 due to our participation in more new issues in the equity and debt capital markets.

Trading profits increased \$355,000, or 17.7%, from the prior year to \$2.4 million in 2012 primarily due to an overall increase in institutional and retail customer trading volume primarily in the debt markets.

Income from interest and dividends decreased \$3,000, or 3.8%, from the prior year to \$76,000 in 2012 primarily due to lower cash balances.

Expenses. Total expenses for 2012 were \$21.9 million, a decrease of \$3.7 million, or 14.3%, from the prior year.

Employee compensation and benefit costs increased \$52,000, or 0.5%, from the prior year to \$10.0 million in 2012. This increase was due to increases in commissions paid based on production offset by the lower cost of health insurance and FICA as a well as compensation as a result in an across the board reduction in headcount.

Clearing and floor brokerage fees decreased \$100,000, or 3.5%, from the prior year to \$2.7 million in 2012 primarily due to lower retail trading volumes as well as execution charges for institutional equity customers.

Professional fees decreased \$2.0 million, or 38.6% from the prior year to \$3.1 million in 2012 primarily due to a decrease in legal fees relating to a dispute with a former employee offset by increases in consulting fees relating to our Information Technology department and our commission recapture business.

Advertising and promotion expense increased \$16,000, or 4.0%, from the prior year to \$418,000 in 2012 due to an increase in online advertising.

Communications expense decreased \$543,000, or 25.3%, from the prior year to \$1.6 million in 2012 due to a decrease in Bloomberg devices resulting from fewer employees in the Institutional Trading Department and the closing of our Surfside and Naples branches in Florida during the fourth quarter of 2011, as well as the elimination of costs associated with the discontinuance of our website developed and maintained by a software vendor as of June 2012.

Occupancy costs decreased \$188,000, or 17.2%, from the prior year to \$907,000 in 2012 due to the decrease in rents in our New Jersey office and decrease in our utilities costs as well as the closing of our Surfside and Naples branches in Florida during the fourth quarter of 2011.

Impairment of intangibles of \$300,000 in 2012 was the result of the Company writing down the carrying value of its unamortized intangible assets to fair value.

Write off of software development costs of \$433,000 was due to the Company's discontinuation of its relationship with a software vendor on June 30, 2012, which had developed and maintained our website. As a result, the Company wrote off its remaining unamortized carrying value of development costs of \$433,000. Effective July 1, 2012, such services are provided by our clearing broker.

Other general and administrative expenses decreased \$677,000, or 22.2%, from the prior year to \$2.4 million in 2012 due to an accrued reserve relating to any additional loss due to settlement of litigation and a decrease in depreciation, computer updates, data storage and SIPC dues, offset by increases in office expense, travel and entertainment, insurance & equipment repairs.

Income from our equity investment in SBS, an entity in which Siebert holds a 49% equity interest, for 2012 was \$774,000 compared to income of \$8,000 for 2011, an increase of \$766,000, primarily due to SBS participating in more municipal bond offerings as senior- and co-manager. Income from our equity investment in SBSFPC, an entity in which we hold a 33% equity interest, for 2012 was \$32,000 as compared to income of \$21,000 from the same period in 2011. This increase was principally due to a gain recorded by SBSFPC on termination of swap positions and marked to market of positions. Results of operations of equity investees is considered to be integral to our operations and material to the results of operations.

Taxes. The tax provision for the year ended December 31, 2012 and 2011 was \$34,000 and \$23,000, respectively. The provision for income taxes for 2012 represents a state assessment of \$34,000 based on income relating to years 2007, 2008 and 2009 based on a tax examination completed by New York State in 2012. The Company has recorded a valuation allowance to fully offset our deferred tax asset at December 31, 2012 and 2011.

Liquidity and Capital Resources

Our assets are highly liquid, consisting generally of cash and money market funds. Our total assets at December 31, 2013 were \$28.0 million, of which we regarded \$15.4 million, or 55.1%, as highly liquid.

Siebert is subject to the net capital requirements of the SEC, the NYSE and other regulatory authorities. At December 31, 2013, Siebert's regulatory net capital was \$13.0 million, which was \$12.7 million in excess of its minimum capital requirement of \$250,000.

Siebert has entered into a Secured Demand Note Collateral Agreement with SBS under which it is obligated to loan to SBS up to \$1.2 million on a subordinated basis collateralized by cash equivalents of approximately \$1.5 million as of December 31, 2013. Amounts obligated to be loaned by Siebert under the facility are reflected on our balance sheet as "cash equivalents - restricted". SBS pays Siebert interest on this amount at the rate of 4% per annum. The facility expires on August 31, 2015 at which time SBS is obligated to repay to Siebert any amounts borrowed by SBS thereunder.

Contractual Obligations

Below is a table that presents our obligations and commitments at December 31, 2013:

		P	ayme	ent Due By Perio	d					
		Less Than]	More Than	1
Contractual Obligations	Total	1 Year		1-3 Years		3-5 Years			Five Years	3
Operating lease obligations	\$ 1,887,000	\$ 710,000	\$	1,177,000	\$		0	\$		0

Off-Balance Sheet Arrangements

Retail customer transactions are cleared through clearing brokers on a fully disclosed basis. If customers do not fulfill their contractual obligations, the clearing broker may charge Siebert for any loss incurred in connection with the purchase or sale of securities at prevailing market prices to satisfy the customer obligations. Siebert regularly monitors the activity in its customer accounts for compliance with its margin requirements. Siebert is exposed to the risk of loss on unsettled customer transactions if customers and other counterparties are unable to fulfill their contractual obligations. There were no material losses for unsettled customer transactions in 2013.

Item 7A. QUANTITATIVE AND QUALITATIVE DISCLOSURES ABOUT MARKET RISK

Financial Instruments Held For Trading Purposes:

Through Siebert, we maintain inventories in exchange-listed equity securities and municipal securities on both a long and short basis. We did not have any short positions at December 31, 2013. The Company does not directly engage in derivative transactions, has no interest in any special purpose entity and has no liabilities, contingent or otherwise, for the debt of another entity except for Siebert's obligation under its Secured Demand Note Collateral Agreement of \$1.2 million executed in favor of SBS. SBS pays Siebert interest on this amount at the rate of 4% per annum. Siebert earned interest of \$48,000, \$48,000 and \$48,000 in 2013, 2012 and 2011, respectively, from SBS.

Financial Instruments Held For Purposes Other Than Trading:

We generally invest working capital temporarily in dollar denominated money market funds and commercial paper. These investments are not subject to material changes in value due to interest rate movements.

Retail customer transactions are cleared through clearing brokers on a fully disclosed basis. If customers do not fulfill their contractual obligations, the clearing broker may charge Siebert for any loss incurred in connection with the purchase or sale of securities at prevailing market prices to satisfy the customers' obligations. Siebert regularly monitors the activity in its customer accounts for compliance with its margin requirements. Siebert is exposed to the risk of loss on unsettled customer transactions if customers and other counterparties are unable to fulfill their contractual obligations. There were no material losses for unsettled customer transactions in 2013.

Item 8. FINANCIAL STATEMENTS AND SUPPLEMENTARY DATA

See financial statements and supplementary data required pursuant to this item beginning on page F-1 of this Annual Report on Form 10-K.

Item 9. CHANGES IN AND DISAGREEMENTS WITH ACCOUNTANTS ON ACCOUNTING AND FINANCIAL DISCLOSURE

None.

Item 9A. CONTROLS AND PROCEDURES

We carried out an evaluation, under the supervision and with the participation of management, including our Chief Executive Officer and Chief Financial Officer, of the effectiveness of the design and operation of our disclosure controls and procedures as of the end of the period covered by this report pursuant to Rule 13a-15 of Securities Exchange of 1934, as amended. Based on that evaluation, our management, including the Chief Executive Officer and Chief Financial Officer, concluded that our disclosure controls and procedures are effective to ensure that the information we are required to disclose in reports that we file or submit under the Securities Exchange Act of 1934, as amended, is recorded, processed, summarized and reported within the time periods specified in the rules and forms of the Securities and Exchange Commission and to ensure that information required to be disclosed is accumulated and communicated to our management, including our Chief Executive Officer and Chief Financial Officer, to allow timely decisions regarding timely disclosure.

Management's Report on Internal Control over Financial Reporting

Our management is responsible for establishing and maintaining adequate internal control over financial reporting (as that term is defined in Exchange Act Rule 13a-15(f)). To evaluate the effectiveness of our internal control over financial reporting, we use the framework in Internal Control—Integrated Framework issued (1992) by the Committee of Sponsoring Organizations of the Treadway Commission (the "COSO Framework"). Using the COSO Framework, our management, including our Chief Executive Officer and Chief Financial Officer, evaluated our internal control over financial reporting and concluded that our internal control over financial reporting was effective as of December 31, 2013.

Changes in Internal Control over Financial Reporting

There were no changes in our internal control over financial reporting during the most recently completed fiscal quarter that materially affected, or are reasonably likely to materially affect, our internal control over financial reporting.

Limitation of the Effectiveness of Internal Controls

None

Item 9B. OTHER INFORMATION

None

PART III

Item 10. DIRECTORS, EXECUTIVE OFFICERS AND CORPORATE GOVERNANCE

(a) Identification of Directors

This information is incorporated by reference from our definitive proxy statement to be filed by the Company pursuant to Regulation 14A on or prior to April 30, 2014.

(b) Identification of Executive Officers

Name	Age	Position
Suzanne Shank	52	Acting Chief Executive Officer
Joseph M. Ramos, Jr.	55	Executive Vice President, Chief Operating Officer, Chief Financial Officer and Secretary

Certain information regarding each executive officer's business experience is set forth below.

Suzanne Shank was appointed Acting Chief Executive Officer of Siebert Financial Corp on September 16, 2013. Ms. Shank has served as founder, President, and Chief Executive Officer of Siebert Brandford Shank & Co., L.L.C. (SBS), since its inception in October 1996. From 1991 to 1996, Ms Shank was a managing director at Grigsby Brandford & Co., Inc. From 1989 to 1991, Ms Shank was a vice president at M. R. Beal & Co. From 1987 to 1989, Ms Shank was an associate at James J. Lowrry & Co. Ms Shank was a structured engineer at General Dynamics from 1983 to 1985. Ms. Shank has served as a board member of the Municipal Securities Rulemaking Board (MSRB). Ms. Shank serves on the Municipal Executive Steering Committee for the Securities Industry and Financial Markets Association (SIFMA). Ms. Shank is active in numerous industry and civic organizations and serves on several boards. Ms. Shank is a graduate of The Wharton School, University of Pennsylvania with a Master of Business Administration degree in Finance, and the Georgia Institute of Technology with a Bachelor of Science degree in Civil Engineering.

Joseph M. Ramos, Jr. has been Executive Vice President, Chief Financial Officer and Assistant Secretary of Siebert since February 10, 2003, Chief Financial Officer of Siebert, Brandford, Shank, & Co., L.L.C. since April 20, 2009 and Chief Operating Officer Since June 10, 2013. From May 1999 to February 2002, Mr. Ramos served as Chief Financial Officer of Internet Financial Services, Inc. From November 1996 to May 1999, Mr. Ramos served as Chief Financial Officer of Nikko Securities International, Inc. From September 1987 to March 1996, Mr. Ramos worked at Cantor Fitzgerald and held various accounting and management positions, the last as Chief Financial Officer of their registered broker-dealer based in Los Angeles. From October 1982 to September 1987, Mr. Ramos was an audit manager for Deloitte & Touche LLP, a public accounting firm. Mr. Ramos is a Certified Public Accountant licensed in the State of New York.

(c) Compliance with Section 16(a) of the Exchange Act

This information is incorporated by reference from our definitive proxy statement to be filed pursuant to Regulation 14A on or prior to April 30, 2014.

(d) Code of Ethics

We have adopted a financial code of ethics that applies to our principal executive officer, principal financial officer, principal accounting officer and all other employees performing similar functions. This financial code of ethics is posted on our website. The Internet address for our website is http://www.siebertnet.com. We intend to satisfy the disclosure requirement under Item 5.05 of Form 8-K regarding an amendment to, or waiver from, a provision of this code of ethics by either filing a Form 8-K or posting such information on our website, at the address and location specified above, within four business days following the date of such amendment or waiver.

The information required by this item not set forth herein is incorporated by reference to our definitive proxy statement to be filed pursuant to Regulation 14A on or prior to April 30, 2014.

Item 11. EXECUTIVE COMPENSATION

The information required by this item is incorporated by reference from our definitive proxy statement to be filed pursuant to Regulation 14A on or prior to April 30, 2014.

Item 12. SECURITY OWNERSHIP OF CERTAIN BENEFICIAL OWNERS AND MANAGEMENT AND RELATED STOCKHOLDER MATTERS

The information required by this item is incorporated by reference from our definitive proxy statement to be filed pursuant to Regulation 14A on or prior to April 30, 2014.

Item 13. CERTAIN RELATIONSHIPS AND RELATED TRANSACTIONS, AND DIRECTOR INDEPENDENCE

The information required by this item is incorporated by reference from our definitive proxy statement to be filed pursuant to Regulation 14A on or prior to April 30, 2014.

Item 14. PRINCIPAL ACCOUNTING FEES AND SERVICES

The information required in this item is incorporated by reference from our definitive proxy statement to be filed pursuant to Regulation 14A on or prior to April 30, 2014.

PART IV

Item 15. EXHIBITS, FINANCIAL STATEMENT SCHEDULES

The exhibits required by Item 601 of Regulation S-K filed as part of, or incorporated by reference in, this Annual Report are listed in the accompanying Exhibit Index.

- (a) The following documents are filed as part of this report:
- 1. Financial Statements

The consolidated Financial statements for the year ended December 31, 2013 commence on page F-1 of this Annual Report on Form 10-K.

2. Financial Statement Schedules


None.

3. Exhibits

The exhibits required by Item 601 of Regulation S-K filed as part of, or incorporated by reference in, this report are listed in the accompanying Exhibit Index. Exhibit Numbers 10.1, 10.2 and 10.6 are management contracts, compensatory plans or arrangements.

INDEX TO CONSOLIDATED FINANCIAL STATEMENTS

	Page
SIEBERT FINANCIAL CORP.	
Report of Independent Registered Public Accounting Firm	F-1
Consolidated Statements of Financial Condition at December 31, 2013 and 2012	F-2
Consolidated Statements of Operations for each of the years in the three-year period ended December 31, 2013	F-3
Consolidated Statements of Changes in Stockholders' Equity for each of the years in the three-year period ended December 31, 2013	F-4
Consolidated Statements of Cash Flows for each of the years in the three-year period ended December 31, 2013	F-5
Notes to Consolidated Financial Statements	F-6
SIEBERT, BRANDFORD, SHANK & CO., L.L.C.	
Report of Independent Registered Public Accounting Firm	F-15
Statements of Financial Condition at December 31, 2013 and 2012	F-16
Statements of Operations for each of the years in the three-year period ended December 31, 2013	F-17
Statements of Changes in Members' Capital for each of the years in the three-year period ended December 31, 2013	F-18
Statements of Cash Flows for each of the years in the three-year period ended December 31, 2013	F-19
Notes to Financial Statements	F-20



REPORT OF INDEPENDENT REGISTERED PUBLIC ACCOUNTING FIRM

Board of Directors and Shareholders Siebert Financial Corp.

We have audited the accompanying consolidated statements of financial condition of Siebert Financial Corp. and subsidiaries (the "Company") as of December 31, 2013 and 2012, and the related consolidated statements of operations, changes in stockholders' equity and cash flows for each of the years in the three-year period ended December 31, 2013. These financial statements are the responsibility of the Company's management. Our responsibility is to express an opinion on these financial statements based on our audits.

We conducted our audits in accordance with the standards of the Public Company Accounting Oversight Board (United States). Those standards require that we plan and perform the audit to obtain reasonable assurance about whether the financial statements are free of material misstatement. The Company is not required to have, nor were we engaged to perform, an audit of its internal control over financial reporting. Our audits included consideration of internal control over financial reporting as a basis for designing audit procedures that are appropriate in the circumstances, but not for the purpose of expressing an opinion on the effectiveness of the Company's internal control over financial reporting. Accordingly, we express no such opinion. An audit also includes examining, on a test basis, evidence supporting the amounts and disclosures in the financial statements, assessing the accounting principles used and significant estimates made by management, as well as evaluating the overall financial statement presentation. We believe that our audits provide a reasonable basis for our opinion.

In our opinion, the financial statements referred to above present fairly, in all material respects, the consolidated financial position of Siebert Financial Corp. and subsidiaries as of December 31, 2013 and 2012, and the consolidated results of their operations and their cash flows for each of the years in the three-year period ended December 31, 2013, in conformity with accounting principles generally accepted in the United States of America.

/s/ EisnerAmper LLP

New York, New York March 31, 2014

SIEBERT FINANCIAL CORP. AND SUBSIDIARIES

CONSOLIDATED STATEMENTS OF FINANCIAL CONDITION

	Decem	er 31,			
ACCEPTEG	2013	_	2012		
ASSETS					
Cash and cash equivalents	\$ 15,424,000	\$	18,902,000		
Cash equivalents - restricted	1,532,000		1,532,000		
Receivable from brokers	1,105,000		1,923,000		
Securities owned, at fair value	406,000		255,000		
Furniture, equipment and leasehold improvements, net	712,000		312,000		
Investments in and advances to affiliates	8,022,000		9,304,000		
Prepaid expenses and other assets	751,000		900,000		
Intangibles, net	 18,000		328,000		
	\$ 27,970,000	\$	33,456,000		
LIABILITIES AND STOCKHOLDERS' EQUITY					
Liabilities:					
Accounts payable and accrued liabilities	\$ 2,861,000	\$	2,416,000		
Commitments and contingent liabilities - Note I					
Stockholders' equity: Common stock, \$.01 par value; 49,000,000 shares authorized, 23,211,846 shares issued, 22,085,126 and 22,097,392 shares outstanding at December 31, 2013 and 2012,					
respectively	232,000		232,000		
Additional paid-in capital	19,490,000		19,490,000		
Retained earnings	10,147,000		16,059,000		
Less: 1,126,720 and 1,114,454 shares of treasury stock, at cost, at December 31, 2013 and 2012, respectively	 (4,760,000)		(4,741,000)		
	 25,109,000	_	31,040,000		
	\$ 27,970,000	\$	33,456,000		

CONSOLIDATED STATEMENTS OF OPERATIONS

	Year Ended December 31,					
		2013		2012		2011
Revenue:						
Commissions and fees	\$	11,945,000	\$	14,630,000	\$	14,314,000
Investment banking		2,418,000		3,917,000		3,801,000
Trading profits		1,976,000		2,360,000		2,005,000
Interest and dividends		62,000	_	76,000	_	79,000
		16,401,000		20,983,000		20,199,000
Expenses:						
Employee compensation and benefits		9,262,000		10,045,000		9,993,000
Clearing fees, including floor brokerage		2,382,000		2,742,000		2,842,000
Professional fees		5,293,000		3,106,000		5,057,000
Advertising and promotion		405,000		418,000		402,000
Communications		1,296,000		1,601,000		2,144,000
Occupancy		1,046,000		907,000		1,095,000
Impairment of intangibles		300,000		300,000		
Write off of software development costs				433,000		
Other general and administrative		2,245,000		2,374,000		3,051,000
Provision for loss related to settlement of litigation						1,000,000
		22,229,000		21,926,000		25,584,000
(Loss) income from equity investees		(65,000)		806,000		29,000
Loss before income taxes		(5,893,000)		(137,000)		(5,356,000)
Provision for income taxes		19,000	_	34,000	_	23,000
Net loss	\$	(5,912,000)	\$	(171,000)	\$	(5,379,000)
Net loss per share of common stock – basic and diluted	\$	(0.27)	\$	(0.01)	\$	(0.24)
Weighted average shares outstanding – basic and diluted		22,087,324		22,100,759		22,114,121

CONSOLIDATED STATEMENTS OF CHANGES IN STOCKHOLDERS' EQUITY

		Common Stock			Treasur		
	Number Of Shares	\$.01 Par Value	Additional Paid -In Capital	Retained Earnings	Number Of Shares	Amount	Total
Balance - January 1, 2011 Net loss Treasury share	23,211,846	232,000	19,484,000	21,609,000 (5,379,000)	1,089,168	(4,699,000)	36,626,000 (5,379,000)
purchases			6,000		17,179	(29,000)	(29,000) 6,000
Balance - December 31, 2011 Net loss Treasury share	23,211,846	232,000	19,490,000	16,230,000 (171,000)	1,106,347	(4,728,000)	31,224,000 (171,000)
Balance - December 31, 2012 Net loss	23,211,846	232,000	19,490,000	16,059,000 (5,912,000)	8,107 1,114,454	(4,741,000)	(13,000) 31,040,000 (5,912,000)
Treasury share purchases	22 211 046	222.000	10.400.000	10.147.000	12,266	(19,000)	(19,000)
2013	23,211,846	232,000	19,490,000	10,147,000	1,126,720	(4,760,000)	25,109,000

CONSOLIDATED STATEMENTS OF CASH FLOWS

	Year Ended December 31,					
	_	2013		2012		2011
Cash Flows From Operating Activities:						
Net loss	\$	(5,912,000)	\$	(171,000)	\$	(5,379,000)
Adjustments to reconcile net loss to net cash used in operating activities:						
Depreciation and amortization		130,000		284,000		520,000
Loss (income) from equity investees		65,000		(806,000)		(29,000)
Distributions from equity investees		1,212,000		97,000		1,185,000
Write off of software development costs				433,000		
Impairment of intangibles		300,000		300,000		
Stock based compensation						6,000
Changes in:						
Securities owned, at fair value		(151,000)		(5,000)		866,000
Receivable from brokers		818,000		(890,000)		530,000
Income tax refund receivable		_		_		795,000
Prepaid expenses and other assets		149,000		(73,000)		(86,000)
Accounts payable and accrued liabilities		445,000		(1,183,000)		122,000
Net cash used in operating activities		(2,944,000)		(2,014,000)		(1,470,000)
Cash Flows From Investing Activities:						
Purchase of furniture, equipment and leasehold improvements		(520,000)		(262,000)		(21,000)
Distributions from equity investees		6,000				
(Payment) collection of advances made to equity investees		(1,000)		24,000		41,000
Net cash (used in) provided by investing activities		(515,000)	_	(238,000)	_	20,000
Cash Flows From Financing Activities:						
Purchase of treasury shares		(19,000)		(13,000)		(29,000)
Net decrease in cash and cash equivalents	_	(3,478,000)	_	(2,265,000)	_	(1,479,000)
Cash and cash equivalents - beginning of year		18,902,000		21,167,000		22,646,000
Cash and cash equivalents - end of year	\$	15,424,000	\$	18,902,000	\$	21,167,000
Supplemental Cash Flow Disclosures:		· · · ·				
Cash for:						
Income taxes paid (received), net	\$	19,000	\$	34,000	\$	(717,000)

SIEBERT FINANCIAL CORP. AND SUBSIDIARIES

NOTES TO CONSOLIDATED FINANCIAL STATEMENTS

NOTE A - SUMMARY OF SIGNIFICANT ACCOUNTING POLICIES

[1] Business and Principles of Consolidation:

Siebert Financial Corp. ("Financial"), through its wholly owned subsidiary, Muriel Siebert & Co., Inc. ("Siebert"), engages in the business of providing discount brokerage services for customers, investment banking services for institutional clients and trading securities for its own account. Siebert's Women Financial Network Inc. ("WFN") engaged in providing products, services and information devoted to women's financial need. In the fourth quarter of 2013, management decided to substantially reduce the resources allocated to the WFN operation (See Note D). The accompanying consolidated financial statements include the accounts of Financial and its subsidiaries. All significant intercompany accounts and transactions have been eliminated. Financial and Siebert collectively are referred to herein as the "Company".

Siebert Brandford Shank & Co., LLC ("SBS"), a municipal bond underwriting firm, and SBS Financial Products Company, LLC ("SBSFPC") a derivatives firm, are affiliates in which the Company has a 49% and 33% equity position, respectively, and are not controlled or majority owned by the Company, which are accounted for by the equity method of accounting (see Note B). The equity method provides that the Company records its share of the investees' earnings or losses in its results of operations with a corresponding adjustment to the carrying value of its investment. In addition, the investment is adjusted for capital contributions to and distributions from the investees. Operations of equity investees are considered integral to Financial's operations.

[2] Cash Equivalents:

Cash equivalents consist of highly liquid investments purchased with an original maturity of 3 months or less. Cash equivalents are carried at fair value and amount to \$14,839,000 and \$18,242,000 at December 31, 2013 and 2012, respectively, consisting of money market funds.

Cash equivalents – restricted of \$1,532,000 at December 31, 2013 and 2012 represents cash invested in a money market fund which serves as collateral for a secured demand note payable in the amount of \$1,200,000 to SBS (see Note H).

[3] Securities:

Securities owned are carried at fair value with realized and unrealized gains and losses reflected in trading profits. Siebert clears all its security transactions through unaffiliated clearing firms on a fully disclosed basis. Accordingly, Siebert does not hold funds or securities for, or owe funds or securities to, its customers. Those functions are performed by the clearing firms.

[4] Fair value of financial instruments:

Authoritative accounting guidance defines fair value, establishes a framework for measuring fair value and establishes a fair value hierarchy. Fair value is the price that would be received to sell an asset or paid to transfer a liability in an orderly transaction between participants at the measurement date. Fair value measurements are not adjusted for transaction costs. The fair value hierarchy prioritizes inputs to valuation techniques used to measure fair value into three levels:

- Level 1 Unadjusted quoted prices in active markets for identical assets or liabilities.
- Level 2 Inputs, other than quoted market prices, that are observable, either directly or indirectly, and reasonably available.
- Level 3 Unobservable inputs which reflect the assumptions that management develops based on available information about the assumptions market participants would use in valuing the asset or liability.

NOTE A - SUMMARY OF SIGNIFICANT ACCOUNTING POLICIES (CONTINUED)

The classification of financial instruments valued at fair value as of December 31, is as follows:

	2013	 2012
Financial Instrument	Level 1	Level 1
Cash equivalents	\$ 16,371,000	\$ 19,774,000
Securities	406,000	255,000
	\$ 16,777,000	\$ 20,029,000

Cash equivalents primarily represent investments in money market funds. Securities consist of common stock valued on the last business day of the period at the last available reported sales price on the primary securities exchange.

[5] Income Taxes:

The Company accounts for income taxes utilizing the asset and liability approach requiring the recognition of deferred tax assets and liabilities for the expected future tax consequences of net operating loss carryforwards and temporary differences between the basis of assets and liabilities for financial reporting purposes and tax purposes.

[6] Furniture, Equipment and Leasehold Improvements:

Furniture, equipment and leasehold improvements are stated at cost, net of accumulated depreciation and amortization. Depreciation is calculated using the straight-line method over the estimated useful lives of the assets, generally five years. Leasehold improvements are amortized over the shorter of the estimated useful life of the improvements or period of the lease.

[7] Advertising Costs:

Advertising costs are charged to expense as incurred.

[8] Use of Estimates:

The preparation of financial statements in conformity with accounting principles generally accepted in the United States of America requires management to make estimates and assumptions that affect the reported amounts of assets and liabilities and disclosure of contingent assets and liabilities at the date of the financial statements and the reported amounts of revenues and expenses during the reporting period. Actual results could differ from those estimates.

[9] Per Share Data:

Basic earnings (loss) per share is calculated by dividing net income (loss) by the weighted average outstanding common shares during the year. Diluted earnings per share is calculated by dividing net income by the number of shares outstanding under the basic calculation and adding all dilutive securities, which consist of options. As the Company incurred a net loss for each of the years ended December 31, 2013, 2012 and 2011, basic and diluted net loss per common share are the same for each year as the effect of stock options is anti-dilutive. In 2013, 2012 and 2011, 350,000, 400,000 and 1,228,200 common shares, respectively, issuable upon the exercise of options were not included in the computation.

[10] Revenue:

Commission revenues and related clearing expenses are recorded on a trade-date basis. Fees, consisting principally of revenue participation with the Company's clearing broker in distribution fees, and interest are recorded as earned.

Investment banking revenue includes gains and fees, net of syndicate expenses, arising from underwriting syndicates in which the Company participates. Investment banking management fees are recorded on the offering date, sales concessions on the settlement date and underwriting fees at the time the underwriting is completed and the income is reasonably determinable.

Trading profits are also recorded on a trade-date basis and principally represent riskless principal transactions which the Company, after receiving an order, buys or sells securities as principal and at the same time sells or buys the securities with a markup or markdown to satisfy the order.

Interest is recorded on an accrual basis and dividends are recorded on the ex-dividend date.

NOTE A - SUMMARY OF SIGNIFICANT ACCOUNTING POLICIES (CONTINUED)

[11] Stock-Based Compensation:

Share-based payments to employees, including grants of employee stock options, are recognized in the statement of operations as an operating expense, based on their fair values on the grant date. Share-based compensation costs are recognized on a straight-line basis over the requisite service periods of awards which would normally be the vesting period of the options. Cash flows resulting from the tax benefits of the tax deduction in excess of the compensation cost recognized for these options are classified as financing cash flows.

[12] Intangibles:

Purchased intangibles which have finite useful lives are principally being amortized using the straight-line method over estimated useful lives of three to five years. Domain names and other intellectual property which are deemed to have an indefinite useful life are not amortized but are tested for impairment annually or more frequently if events or changes in circumstances indicate that the asset might be impaired. The impairment test for indefinite-lived intangibles consists of a comparison of their fair value with their carrying amount (see notes A [14] and D).

[13] Valuation of Long-Lived Assets:

The Company evaluates the recoverability of its long-lived assets including amortizable intangibles and recognizes an impairment loss in the event the carrying value of these assets exceeds the estimated future undiscounted cash flows attributable to these assets. The Company assesses potential impairment to its long-lived assets when events or changes in circumstances indicate that its carrying value may not be recoverable. Should impairment exist, the impairment loss would be measured based on the excess of the carrying value of the assets over their fair value.

[14] New Accounting Standards:

In July 2012, the FASB issued amendments to the indefinite-lived intangible asset impairment guidance which provides an option for companies to use a qualitative approach to test indefinite-lived intangible assets for impairment if certain conditions are met. The amendments are effective for annual and interim indefinite-lived intangible asset impairment tests performed for fiscal years beginning after September 15, 2012 (early adoption is permitted). The implementation of the amended accounting guidance, which was adopted by the Company effective on January 1, 2013, did not have a material impact on the Company's financial statements.

NOTE B - INVESTMENT IN AFFILIATES

Investment in and advances to, equity in income of, and distributions received from, affiliates consist of the following:

December 31, 2013	SBS	SBSFPC	TOTAL
Investment and advances	\$ 7,832,000 \$ 94,000 \$ 1,212,000	\$\frac{190,000}{\$}\frac{(159,000)}{\$}\frac{6,000}{\$}	\$ 8,022,000 \$ (65,000) \$ 1,218,000
December 31, 2012	SBS	SBSFPC	TOTAL
Investment and advances Income from equity investees Distributions	\$ 8,950,000 \$ 774,000 \$ 95,000	\$ 354,000 \$ 32,000 \$ 2,000	\$ 9,304,000 \$ 806,000 \$ 97,000
December 31, 2011	SBS	SBSFPC	TOTAL
Income (loss) from equity investees	\$ 8,000 \$ 1,185,000	\$ 21,000 \$ —	\$ 29,000 \$ 1,185,000

Siebert and two individuals (the "Principals") formed SBS to undertake the tax-exempt underwriting business. The agreements with the Principals provide that profits will be shared 51% to the Principals and 49% to Siebert.

Pursuant to the terms of the Operating Agreement, Financial and each of the Principals own a 33.33% interest in SBSFPC which engages in derivatives transactions related to the municipal underwriting business. The Operating Agreement provides that income/(loss) be shared 66.66% by the Principals and 33.33% by Financial.

Summarized financial data of SBS is as follows:

	2013	2012	_	2011
Total assets, including secured demand note of 1,200,000 in each year due from Siebert	\$ 22,999,000	\$ 27,752,000		
Total liabilities, including subordinated liabilities \$1,200,000 in each year due to Siebert	7,083,000	9,555,000		
Total members' capital	15,916,000	18,197,000		
Regulatory minimum net capital requirement	250,000	250,000		
Total revenue	24,965,000	28,246,000	\$	26,441,000
Net income	193,000	1,579,000		17,000

During 2013, 2012 and 2011 Siebert charged SBS \$100,000, \$75,000, and \$75,000 respectively, for general and administrative services, which Siebert believes approximates the cost of furnishing such services. In addition, during each of the years 2013, 2012 and 2011, Siebert earned interest income of \$48,000 from SBS in connection with subordinated loans available or made to SBS and Siebert paid SBS interest earned on restricted cash equivalents of \$1,500, \$2,900 and \$2,500 in 2013, 2012 and 2011, respectively.

Siebert's share of undistributed earnings from SBS amounted to \$7,407,000 and \$8,524,000 at December 31, 2013 and 2012, respectively. Such amounts may not be immediately available for distribution to Siebert for various reasons including the amount of SBS's available cash, the provisions of the agreement between Siebert and the Principals and SBS's continued compliance with its regulatory net capital requirements.

Summarized financial data of SBSFPC is as follows:

		2013	2012	 2011
Total assets	\$	584,000	\$ 167,841,000	
Total liabilities		15,000	166,775,000	
Total members' capital		569,000	1,066,000	
Total revenue		(222,000)*	293,000	\$ 610,000
Net (loss) income		(478,000)	98,000	61,000

^{*}Negative balance was attributable to loss in derivative contracts.

During the quarter ended March 31, 2013 SBSFPC incurred a loss of \$241,000 on the write down in value of the derivative contracts with the City of Detroit to adjust their carrying value to the carrying value of the derivative contracts with the financial institution. In July 2013, as a result of the filing of a bankruptcy petition by the City of Detroit, SBSFPC unwound certain derivative contracts with a financial institution pursuant to the terms of the contracts. The contracts were recorded as liabilities with a carrying value of \$123,063,000. In connection therewith, SBSFPC assigned certain derivative contracts with the City of Detroit to the financial institution, which were recorded as assets with a carrying value of \$123,063,000. No gain or loss was recognized by SBSFPC as a result of the unwinding and assignment of these derivative contracts and SBSFPC has no continuing obligations or rights with respect to the derivative contracts.

At December 31, 2013 and 2012 SBSFPC had cumulative distributions in excess of cumulative earnings in the amount of \$631,000 and \$135,000, respectively, of which the Company's share was \$211,000 and \$45,000, respectively. The Company received distributions from SBSFPC of \$6,000 during 2013 which is shown on the statement of cash flows as an investing activity as it represents a return of capital.

Effective September 16, 2013, one of the Principals having 25.5% ownership in SBS and 33.3% interest in SBSFPC became the Company's Chief Executive Officer.

NOTE C - FURNITURE, EQUIPMENT AND LEASEHOLD IMPROVEMENTS, NET

Furniture, equipment and leasehold improvements consist of the following:

	December 31,			
		2013		2012
Equipment	\$	518,000	\$	527,000
Leasehold improvements		427,000		22,000
Furniture and fixtures		14,000		3,000
		959,000		552,000
Less accumulated depreciation and amortization		(247,000)		(240,000)
	\$	712,000	\$	312,000

Depreciation and amortization expense for the years ended December 31, 2013, 2012 and 2011 amounted to \$120,000, \$274,000 and \$510,000, respectively.

Due to the Company's discontinuation of its relationship with a software vendor on June 30, 2012, which had developed and maintained Siebert's website, the Company wrote-off remaining unamortized related software development costs of \$433,000. The unamortized carrying value of such development costs consisted of \$1,856,000 of cost net of \$1,423,000 of accumulation amortization. Effective July 1, 2012, such services are provided by the Company's clearing broker.

NOTE D - INTANGIBLE ASSETS

In 2000, WFN acquired the stock of WFN Women's Financial Network, Inc. ("WFN") and HerDollar.com, Inc., companies in the development stage which had yet to commence principal operations and had no significant revenue for aggregate consideration of \$2,310,000, including costs. The transactions were accounted for as purchases of assets consisting of domain name, website and content, and a non-compete agreement (the "Acquired Intangible Assets"). Related deferred tax assets attributable to net operating loss carryforwards of the acquired companies and deferred tax liabilities attributable to the excess of the statement bases of the acquired assets over their tax bases were reflected as an adjustment to the carrying amount of such intangibles (see Note E).

Intangible assets consist of the following:

	December 31, 2013					012		
A mortizable intensible assets:		Gross Carrying Amount		ccumulated mortization		Gross Carrying Amount		mortization ccumulated
Amortizable intangible assets: Website, content and non-compete Retail brokerage accounts	\$ 	1,850,000 2,638,000 4,488,000	\$ 	1,850,000 2,620,000 4,470,000	\$ 	1,850,000 2,638,000 4,488,000	\$ 	1,850,000 2,610,000 4,460,000
Unamortized intangible assets: Domain name/intellectual property	\$	0			\$	300,000		
Amortization expense			\$	10,000			\$	10,000

During 2012, the Company recorded impairment charges and wrote down the carrying value of its unamortized intangible assets by \$300,000, representing the excess of carrying value over its fair value due to a continuing decline in the Company's revenue attributable to such intangibles. As of December 31, 2012, the Company valued the domain name using the income approach methodology known as the relief from royalty method determined based on significant Level 3 inputs including a discount rate of 27%, long-term growth rate of 2% and royalty rate of 4%. The premise behind the valuation of these assets is that a buyer would be willing to pay a royalty for the right to use an established or recognized trade name in order to gain market acceptance, which a product or service otherwise might not enjoy.

During the fourth quarter of 2013, as a result of management's continuing strategic review of its operations, the Company determined to substantially reduce the amount of resources allocated to the WFN operation. Accordingly, the Company wrote off the \$300,000 remaining carrying value of the WFN domain name. No significant residual value is estimated for the asset.

NOTE E - INCOME TAXES

The Company files a consolidated federal income tax return with its subsidiaries.

Income tax expense consists of the following:

	Year Ended December 31,					
	2013					2011
Federal income tax expense:						
Current	\$	19,000	\$	_ 	\$	_
		19,000				
State and local:						
Current		_ 		34,000		23,000
				34,000		23,000
Total:						
Current		19,000		34,000		23,000
	\$	19,000	\$	34,000	\$	23,000

Reconciliation between the income tax benefit and income taxes computed by applying the statutory Federal income tax rate to loss before income taxes is as follows:

	Year Ended December 31,						
	2013		2012			2010	
Expected income tax benefit at statutory Federal tax rate (34%)	\$	(2,004,000)	\$	(47,000)	\$	(1,812,000)	
State and local taxes, net of Federal tax effect		(413,000)		22,000		(406,000)	
Increase in valuation allowance		2,342,000				2,177,000	
Permanent difference		46,000		36,000		36,000	
Other	_	48,000		23,000		28,000	
Income tax expense	\$	19,000	\$	34,000	\$	23,000	

NOTE E - INCOME TAXES (CONTINUED)

Deferred income taxes reflect the impact of temporary differences between the amounts of assets and liabilities for financial reporting purposes and their tax basis. The principal items giving rise to deferred tax assets (liabilities) are as follows:

	December 31,			
		2013		2012
Deferred tax asset:				
Net operating loss credit carryforwards	\$	4,670,000	\$	3,239,000
Alternative minimum tax carryforward		15,000		
Employee stock based compensation.		237,000		237,000
Retail brokerage accounts		281,000		362,000
Contribution carryover		347,000		345,000
Furniture, equipment and leasehold improvements		96,000		59,000
Accrued expenses		83,000		134,000
For investment in affiliate		1,001,000(a)		_
Accrued compensation and other		44,000		179,000
Valuation allowance		6,774,000 (6,774,000)		4,555,000 (4,432,000)
D.C. 1, 1111,				123,000
Deferred tax liability: Acquired intangible assets		<u> </u>		(123,000)
	\$	0	\$	0

(a) Attributable to non-deductible bonus accrued at December 31, 2013 by affiliate, which will be deductible in 2014.

Due to cumulative losses incurred by the Company during the current and prior two years, the Company is unable to conclude that it is more likely than not that it will realize its net deferred tax asset and, accordingly, has recorded a valuation allowance to fully offset its deferred tax asset at December 31, 2013 and 2012.

At December 31, 2013, the Company has state net operating loss carryforwards aggregating \$16 million, which expires through 2033 in various states. In addition, the Company has federal net operating loss carryforwards of \$10 million at December 31, 2013, which expires through 2033. The Company also has additional federal net operating loss carryforwards of \$471,000 at December 31, 2013 which is attributable to WFN and expires through 2020. Utilization of WFN's federal net operating loss carryforwards is subject to annual limitations under Section 382 of the Internal Revenue Code.

The Company applied the "more-likely-than not" recognition threshold to all tax positions taken or expected to be taken in a tax return which resulted in no unrecognized tax benefits reflected in the 2013 financial statements. The Company classifies interest and penalties that would accrue according to the provisions of relevant tax law as income taxes.

The provision for income taxes in 2013 represents a federal alternative minimum tax assessment of \$19,000, including \$4,000 of interest and penalties, relating to the year 2012. The provision for income taxes in 2012 represents a state tax assessment of \$34,000 relating to years 2007, 2008 and 2009 based on a tax examination completed by New York State in 2012. Tax years for 2010 and thereafter are subject to examinations by federal and state authorities. The Company is currently under tax examination by the States of New York and illinois for tax years 2010 and 2011.

NOTE F - STOCKHOLDERS' EQUITY

Siebert is subject to the SEC's Uniform Net Capital Rule (Rule 15c3-1), which requires the maintenance of minimum net capital. Siebert has elected to use the alternative method, permitted by the rule, which requires that Siebert maintain minimum net capital, as defined, equal to the greater of \$250,000 or 2 percent of aggregate debit balances arising from customer transactions, as defined. The Net Capital Rule of the New York Stock Exchange also provides that equity capital may not be withdrawn or cash dividends paid if resulting net capital would be less than 5% of aggregate debits. At December 31, 2013 and 2012, Siebert had net capital of approximately \$12,986,000 and \$16,692,000, respectively, as compared with net capital requirements of \$250,000. Siebert claims exemption from the reserve requirement under Section 15c3-3(k)(2)(ii).

On January 23, 2008, the Board of Directors of the Company authorized a buy back of up to 300,000 shares of common stock. Shares will be purchased from time to time in the open market and in private transactions. During 2011, 2012 and 2013, the Company repurchased 17,179, 8,107 and 12,266 shares of common stock at an average price of \$1.68, \$1.67 and \$1.56, respectively. As of December 31, 2013, 129,137 of common shares have been repurchased pursuant to such authorization.

NOTE G - OPTIONS

The Company's 2007 Long-Term Incentive Plan (the "Plan") authorizes the grant of options to purchase up to an aggregate of 2,000,000 shares, subject to adjustment in certain circumstances. Both non-qualified options and options intended to qualify as "Incentive Stock Options" under Section 422 of the Internal Revenue Code may be granted under the Plan. A Stock Option Committee of the Board of Directors administers the Plan. The committee has the authority to determine when options are granted, the term during which an option may be exercised (provided no option has a term exceeding 10 years), the exercise price and the exercise period. The exercise price shall not be less than the fair market value on the date of grant. No option may be granted under the Plan after December 2017. Generally, employee options vest 20% per year for five years and expire ten years from the date of grant. At December 31, 2013, options for 1,700,000 shares of common stock are available for grant under the Plan.

A summary of the Company's stock option transactions for the three years ended December 31, 2013 is presented below:

	2013 2012					2011				
			Weighted Average Exercise			Weighted Average Exercise		A	Veighted Average Exercise	
	Shares		Price	Shares		Price	Shares		Price	
Outstanding - beginning of the year	400,000	\$	3.33	1,228,200	\$	3.88	1,503,200	\$	4.14	
Expired	(25,000))	4.75	(828,200)	\$	4.14			_	
Forfeited	(25,000)		5.06				(275,000)	\$	5.33	
Outstanding - end of year (a)	350,000	\$	3.10	400,000	\$	3.33	1,228,200	\$	3.88	
Fully vested and exercisable at end of year (a)	350,000	\$	3.10	400,000	\$	3.33	1,228,200	\$	3.88	

(a) Weighted average remaining contractual terms of 4.25 years and no aggregate intrinsic value.

For the year ended December 31, 2013, 2012 and 2011, no stock options were granted.

As of December 31, 2013, there was no unrecognized compensation cost.

NOTE H - COMMITMENTS, CONTINGENCIES AND OTHER

- (1) Retail customer transactions are cleared through clearing brokers on a fully disclosed basis. If customers do not fulfill their contractual obligations, the clearing broker may charge Siebert for any loss incurred in connection with the purchase or sale of securities at prevailing market prices to satisfy the customer obligations. Siebert regularly monitors the activity in its customer accounts for compliance with its margin requirements. Siebert is exposed to the risk of loss on unsettled customer transactions if customers are unable to fulfill their contractual obligations. There were no material losses for unsettled customer transactions in 2013, 2012 or 2011. Credit risk represents the potential loss that would occur if counterparties fail to perform pursuant to the terms of their obligations. The Company is subject to credit risk to the extent a custodian or broker with whom it conducts business is unable to fulfill contractual obligations.
- (2) In a prior year, Siebert was named as one of the defendants in a class action pending in the United States District Court, Southern District of New York. The complaint was brought on behalf of a class of purchasers in a public offering by Lehman Brothers Holdings, Inc. of \$1,500,000,000 of 6.75% Subordinated Notes due 2017 (the "Notes") and certain smaller issuances of other securities. The complaint asserted that Siebert and other underwriters of the Notes violated Section 11 of the Securities Act of 1933 in that relevant offering materials were false and misleading. Siebert had agreed to purchase \$15 million of the Notes and \$462,953 of the other securities as an underwriter in the offerings. Siebert and the plaintiffs' class agreed to resolve all claims against Siebert in consideration of a \$1 million payment by Siebert, which was accrued and charged to expense in 2011 and paid in 2012. In the prior year certain plaintiffs did not agree to a settlement or purchased securities which were not covered by the settlement. In 2013, all such claims were either dismissed or settled for an amount that was not material.

NOTE H - COMMITMENTS, CONTINGENCIES AND OTHER (CONTINUED)

Siebert is party to certain other claims, suits and complaints arising in the ordinary course of business. In the opinion of management, all such claims, suits and complaints are without merit, or involve amounts which would not have a significant effect on the financial position or results of operations of the Company.

(3) The Company rents discount retail brokerage and other office space under long-term operating leases expiring in various periods through 2017. These leases call for base rent plus escalations for taxes and operating expenses.

Future minimum base rental payments under these operating leases are as follows:

Year Ending December 31,	Amount
2014	\$ 710,000
2015	615,000
2016	482,000
2017	80,000
	\$ 1,887,000

Rent expense, including escalations for operating costs, amounted to approximately \$1,046,000, \$907,000 and \$1,095,000 for the years ended December 31, 2013, 2012 and 2011, respectively. Rent is being charged to expense over the entire lease term on a straight-line basis.

- (4) Siebert sponsors a defined contribution retirement plan under Section 401(k) of the Internal Revenue Code that covers substantially all employees. Participant contributions to the plan are voluntary and are subject to certain limitations. Siebert may also make discretionary contributions to the plan. No contributions were made by Siebert in 2013, 2012 and 2011.
- (5) Siebert is party to a Secured Demand Note Collateral Agreement with SBS which obligates Siebert to lend SBS, on a subordinated basis, up to \$1,200,000. The secured demand note payable held by SBS and a related \$1,200,000 receivable due from SBS are included in investments in and advances to equity investees in the accompanying consolidated statement of financial condition. Amounts that Siebert is obligated to lend under this arrangement are collateralized by cash equivalents of \$1,532,000. Any amounts loaned will bear interest at 4% per annum and are repayable on August 31, 2015.
- (6) During 2012, commission income earned from one customer accounted for approximately 12% of total revenue.
- (7) In July 2013, Siebert extended its fully disclosed clearing agreement with its clearing broker through July 2017.

NOTE I - SUMMARIZED QUARTERLY FINANCIAL DATA (UNAUDITED)

2013						2012				
	First	Second	Third	Fourth	First	Second	Third	Fourth		
	Quarter	Quarter	Quarter	Quarter	Quarter	Quarter	Quarter	Quarter		
Revenue	\$ 4,266,000	4,278,000	3,666,000	4,191,000	\$ 6,553,000	\$ 5,625,000	\$4,073,000	\$4,732,000		
Net income (loss)	\$ (1,369,000)	(1,353,000)	(1,644,000)	(1,546,000)	\$ 625,000	\$ 447,000	\$ (912,000)	\$ (331,000)		
Earnings (loss) per										
share:										
Basic	\$ (.06)	(.06)	(.07)	(.07)	\$ 0.03	\$ 0.02	\$ (0.04)	\$ (0.01)		
Diluted	\$ (.06)	(.06)	(.07)	(.07)	\$ 0.03	\$ 0.02	\$ (0.04)	\$ (0.01)		

REPORT OF INDEPENDENT REGISTERED PUBLIC ACCOUNTING FIRM

Board of Managers Siebert, Brandford, Shank & Co., L.L.C. New York, New York

We have audited the accompanying statements of financial condition of Siebert, Brandford, Shank & Co., L.L.C. (the "Company") as of December 31, 2013 and 2012, and the related statements of operations, changes in members' capital and cash flows for each of the years in the three-year period ended December 31, 2013. These financial statements are the responsibility of the Company's management. Our responsibility is to express an opinion on these financial statements based on our audits.

We conducted our audits in accordance with the standards of the Public Company Accounting Oversight Board (United States). Those standards require that we plan and perform the audit to obtain reasonable assurance about whether the financial statements are free of material misstatement. The Company is not required to have, nor were we engaged to perform, an audit of its internal control over financial reporting. Our audits included consideration of internal control over financial reporting as a basis for designing audit procedures that are appropriate in the circumstances, but not for the purpose of expressing an opinion on the effectiveness of the Company's internal control over financial reporting. Accordingly, we express no such opinion. An audit also includes examining, on a test basis, evidence supporting the amounts and disclosures in the financial statements, assessing the accounting principles used and significant estimates made by management, as well as evaluating the overall financial statement presentation. We believe that our audits provide a reasonable basis for our opinion.

In our opinion, the financial statements referred to above present fairly, in all material respects, the financial position of Siebert, Brandford, Shank & Co., L.L.C. as of December 31, 2013 and 2012, and the results of its operations and its cash flows for each of the years in the three-year period ended December 31, 2013, in conformity with accounting principles generally accepted in the United States of America.

/s/ EisnerAmper LLP

New York, New York February 24, 2014

Statements of Financial Condition

	December 31,			
		2013		2012
ASSETS				
Cash and cash equivalents	\$	19,787,407	\$	12,510,002
Accounts receivable		562,147		958,060
Securities owned, at fair value		_		11,264,998
Due from broker		8,158		
Receivable from affiliate				36,309
Secured demand note		1,200,000		1,200,000
Furniture, equipment and leasehold improvements, net		822,133		1,024,528
Other assets	_	618,743		758,007
	\$	22,998,588	\$	27,751,904
LIABILITIES AND MEMBERS' CAPITAL				
Liabilities:				
Payable to affiliate	\$	28,264	\$	27,644
Due to broker				2,320,760
Accounts payable and accrued expenses		4,006,608		5,375,185
Bank overdraft		1,225,779		
Deferred rent	_	622,075		631,815
		5,882,726		8,355,404
Subordinated debt	_	1,200,000		1,200,000
Commitments - Note E				
Total liabilities		7,082,726		9,555,404
Members' capital	_	15,915,862	_	18,196,500
	\$	22,998,588	\$	27,751,904

Statements of Operations

	Years Ended December 31,		
	2013	2012	2011
Revenues:			
Investment banking	\$ 20,847,546	\$ 23,092,819	\$ 20,625,468
Trading profits	4,114,958	5,149,140	5,811,327
Interest and other	2,817	4,389	4,278
	24,965,321	28,246,348	26,441,073
Expenses:			
Employee compensation and benefits	18,619,549	20,541,452	19,878,202
Clearing fees	122,209	129,694	142,648
Communications	889,207	905,970	940,907
Occupancy	1,088,755	1,052,908	1,065,030
Professional fees	528,313	591,175	623,415
Interest	48,000	66,718	59,290
State and local income tax	36,326	78,706	120,907
General and administrative	3,440,071	3,300,549	3,593,466
	24,772,430	26,667,172	26,423,865
Net income	\$ 192,891	\$ 1,579,176	\$ 17,208

Statements of Changes in Members' Capital

Balance - January 1, 2011 Distributions to members Net income	\$ 19,211,152 (2,417,244) 17,208
Balance - December 31, 2011 Distributions to members Net income	 16,811,116 (193,792) 1,579,176
Balance - December 31, 2012 Distributions to members Net income	 18,196,500 (2,473,529) 192,891
Balance - December 31, 2013	\$ 15,915,862

Statements of Cash Flows

	Years Ended December 31,					
		2013		2012	_	2011
Cash flows from operating activities:						
Net income	\$	192,891	\$	1,579,176	\$	17,208
Adjustments to reconcile net income to net cash provided by/(used in) operating activities:						
Depreciation and amortization		250,154		266,093		256,161
Changes in:						
Accounts receivable		395,913		(739,538)		2,260,023
Due to/from broker		(2,328,918)		2,323,885		(508,730)
Securities owned, at fair value		11,264,998		(11,264,998)		11,816,604
Other assets		139,264		81,554		102,903
Payable to (receivable from) affiliates		36,929		(27,506)		(49,432)
Accounts payable and accrued expenses		(1,368,577)		(1,277,796)		(9,336,178)
Bank overdraft		1,225,779		_		_
Deferred rent		(9,740)		(54,848)		(54,888)
Net cash provided by/(used in) operating activities		9,798,693		(9,113,978)	_	4,503,671
Cash flows from investing activities:						
Purchase of leasehold improvements and equipment		(47,759)		(63,381)		(65,053)
Cash flows from financing activities:						
Distributions to members		(2,473,529)		(193,792)		(2,417,244)
Subordinated borrowings						6,000,000
Subordinated repayments	_	<u> </u>	_	(6,000,000)	_	
Net cash (used in)/provided by financing activities		(2,473,529)		(6,193,792)		3,582,756
Net increase/(decrease) in cash and cash equivalents		7,277,405		(15,371,151)		8,021,374
Cash and cash equivalents - beginning of year		12,510,002		27,881,153		19,859,779
Cash and cash equivalents - end of year	\$	19,787,407	\$	12,510,002	\$	27,881,153
Supplemental disclosures of cash flow information:						
Taxes paid	\$	28,177	\$	101,517	\$	154,726
Interest paid	\$	48,000	\$	66,718	\$	48,000

Notes to Financial Statements December 31, 2013 and 2012

NOTE A - ORGANIZATION AND SUMMARY OF SIGNIFICANT ACCOUNTING POLICIES

[1] Organization:

Siebert, Brandford, Shank & Co., L.L.C. ("SBS" or the "Company") engages in the business of tax-exempt underwriting and related trading activities. The Company qualifies as a Minority and Women Owned Business Enterprise in certain municipalities.

[2] Investment banking revenues:

Investment banking revenues include gains and fees, net of syndicate expenses, arising primarily from municipal bond offerings in which the Company acts as an underwriter or agent. Investment banking management fees are recorded on the offering date, sales concessions on the settlement date, and underwriting fees at the time the underwriting is completed and the income is reasonably determinable

[3] Investments:

Security transactions are recorded on a trade-date basis. Securities owned are valued at fair value. The resulting realized and unrealized gains and losses are reflected as trading profits.

Dividends are recorded on the ex-dividend date, and interest income is recognized on an accrual basis.

[4] Fair value:

Authoritative accounting guidance defines fair value, establishes a framework for measuring fair value and establishes a fair value hierarchy. Fair value is the price that would be received to sell an asset or paid to transfer a liability in an orderly transaction between market participants at the measurement date. Fair value measurements are not adjusted for transaction costs. The fair value hierarchy prioritizes inputs to valuation techniques used to measure fair value into three levels:

Level 1 Unadjusted quoted prices in active markets for identical assets or liabilities.

Level 2 Inputs other than quoted market prices that are observable, either directly or indirectly, and reasonably available.

Level 3 Unobservable inputs which reflect the assumptions that the managing members develop based on available information about the assumptions market participants would use in valuing the asset or liability.

The classification of financial instruments valued at fair value as of December 31, 2013 and 2012 is as follows:

		December 31, 2013	
	Level 1	Level 2	Total
Cash equivalents	\$ 19,787,407		\$ 19,787,407
		December 31, 2012	
	Level 1	Level 2	Total
Cash equivalents	\$ 12,327,108		\$ 12,327,108
Municipal Bonds		\$ 11,264,998	\$ 11,264,998
-	\$ 12,327,108	\$ 11,264,998	\$ 23,592,106

The fair value of municipal bonds is determined using recently executed transactions, market price quotations and pricing models that factor in, where applicable, interest rates and bond default risk spreads.

Notes to Financial Statements December 31, 2013 and 2012

NOTE A - ORGANIZATION AND SUMMARY OF SIGNIFICANT ACCOUNTING POLICIES (CONTINUED)

[5] Cash equivalents:

Cash equivalents represent short-term, highly liquid investments which are readily convertible to cash and have maturities of three months or less at time of purchase. Cash equivalents, which are valued at fair value, consist of money market funds which amounted to \$19,787,407 and \$12,327,108 at December 31, 2013 and 2012, respectively (Level 1). In January 2014, the Company transferred funds from its money market accounts to its bank account to cover the \$1,225,779 overdraft at December 31, 2013. The Company maintains its assets with financial institutions which may at times exceed federally insured limits. In the event of financial institutions insolvency, recovery of the assets may be limited.

[6] Furniture, equipment and leasehold improvements, net:

Furniture, equipment and leasehold improvements are stated at cost, net of accumulated depreciation and amortization. Depreciation is calculated using the straight-line method over the estimated useful lives of the assets, generally five years. Leasehold improvements are amortized over the period of the lease.

[7] Use of estimates:

The preparation of financial statements in conformity with accounting principles generally accepted in the United States of America requires management to make estimates and assumptions that affect the reported amounts of assets and liabilities and disclosure of contingent assets and liabilities at the date of the financial statements and the reported amounts of revenues and expenses during the reporting period. Actual results could differ from those estimates.

[8] Income taxes:

The Company is not subject to federal income taxes. Instead, the members are required to include in their income tax returns their respective share of the Company's income or loss. The Company is subject to tax in certain state and local jurisdictions. Deferred taxes are not significant.

NOTE B - SUBORDINATED BORROWINGS AND SECURED DEMAND NOTE RECEIVABLE

The subordinated debt at December 31, 2013 and December 31, 2012 consists of a Secured Demand Note Collateral Agreement payable to Muriel Siebert & Co., Inc. ("Siebert"), a member of the Company, in the amount of \$1,200,000 bearing 4% interest and due August 31, 2015. Interest expense paid to Siebert for each of the years ended December 31, 2013, 2012 and 2011 amounted to \$48,000.

The subordinated borrowings are available in computing net capital under the Securities and Exchange Commission's ("SEC") Uniform Net Capital Rule. To the extent that such borrowing is required for the Company's continued compliance with minimum net capital requirements, it may not be repaid.

The secured demand note receivable of \$1,200,000 is collateralized by cash equivalents of Siebert of approximately \$1,532,000 at both December 31, 2013 and December 31, 2012. Interest earned on the collateral paid by Siebert to SBS amounted to approximately \$1,500, \$2,900 and \$2,500 in 2013, 2012 and 2011, respectively.

Notes to Financial Statements December 31, 2013 and 2012

NOTE C - FURNITURE, EQUIPMENT AND LEASEHOLD IMPROVEMENTS, NET

Furniture, equipment, and leasehold improvements consist of the following:

	December 31,			
		2013		2012
Equipment	\$	896,376 1,659,740	\$	855,315 1,653,042
Less accumulated depreciation and amortization		2,556,116 1,733,983		2,508,357 1,483,829
	\$	822,133	\$	1,024,528

Depreciation and amortization expense for 2013, 2012 and 2011 amounted to \$250,154, \$266,093 and \$256,161, respectively.

NOTE D - NET CAPITAL

The Company is subject to the SEC's Uniform Net Capital Rule 15c3-1, which requires the maintenance of minimum net capital and that the ratio of aggregate indebtedness to net capital, both as defined, shall not exceed 15 to 1. At December 31, 2013 and 2012, the Company had net capital of \$18,271,172 and \$20,722,398, respectively, which was \$18,021,172 and \$20,472,398, respectively, in excess of its required net capital and its ratio of aggregate indebtedness to net capital was 0.16 and 0.09 to 1, respectively. The Company claims exemption from the reserve requirements under Section 15c-3-3(k)(2)(ii).

NOTE E - COMMITMENTS

The Company rents office space under long-term operating leases expiring through 2020. These leases call for base rent plus escalations for property taxes and other operating expenses. Future minimum base rent under these operating leases as of December 31, 2013 are as follows:

Year Ending December 31,	 Amount
2014	\$ 905,000
2015	800,000
2016	632,000
2017	459,000
2018	445,000
Thereafter	 593,000
	\$ 3,834,000

Rent expense, including taxes and operating expenses for 2013, 2012 and 2011 amounted to \$1,088,755, \$1,052,908 and \$1,065,030, respectively.

In prior years, the Company purchased leasehold improvements of approximately \$620,000 which were reimbursed by the landlord. The Company recorded such reimbursement as a credit to deferred rent liability, which is being recognized as a reduction of rental expense on a straight-line basis over the term of the lease.

Rent expense is being charged to operations on a straight-line basis resulting in a deferred rent liability which, including the reimbursement discussed above amounted to \$622,075 at December 31, 2013 and \$631,815 at December 31, 2012.

Notes to Financial Statements December 31, 2013 and 2012

NOTE F - ACCOUNTS PAYABLE AND ACCRUED EXPENSES

Accounts payable and accrued expenses consist of the following:

	December 31,		
	2013	2012	
Accounts payable	. ,	\$ 98,038 5,011,647 265,500	
	\$ 4,006,608	\$ 5,375,185	

NOTE G - OTHER

During each of 2012 and 2011, the Company was charged \$75,000 by Siebert for general and administrative services. During 2013 the Company was charged \$100,000 by Siebert for general and administrative services.

SIGNATURES

Pursuant to the requirements of Section 13 or 15(d) of the Securities Exchange Act of 1934, the registrant has duly caused this report to be signed on its behalf by the undersigned, thereunto duly authorized.

SIEBERT FINANCIAL CORP.

By: /s/ Suzanne Shank
Suzanne Shank

Acting Chief Executive Officer

Date: March 31, 2014

Pursuant to the requirements of the Securities Exchange Act of 1934, this report has been signed below by the following persons on behalf of the registrant and in the capacities and on the dates indicated.

Name	Title	Date
/s/ Suzanne Shank Suzanne Shank	Acting Chief Executive Officer (principal executive officer)	March 31, 2014
/s/ Joseph M. Ramos, Jr. Joseph M. Ramos, Jr.	Executive Vice President, Chief Operating Officer and Chief Financial Officer and Secretary (principal financial and accounting officer)	March 31, 2014
/s/ Patricia L. Francy Patricia L. Francy	Director	March 31, 2014
/s/ Jane H. Macon Jane H. Macon	Director	March 31, 2014
/s/ Robert P. Mazzarella Robert P. Mazzarella	Director	March 31, 2014
/s/ Nancy Peterson Hearn Nancy Peterson Hearn	Director	March 31, 2014

EXHIBIT INDEX

Exhibit No.	Description Of Document
2.1	Plan and Agreement of Merger between J. Michaels, Inc. ("JMI") and Muriel Siebert Capital Markets Group, Inc. ("MSCMG"), dated as of April 24, 1996 ("Merger Agreement") (incorporated by reference to Siebert Financial Corp.'s Annual Report on Form 10-K for the fiscal year ended December 31, 1996)
2.2	Amendment No. 1 to Merger Agreement, dated as of June 28, 1996 (incorporated by reference to Siebert Financial Corp.'s Annual Report on Form 10-K for the fiscal year ended December 31, 1996)
2.3	Amendment No. 2 to Merger Agreement, dated as of September 30, 1996 (incorporated by reference to Siebert Financial Corp.'s Annual Report on Form 10-K for the fiscal year ended December 31, 1996)
2.4	Amendment No. 3 to Merger Agreement, dated as of November 7, 1996 (incorporated by reference to Siebert Financial Corp.'s Annual Report on Form 10-K for the fiscal year ended December 31, 1996)
3.1	Certificate of Incorporation of Siebert Financial Corp., formerly known as J. Michaels, Inc. originally filed on April 9, 1934, as amended and restated to date (incorporated by reference to Siebert Financial Corp.'s Annual Report on Form 10-K for the fiscal year ended December 31, 1997)
3.2	By-laws of Siebert Financial Corp. (incorporated by reference to Siebert Financial Corp.'s Registration Statement on Form S- 1 (File No. 333-49843) filed with the Securities and Exchange Commission on April 10, 1998)
10.1**	Siebert Financial Corp. 1998 Restricted Stock Award Plan (incorporated by reference to Siebert Financial Corp.'s Annual Report on Form 10-K for the fiscal year ended December 31, 1997)
10.2**	Siebert Financial Corp. 1997 Stock Option Plan (incorporated by reference to Siebert Financial Corp.'s Annual Report on Form 10-K for the fiscal year ended December 31, 1996)
10.3	Siebert, Brandford, Shank & Co., LLC Operating Agreement, among Siebert, Brandford, Shank & Co., L.L.C., Muriel Siebert & Co., Inc., Napoleon Brandford III and Suzanne F. Shank, dated as of March 10, 1997 (incorporated by reference to Siebert Financial Corp.'s Annual Report on Form 10-K for the fiscal year ended December 31, 1996)
10.4	Services Agreement, between Siebert, Brandford, Shank & Co., L.L.C. and Muriel Siebert & Co., Inc., dated as of March 10, 1997 (incorporated by reference to Siebert Financial Corp.'s Annual Report on Form 10-K for the fiscal year ended December 31, 1996)
10.5	Operating Agreement of SBS Financial Products Company, LLC, dated effective as of April 19, 2005, by and among Siebert Financial Corp., Napoleon Brandford III and Suzanne Shank. (incorporated by reference to Siebert Financial Corp.'s Current Report on Form 8-K filed with the Securities and Exchange Commission on May 17, 2005)
10.6**	Siebert Financial Corp. 2007 Long-Term Incentive Plan (incorporated by reference to Siebert Financial Corp.'s Registration Statement on Form S-8 (File No. 333-144680) filed with the Securities and Exchange Commission on July 18, 2007)
10.7*	Fully Disclosed Clearing Agreement, by and between National Financial Services LLC and Muriel Siebert & Co., Inc. dated May 5, 2010. (incorporated by reference to Siebert Financial Corp.'s Quarterly Report on Form 10-Q filed with the Securities and Exchange Commission on August 16, 2010)
21	Subsidiaries of the registrant (incorporated by reference to Siebert Financial Corp.'s Annual Report on Form 10-K for the year ended December 31, 2001)
23	Consent of Independent Auditors
31.1	Certification of Suzanne Shank pursuant to Securities Exchange Act Rules 13a-14(a) and 15d-14(a), as adopted pursuant to Section 302 of the Sarbanes-Oxley Act of 2002
31.2	Certification of Joseph M. Ramos, Jr. pursuant to Securities Exchange Act Rules 13a-14(a) and 15d-14(a), as adopted pursuant to Section 302 of the Sarbanes-Oxley act of 2002.
32.1	Certification of Suzanne Shank of Periodic Financial Report under Section 906 of the Sarbanes-Oxley Act of 2002
32.2	Certification of Joseph M. Ramos, Jr. of Periodic Financial Report under Section 906 of the Sarbanes-Oxley Act of 2002

- * Portions of the indicated document have been afforded confidential treatment and have been filed separately with the Securities and Exchange Commission pursuant to Rule 24b-2 of the General Rules and Regulations promulgated under the Securities Exchange Act of 1934, as amended.
- ** Management contract or compensatory plan or arrangement.

EXHIBIT 23

CONSENT OF INDEPENDENT REGISTERED PUBLIC ACCOUNTING FIRM

We consent to the incorporation by reference in the Registration Statements (Form S-8 No. 333-144680, No. 333-43837, No. 333-43839, No. 333-72939 and No. 333-102701, and Form S-3 No. 333-81037) of Siebert Financial Corp. and in the related prospectus of our report dated March 31, 2014 with respect to the consolidated financial statements of Siebert Financial Corp. and our report dated February 24, 2014 with respect to the financial statements of Siebert, Brandford, Shank & Co., L.L.C. included in this Annual Report on Form 10-K for the year ended December 31, 2013.

/s/ EisnerAmper LLP

New York, New York March 31, 2014

CERTIFICATION PURSUANT TO EXCHANGE ACT RULE 13a-14(a) AND 15d-14(a), AS ADOPTED PURSUANT TO SECTION 302 OF THE SARBANES-OXLEY ACT OF 2002

I, Suzanne Shank, certify that:

(principal executive officer)

- 1. I have reviewed this annual report on Form 10-K of Siebert Financial Corp.;
- 2. Based on my knowledge, this report does not contain any untrue statement of a material fact or omit to state a material fact necessary to make the statements made, in light of the circumstances under which such statements were made, not misleading with respect to the period covered by this report;
- 3. Based on my knowledge, the financial statements, and other financial information included in this report, fairly present in all material respects the financial condition, results of operations and cash flows of the registrant as of, and for, the periods presented in this report;
- 4. The registrant's other certifying officer and I are responsible for establishing and maintaining disclosure controls and procedures (as defined in Exchange Act Rules 13a-15(e) and 15d-15(e)) and internal control over financial reporting (as defined in Exchange Act Rules 13a-15(f) and 15d-15(f)) for the registrant and have:
 - (a) Designed such disclosure controls and procedures, or caused such disclosure controls and procedures to be designed under our supervision, to ensure that material information relating to the registrant, including its consolidated subsidiaries, is made known to us by others within those entities, particularly during the period in which this report is being prepared;
 - (b) Designed such internal control over financial reporting, or caused such internal control over financial reporting to be designed under our supervision, to provide reasonable assurance regarding the reliability of financial reporting and the preparation of financial statements for external purposes in accordance with generally accepted accounting principles;
 - I Evaluated the effectiveness of the registrant's disclosure controls and procedures and presented in this report our conclusions about the effectiveness of the disclosure controls and procedures, as of the end of the period covered by this report based on such evaluation; and
 - (d) Disclosed in this report any change in the registrant's internal control over financial reporting that occurred during the registrant's most recent fiscal quarter (the registrant's fourth fiscal quarter in the case of an annual report) that has materially affected, or is reasonably likely to materially affect, the registrant's internal control over financial reporting; and
- 5. The registrant's other certifying officer and I have disclosed, based on our most recent evaluation of internal control over financial reporting, to the registrant's auditors and the audit committee of the registrant's board of directors (or persons performing the equivalent functions):
 - (a) All significant deficiencies and material weaknesses in the design or operation of internal control over financial reporting which are reasonably likely to adversely affect the registrant's ability to record, process, summarize and report financial information; and
 - (b) Any fraud, whether or not material, that involves management or other employees who have a significant role in the registrant's internal control over financial reporting.

/s/ Suzanne Shank	Date: March 31, 2014
Suzanne Shank	
Acting Chief Executive Officer	

CERTIFICATION PURSUANT TO EXCHANGE ACT RULE 13a-14(a) AND 15d-14(a), AS ADOPTED PURSUANT TO SECTION 302 OF THE SARBANES-OXLEY ACT OF 2002

I, Joseph M. Ramos, Jr., certify that:

(principal financial and accounting officer)

- 1. I have reviewed this annual report on Form 10-K of Siebert Financial Corp.;
- 2. Based on my knowledge, this report does not contain any untrue statement of a material fact or omit to state a material fact necessary to make the statements made, in light of the circumstances under which such statements were made, not misleading with respect to the period covered by this report;
- 3. Based on my knowledge, the financial statements, and other financial information included in this report, fairly present in all material respects the financial condition, results of operations and cash flows of the registrant as of, and for, the periods presented in this report;
- 4. The registrant's other certifying officer and I are responsible for establishing and maintaining disclosure controls and procedures (as defined in Exchange Act Rules 13a-15(e) and 15d-15(e)) and internal control over financial reporting (as defined in Exchange Act Rules 13a-15(f) and 15d-15(f)) for the registrant and have:
 - (a) Designed such disclosure controls and procedures, or caused such disclosure controls and procedures to be designed under our supervision, to ensure that material information relating to the registrant, including its consolidated subsidiaries, is made known to us by others within those entities, particularly during the period in which this report is being prepared;
 - (b) Designed such internal control over financial reporting, or caused such internal control over financial reporting to be designed under our supervision, to provide reasonable assurance regarding the reliability of financial reporting and the preparation of financial statements for external purposes in accordance with generally accepted accounting principles;
 - (c) Evaluated the effectiveness of the registrant's disclosure controls and procedures and presented in this report our conclusions about the effectiveness of the disclosure controls and procedures, as of the end of the period covered by this report based on such evaluation; and
 - (d) Disclosed in this report any change in the registrant's internal control over financial reporting that occurred during the registrant's most recent fiscal quarter (the registrant's fourth fiscal quarter in the case of an annual report) that has materially affected, or is reasonably likely to materially affect, the registrant's internal control over financial reporting; and
- 5. The registrant's other certifying officer and I have disclosed, based on our most recent evaluation of internal control over financial reporting, to the registrant's auditors and the audit committee of the registrant's board of directors (or persons performing the equivalent functions):
 - (a) All significant deficiencies and material weaknesses in the design or operation of internal control over financial reporting which are reasonably likely to adversely affect the registrant's ability to record, process, summarize and report financial information; and
 - (b) Any fraud, whether or not material, that involves management or other employees who have a significant role in the registrant's internal control over financial reporting.

/s/ Joseph M. Ramos, Jr.

Joseph M. Ramos, Jr.

Executive Vice President, Chief Operating Officer, Chief Financial Officer and Secretary

Date: March 31, 2014

CERTIFICATION PURSUANT TO 18 U.S.C. SECTION 1350, AS ADOPTED PURSUANT TO SECTION 906 OF THE SARBANES-OXLEY ACT OF 2002

In connection with the Annual Report of Siebert Financial Corp. (the "Company") on Form 10-K for the year ended December 31, 2013, as filed with the Securities and Exchange Commission (the "Report"), I, Suzanne Shank, in my capacity as Chief Executive Officer hereby certify, pursuant to 18 U.S.C. ss. 1350, as adopted pursuant to Section 906 of the Sarbanes-Oxley Act of 2002, that to my knowledge:

- (1) the Report filed by the Company with the Securities and Exchange Commission fully complies with the requirements of Section 13(a) of the Securities and Exchange Act of 1934; and
- (2) the information contained in the Report fairly presents, in all material respects, the financial condition and results of operations of the Company for the period covered by the report.

/s/ Suzanne Shank	Date: March 31, 2014
Suzanne Shank	
Acting Chief Executive Officer	

A signed original of this written statement required by Section 906, or other documents authenticating, acknowledging, or otherwise adopting the signature that appears in typed form within the electronic version of this written statement required by section 906, has been provided to Siebert Financial Corp. and will be retained by Siebert Financial Corp. and furnished to the Securities and Exchange Commission or its staff upon request.

CERTIFICATION PURSUANT TO 18 U.S.C. SECTION 1350, AS ADOPTED PURSUANT TO SECTION 906 OF THE SARBANES-OXLEY ACT OF 2002

In connection with the Annual Report of Siebert Financial Corp. (the "Company") on Form 10-K for the year ended December 31, 2013, as filed with the Securities and Exchange Commission (the "Report"), I, Joseph M. Ramos, Jr., in my capacity as Chief Financial Officer, Chief Operating Officer, and Secretary of the Company, hereby certify, pursuant to 18 U.S.C. ss. 1350, as adopted pursuant to Section 906 of the Sarbanes-Oxley Act of 2002, that to my knowledge:

- (1) the Report filed by the Company with the Securities and Exchange Commission fully complies with the requirements of Section 13(a) of the Securities and Exchange Act of 1934; and
- (2) the information contained in the Report fairly presents, in all material respects, the financial condition and results of operations of the Company for the period covered by the report.

/s/ Joseph M. Ramos, Jr.	Date: March 31, 2014
Joseph M. Ramos, Jr.	
Executive Vice President, Chief Operating Officer, Chief Financial Officer and	
Secretary	
(principal financial and accounting officer)	

A signed original of this written statement required by Section 906, or other documents authenticating, acknowledging, or otherwise adopting the signature that appears in typed form within the electronic version of this written statement required by section 906, has been provided to Siebert Financial Corp. and will be retained by Siebert Financial Corp. and furnished to the Securities and Exchange Commission or its staff upon request.

OFFICERS DIRECTORS

Suzanne Shank Acting Chief Executive Officer

Joseph M. Ramos, Jr., EVP Chief Operating Officer Chief Financial Officer Secretary

Jane H. Macon, Esq. Chairwoman, Siebert Financial Corp. Partner, Bracewell & Giuliani, LLP



Robert P. MazzarellaVice-Chairman, Siebert Financial Corp.
Former President, Fidelity Investments
Brokerage Services LLC



Patricia L. Francy
Retired Treasurer & Controller
Columbia University



Nancy Peterson Hearn
Chairman
Peterson Tool Company, Inc.



Transfer AgentAmerican Stock Transfer & Trust Company

Independent AuditorEisnerAmper LLP

New York Headquarters

885 Third Avenue, 31st Floor, New York, NY 10022 Telephone: 877.327.8379 Fax: 212.486.2784

Offices In:

Beverly Hills 9701 Wilshire Boulevard, Beverly Hills, CA 90212 Telephone: 800.995.7880 Fax: 310.788.7888

Boca Raton
4400 North Federal Highway, Suite 152, Boca Raton, FL 33431
Telephone: 800.728.3352 Fax: 561.368.9750

Jersey City
111 Town Square Place, Jersey City, NJ 07310
Telephone: 800.872.0711 Fax: 201.239.5741

Siebert Brandford Shank & Co., L.L.C. offices located in:

Anchorage • Atlanta • Chicago • Dallas • Detroit • Fort Lauderdale • Fort Worth Honolulu • Houston • Los Angeles • Miami • New York • Oakland San Antonio • San Diego • Seattle • St. Louis • Washington, D.C.

www.siebertnet.com